# Stakeholders' Feedback Analysis Report and Action Taken Report

(2019-2020)

# (Students, Teachers, Employers and Alumni)



### PERIYAR UNIVERSITY

NAAC A GRADE - STATE UNIVERSITY

SALEM - 636011 TAMIL NADU

# PERIYAR UNIVERSITY, SALEM, TAMILNADU

#### **CRITERIA-I**

#### **EVIDENCE(S) AS PER**

#### **SOP**

METRIC NO.	
1.4.1	Structured feedback received from
	1) Students, 2) Teachers, 3) Employers, 4) Alumni for design and review of Syllabus Semester wise /year wise Options:  A. Any 4 of above B. Any 3 of above C. Any 2 of above D. Any 1 of above E. None of the

- Stakeholder feedback analysis report.
- Action taken report of the Institution on feedback report as minutes by the Governing Council, Syndicate, Board of Management and IQAC

# Report

on

## **Feedback from**

**Stakeholders** 

(Students, Teachers, Employers, and Alumni)

on

Curriculum

### Index

S. No	Content	Page Numbers
1	Feedback Analysis of Students	5
2	Feedback Analysis of Teachers	87
3	Feedback Analysis of Employers	313
4	Feedback Analysis of Alumni	322
5	Action Taken Report	470

#### 1. FEEDBACK FROM STUDENTS

The feedback on curriculum from students is taken every year. The Student feedback covers learning values (in terms of skills, concept, knowledge, analytical abilities), applicability/relevance to real life situation, Course content, extent of coverage, and additional information regarding Curriculum. The feedback is assessed rigorously analysed by IQAC Committee and the (Action taken report) comments of the feedback is shared with respective departments, prior to Board of Studies meeting held for Curriculum updating and other Curriculum related works.

#### A) Number of feedback received in 2019-2020 year

Year	Number of Students
2019 - 2020	1463

#### B) Questions Asked

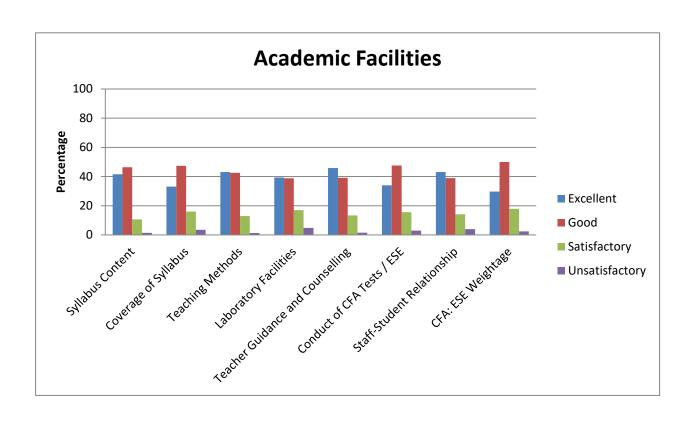
Q. No.	Question Asked	Abbreviation Used
1	Syllabus Content	
2	Coverage of Syllabus	
3	Teaching Methods	
4	Laboratory Facilities	Academic Facilities
5	Teacher Guidance and Counselling	readenne raemties
6	Conduct of CFA Tests / ESE	
7	Staff-Student Relationship	
8	CFA: ESE Weightage	
9	Classrooms	
10	Internet Browsing	
11	Amenity / Services	
12	Hostel	
13	Recreation	
14	Health Care	Campus Facilities
15	General Library	
16	Department Library	
17	Extracurricular	
18	Outreach Activities	
19	Participation in Extension Activities	Extension Activities
20	Programme of your Study	0 1101
21	Facilities Made Available	Overall Observation

22	Administration Support Given	
23	Extra-Curricular Activities Provided	
24	Examination System	

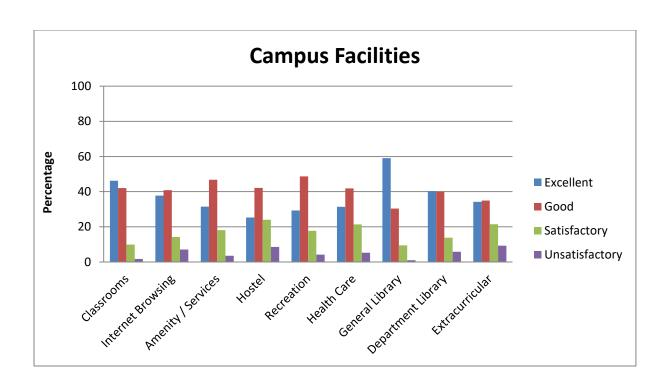
### Analysis of feedback received from students (year wise from 2019-20)

Year	2019-20					
Rating on \Rating	Rating on \Rating		Good	Satisfactory	Unsatisfactory	
Academic Facilities	COUNT	607	679	156	21	
(Syllabus Content) (Q. No. 1)	%	41.49	46.41	10.66	1.44	
Academic Facilities (Coverage of Syllabus)	COUNT	485	692	234	52	
(Q. No. 2)	%	33.15	47.3	15.99	3.55	
Academic Facilities ( <b>Teaching Methods</b> )	COUNT	631	623	189	20	
(Q. No. 3)	%	43.13	42.58	12.92	1.37	
Academic Facilities (Laboratory Facilities)	COUNT	576	568	249	70	
(Q. No. 4)	%	39.37	38.82	17.02	4.78	
Academic Facilities (Teacher Guidance and	COUNT	671	573	196	23	
Counselling) (O. No. 5)	%	45.86	39.17	13.4	1.57	
Academic Facilities (Conduct of CFA Tests /	COUNT	497	696	227	43	
ESE) (Q. No. 6)	%	33.97	47.57	15.52	2.94	
Academic Facilities (Staff-Student Relationship)	COUNT	630	569	207	57	
(Q. No. 7)	%	43.06	38.89	14.15	3.9	
Academic Facilities (CFA: ESE Weightage)	COUNT	434	731	262	36	
(Q. No. 8)	%	29.67	49.97	17.91	2.46	
Campus Facilities (Classrooms)	COUNT	677	615	145	26	
(Q. No. 9)	%	46.27	42.04	9.91	1.78	
Campus Facilities (Internet Browsing)	COUNT	553	598	208	104	
(Q. No. 10)	%	37.80	40.87	14.22	7.11	
Campus Facilities (Amenity / Services)	COUNT	461	684	265	53	
(Q. No. 11)	%	3.62	18.11	46.75	31.51	
Campus Facilities (Hostel)	COUNT	370	616	352	125	
(Q. No. 12)	%	25.29	42.11	24.06	8.54	

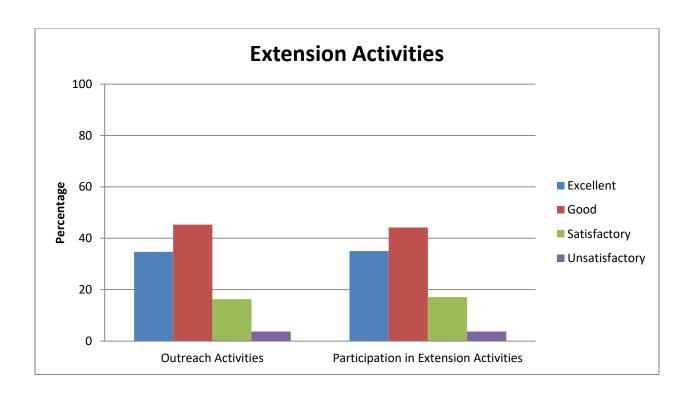
Campus Facilities	COUNT	429	712	260	62
(Recreation)					
(Q. No. 13)	%	29.32	48.67	17.77	4.24
Campus Facilities (Health Care)	COUNT	459	613	313	78
(Q. No. 14)	%	31.37	41.90	21.39	5.33
Campus Facilities (General Library)	COUNT	864	445	139	15
(Q. No. 15)	%	59.06	30.42	9.50	1.03
Campus Facilities (Department Library)	COUNT	590	586	202	85
(Q. No. 16)	%	40.33	40.05	13.81	5.81
Campus Facilities (Extracurricular)	COUNT	501	511	315	136
(Q. No. 17)	%	34.24	34.93	21.53	9.30
Extension Activities (Outreach Activities)	COUNT	508	663	238	54
(Q. No. 18)	%	34.72	45.32	16.27	3.69
Extension Activities (Participation in Extension	COUNT	513	646	250	54
Activities) (Q. No. 19)	%	35.06	44.16	17.09	3.69
Overall Observation (Programme of your Study)	COUNT	631	643	171	18
(Q. No. 20)	%	43.13	43.95	11.69	1.23
Overall Observation (Facilities Made Available)	COUNT	563	651	221	28
(Q. No. 21)	%	38.48	44.50	15.11	1.91
Overall Observation (Administration Support	COUNT	541	661	227	34
Given) (Q. No. 22)	%	36.98	45.18	15.52	2.32
Overall Observation (Extra-Curricular	COUNT	501	570	287	105
Activities Provided) (Q. No. 23)	%	34.24	38.96	19.62	7.18
Overall Observation (Examination System)	COUNT	622	633	181	27
(Q. No. 24)	%	42.52	43.27	12.37	1.85



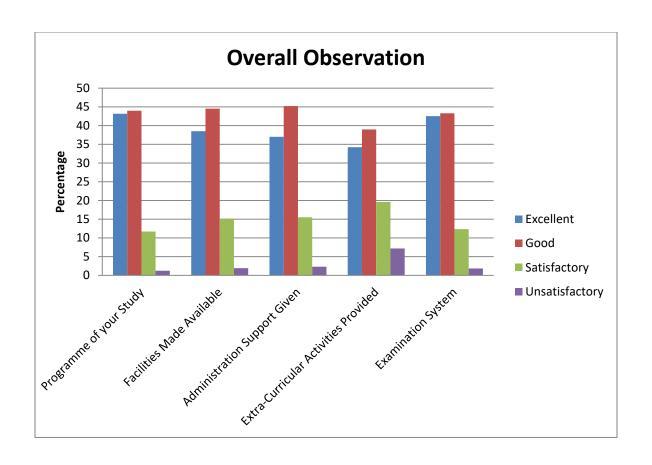
		Academic Facilities (Percentage)									
Rating	Syllabus Content	Coverage of Syllabus	Teaching Methods	Laboratory Facilities	Teacher Guidance and Counselling	Conduct of CFA Tests / ESE	Staff- Student Relationship	CFA: ESE Weightage			
Excellent	41.49	33.15	43.13	39.37	45.86	33.97	43.06	29.67			
Good	46.41	47.3	42.58	38.82	39.17	47.57	38.89	49.97			
Satisfactory	10.66	15.99	12.92	17.02	13.4	15.52	14.15	17.91			
Unsatisfactory	1.44	3.55	1.37	4.78	1.57	2.94	3.9	2.46			



		Campus facilities (Percentage)									
Rating	Classro oms	Internet Browsing	Amenity / Services	Hostel	Recrea tion	Health Care	General Library	Department Library	Extracurri cular		
Excellent	46.27	37.8	31.51	25.29	29.32	31.37	59.06	40.33	34.24		
Good	42.04	40.87	46.75	42.11	48.67	41.9	30.42	40.05	34.93		
Satisfact ory	9.91	14.22	18.11	24.06	17.77	21.39	9.5	13.81	21.53		
Unsatisfa ctory	1.78	7.11	3.62	8.54	4.24	5.33	1.03	5.81	9.3		



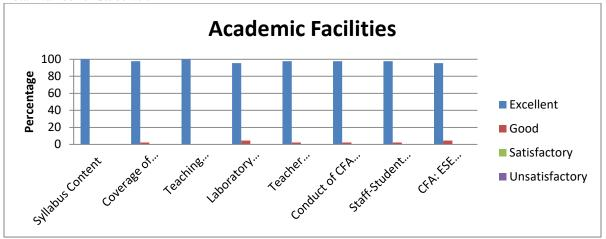
	Extension Activities				
Rating	Outreach Activities	Participation in Extension Activities			
Excellent	34.72	35.06			
Good	45.32	44.16			
Satisfactory	16.27	17.09			
Unsatisfactory	3.69	3.69			



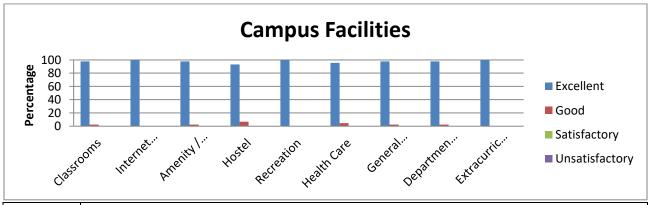
	Overall Observation							
Rating	Program me of your Study	Facilities Made Available	Administr ation Support Given	Extra- Curricular Activities Provided	Examin ation System			
Excellent	43.13	38.48	36.98	34.24	42.52			
Good	43.95	44.5	45.18	38.96	43.27			
Satisfactory	11.69	15.11	15.52	19.62	12.37			
Unsatisfactory	1.23	1.91	2.32	7.18	1.85			

#### 1.4.1 Students Feedback Form (BioChemistry- year wise from (2019-2020))

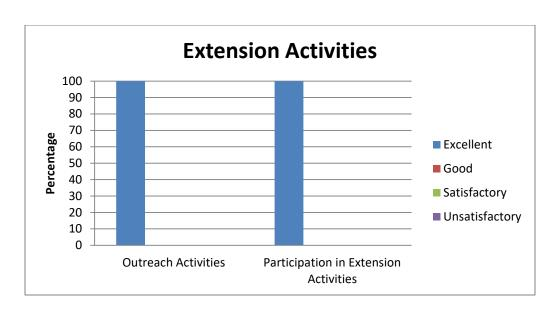
Total Number of Students: 44



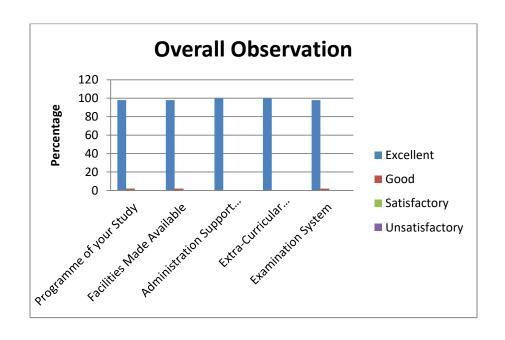
	Syllabus Content	Coverage of Syllabus	Teaching Methods	Laboratory Facilities	Teacher Guidance and Counselling	Conduct of CFA Tests / ESE	Staff- Student Relationship	CFA: ESE Weightage
Excellent	100	97.73	100	95.45	97.73	97.73	97.73	95.45
Good	0	2.27	0	4.55	2.27	2.27	2.27	4.55
Satisfactory	0	0	0	0	0	0	0	0
Unsatisfactory	0	0	0	0	0	0	0	0



			C	ampus	facilities	(Percentag	ge)		
	Classro	Internet	Amenity /	Hos	Recrea	Health	General	Department	Extracurr
	oms	Browsing	Services	tel	tion	Care	Library	Library	icular
				93.					
Excellent	97.73	100	97.73	18	100	95.45	97.73	97.73	100
				6.8					
Good	2.27	0	2.27	2	0	4.55	2.27	2.27	0
Satisfactor									
У	0	0	0	0	0	0	0	0	0
Unsatisfact									
ory	0	0	0	0	0	0	0	0	0



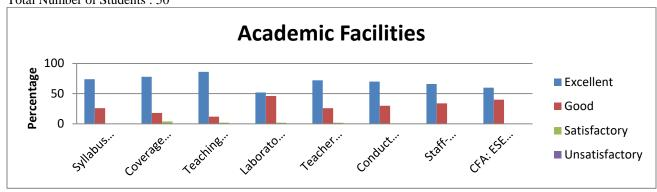
`	Extension Activities						
	Outreach Activities	Participation in Extension Activities					
Excellent	100	100					
Good	0	0					
Satisfactory	0	0					
Unsatisfactory	0	0					



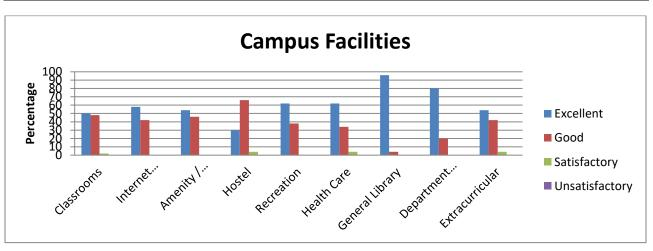
	Overall Observation (Percentage)							
	Programme of your Study	Facilities Made Available	Administration Support Given	Extra- Curricular Activities Provided	Examination System			
Excellent	98	98	100	100	98			
Good	2	2	0	0	2			
Satisfactory	0	0	0	0	0			
Unsatisfactory	0	0	0	0	0			

1.4.1 Students Feedback Form (Biotechonology– year wise from (2019-2020))

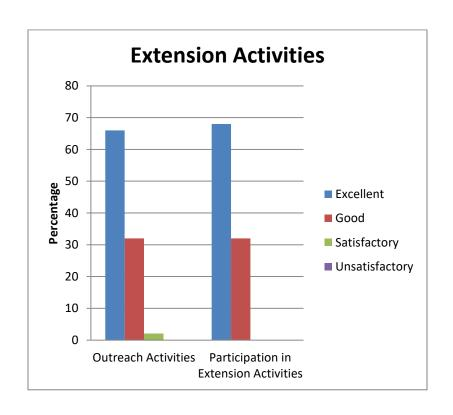
Total Number of Students: 50



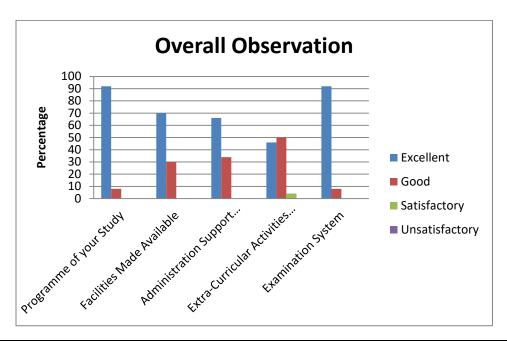
	Academic Facilities (Percentage)								
	Syllabus Content	Coverage of Syllabus	Teaching Methods	Laboratory Facilities	Teacher Guidance and Counselling	Conduct of CFA Tests / ESE	Staff- Student Relationship	CFA: ESE Weightage	
Excellent	74	78	86	52	72	70	66	60	
Good	26	18	12	46	26	30	34	40	
Satisfactory	0	4	2	2	2	0	0	0	
Unsatisfactory	0	0	0	0	0	0	0	0	



		Campus facilities (Percentage)								
		Internet	Amenit y/			Healt	Gener			
	Classroom	Browsin	Service	Hoste	Recreatio	h	al	Departme	Extracurricul	
	S	g	S	I	n	Care	Library	nt Library	ar	
Excellent	50	58	54	30	62	62	96	80	54	
Good	48	42	46	66	38	34	4	20	42	
Satisfactory	2	0	0	4	0	4	0	0	4	
Unsatisfacto										
ry	0	0	0	0	0	0	0	0	0	

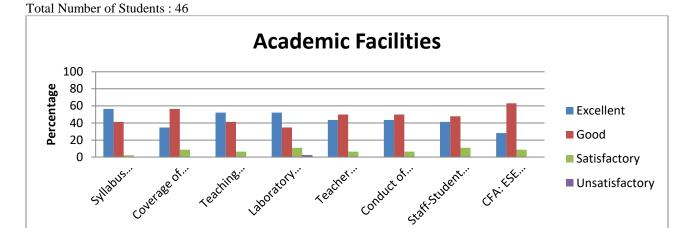


`	Extension Activities						
	Outreach Activities	Participation in Extension Activities					
Excellent	66	68					
Good	32	32					
Satisfactory	2	0					
Unsatisfactory	0	0					

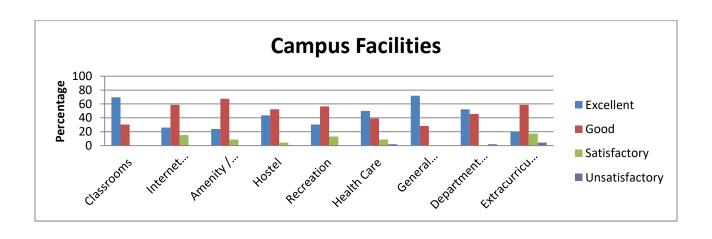


	Overall Observation (Percentage)							
	Programme of your Study	Facilities Made Available	Administration Support Given	Extra- Curricular Activities Provided	Examination System			
Excellent	92	70	66	46	92			
Good	8	30	34	50	8			
Satisfactory	0	0	0	4	0			
Unsatisfactory	0	0 0 0 0						

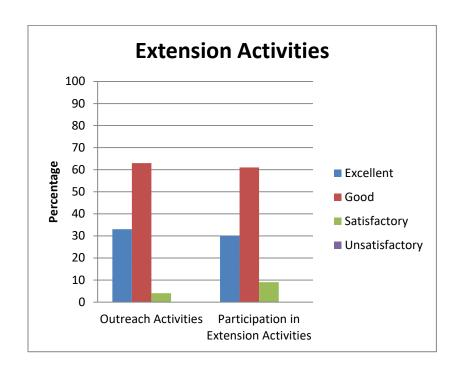
#### 1.4.1 Students Feedback Form (Bontany- year wise from (2019-2020))



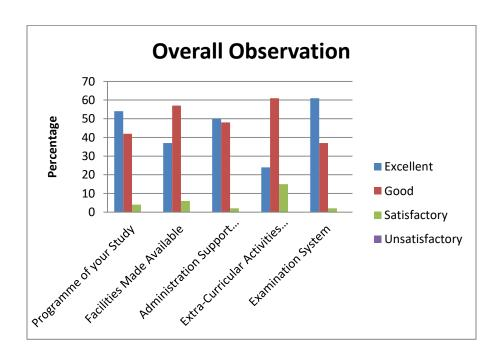
		Academic Facilities (Percentage)								
		Coverage			Teacher Guidance	Conduct of CFA	Staff-			
	Syllabus	of	Teaching	Laboratory	and	Tests /	Student	CFA: ESE		
	Content	Syllabus	Methods	Facilities	Counselling	ESE	Relationship	Weightage		
Excellent	56.52	34.78	52.17	52.17	43.48	43.48	41.3	28.26		
Good	41.3	56.52	41.3	34.78	50	50	47.83	63.04		
Satisfactory	2.17	8.7	6.52	10.87	6.52	6.52	10.87	8.7		
Unsatisfactory	0	0	0	2.17	0	0	0	0		



		Campus facilities (Percentage)								
		Internet	Amenit y/			Healt	Gener			
	Classroom	Browsin	Service	Hoste	Recreatio	h	al	Departme	Extracurricul	
	S	g	S	I	n	Care	Library	nt Library	ar	
Excellent	69.57	26.09	23.91	43.48	30.43	50	71.74	52.17	19.57	
Good	30.43	58.7	67.39	52.17	56.52	39.13	28.26	45.65	58.7	
Satisfactory	0	15.22	8.7	4.35	13.04	8.7	0	0	17.39	
Unsatisfacto										
ry	0	0	0	0	0	2.17	0	2.17	4.35	



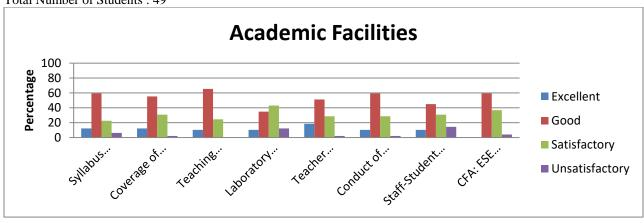
`	Extension Activities						
	Outreach Activities	Participation in Extension Activities					
Excellent	33	30					
Good	63	61					
Satisfactory	4	9					
Unsatisfactory	0	0					



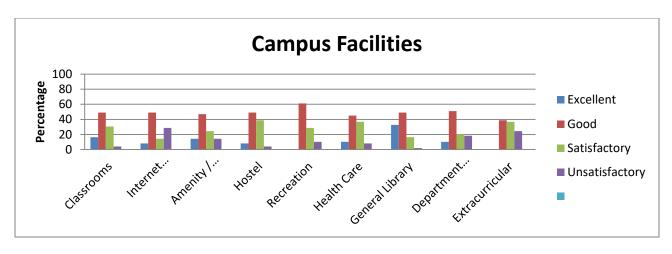
	Overall Observation (Percentage)							
	Programme of your Study	Facilities Made Available	Administration Support Given	Extra- Curricular Activities Provided	Examination System			
Excellent	54	37	50	24	61			
Good	42	57	48	61	37			
Satisfactory	4	6	2	15	2			
Unsatisfactory	0	0	0	0	0			

#### 1.4.1 Students Feedback Form (Chemistry- year wise from (2019-2020))

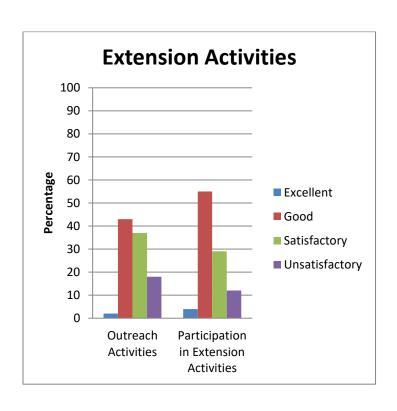
Total Number of Students: 49



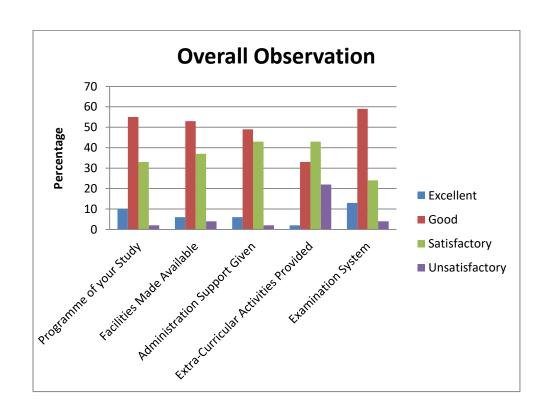
		Academic Facilities (Percentage)									
		Coverage			Teacher Guidance	Conduct of CFA	Staff-				
	Syllabus	of	Teaching	Laboratory	and	Tests /	Student	CFA: ESE			
	Content	Syllabus	Methods	Facilities	Counselling	ESE	Relationship	Weightage			
Excellent	12.24	12.24	10.2	10.2	18.37	10.2	10.2	0			
Good	59.18	55.1	65.31	34.69	51.02	59.18	44.9	59.18			
Satisfactory	22.45	30.61	24.49	42.86	28.57	28.57	30.61	36.73			
Unsatisfactory	6.12	2.04	0	12.24	2.04	2.04	14.29	4.08			



		Campus facilities (Percentage)									
		Internet	Amenit y/			Healt	Gener				
	Classroom	Browsin	Service	Hoste	Recreatio	h	al	Departme	Extracurricul		
	S	g	S	I	n	Care	Library	nt Library	ar		
Excellent	16.33	8.16	14.29	8.16	0	10.2	32.65	10.2	0		
Good	48.98	48.98	46.94	48.98	61.22	44.9	48.98	51.02	38.78		
Satisfactory	30.61	14.29	24.49	38.78	28.57	36.73	16.33	20.41	36.73		
Unsatisfacto											
ry	4.08	28.57	14.29	4.08	10.2	8.16	2.04	18.37	24.49		

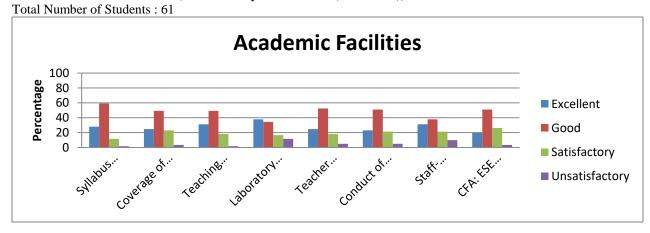


`	Extension Activities						
	Outreach Activities	Participation in Extension Activities					
Excellent	2	4					
Good	43	55					
Satisfactory	37	29					
Unsatisfactory	18	12					

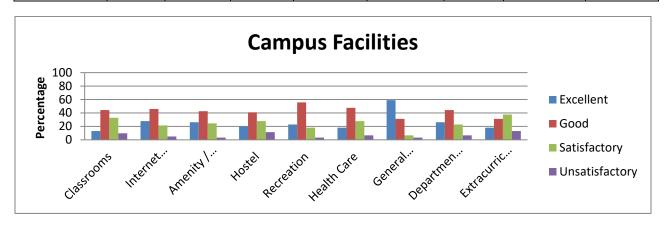


	Overall Observation (Percentage)							
	Programme of your Study	Facilities Made Available	Administration Support Given	Extra- Curricular Activities Provided	Examination System			
Excellent	10	6	6	2	13			
Good	55	53	49	33	59			
Satisfactory	33	37	43	43	24			
Unsatisfactory	2	4	2	22	4			

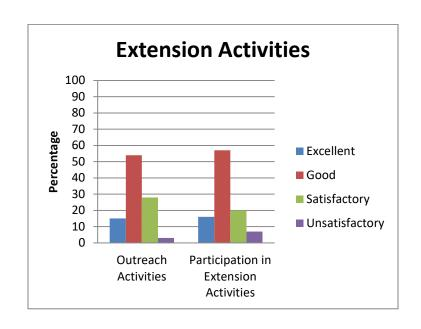
1.4.1 Students Feedback Form (Commerce– year wise from (2019-2020))



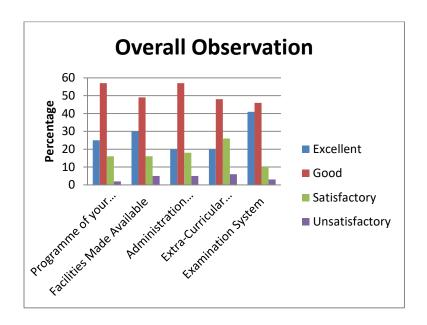
	Academic Facilities (Percentage)								
		Coverage			Teacher Guidance	Conduct of CFA	Staff-		
	Syllabus	of	Teaching	Laboratory	and	Tests /	Student	CFA: ESE	
	Content	Syllabus	Methods	Facilities	Counselling	ESE	Relationship	Weightage	
Excellent	27.87	24.59	31.15	37.7	24.59	22.95	31.15	19.67	
Good	59.02	49.18	49.18	34.43	52.46	50.82	37.7	50.82	
Satisfactory	11.48	22.95	18.03	16.39	18.03	21.31	21.31	26.23	
Unsatisfactory	1.64	3.28	1.64	11.48	4.92	4.92	9.84	3.28	



		Campus facilities (Percentage)									
			Amenit								
		Internet	y /			Healt	Gener				
	Classroom	Browsin	Service	Hoste	Recreatio	h	al	Departme	Extracurricul		
	S	g	S	I	n	Care	Library	nt Library	ar		
Excellent	13.11	27.87	26.23	19.67	22.95	18.03	59.02	26.23	18.03		
Good	44.26	45.9	42.62	40.98	55.74	47.54	31.15	44.26	31.15		
Satisfactory	32.79	21.31	24.59	27.87	18.03	27.87	6.56	22.95	37.7		
Unsatisfacto											
ry	9.84	4.92	3.28	11.48	3.28	6.56	3.28	6.56	13.11		

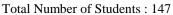


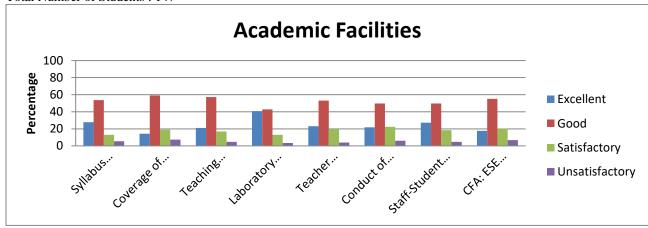
`	Extension Activities					
	Outreach Activities	Participation in Extension Activities				
Excellent	15	16				
Good	54	57				
Satisfactory	28	20				
Unsatisfactory	3	7				



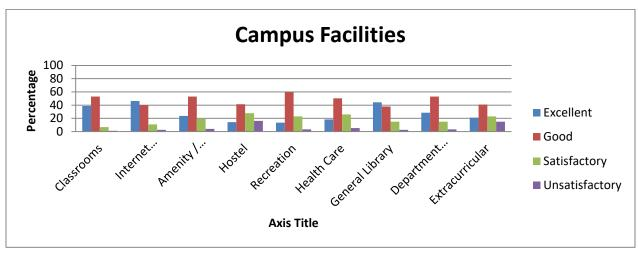
	Overall Observation (Percentage)								
	Programme of your Study	Facilities Made Available	Administration Support Given	Extra- Curricular Examination Activities System Provided					
Excellent	25	30	20	20	41				
Good	57	49	57	48	46				
Satisfactory	16	16	18	26	10				
Unsatisfactory	2	5	5	6	3				

4.1 Students Feedback Form (Computer Science – year wise from (2019-2020))

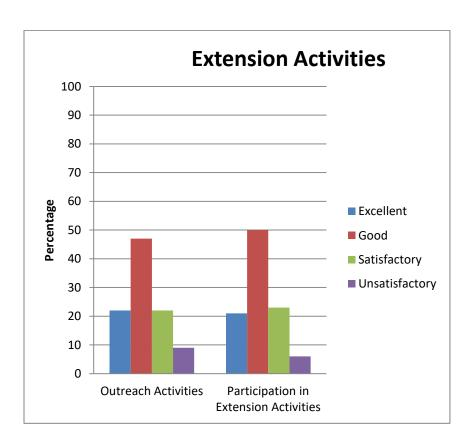




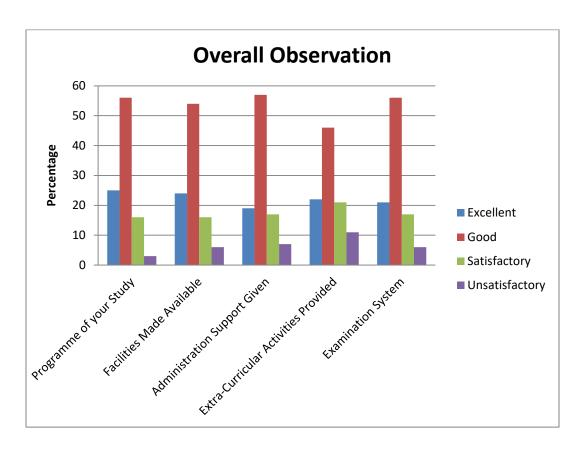
		Academic Facilities (Percentage)									
					Teacher	Conduct					
		Coverage			Guidance	of CFA	Staff-				
	Syllabus	of	Teaching	Laboratory	and	Tests /	Student	CFA: ESE			
	Content	Syllabus	Methods	Facilities	Counselling	ESE	Relationship	Weightage			
Excellent	27.89	14.29	21.09	40.82	23.13	21.77	27.21	17.69			
Good	53.74	59.18	57.14	42.86	53.06	49.66	49.66	55.1			
Satisfactory	12.93	19.05	17.01	12.93	19.73	22.45	18.37	20.41			
Unsatisfactory	5.44	7.48	4.76	3.4	4.08	6.12	4.76	6.8			



	Campus facilities (Percentage)									
		Internet	Amenit y/			Healt	Gener			
	Classroom	Browsin	Service	Hoste	Recreatio	h	al	Departme	Extracurricul	
	S	g	S	I	n	Care	Library	nt Library	ar	
Excellent	38.78	46.26	23.81	14.29	13.61	18.37	44.22	28.57	21.09	
Good	53.06	40.14	53.06	41.5	59.86	50.34	38.1	53.06	40.82	
Satisfactory	6.8	10.88	19.05	27.89	23.13	25.85	14.97	14.97	23.13	
Unsatisfacto										
ry	1.36	2.72	4.08	16.33	3.4	5.44	2.72	3.4	14.97	

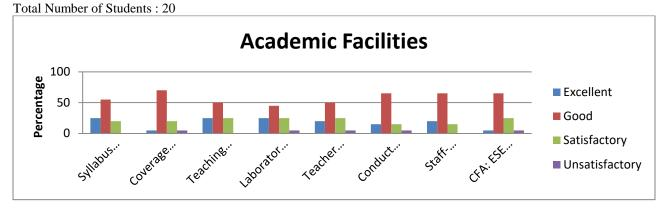


`	Extension Activities						
	Outreach Activities	Participation in Extension Activities					
Excellent	22	21					
Good	47	50					
Satisfactory	22	23					
Unsatisfactory	9	6					

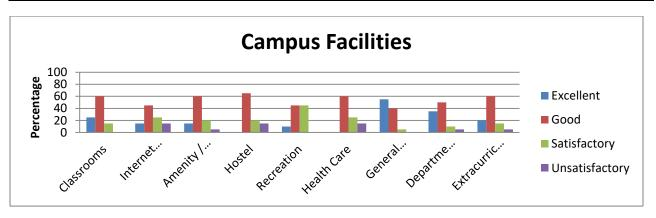


	Overall Observation (Percentage)								
	Programme of your Study	Facilities Made Available	Administration Support Given	Extra- Curricular Activities Provided	Examination System				
Excellent	25	24	19	22	21				
Good	56	54	57	46	56				
Satisfactory	16	16	17	21	17				
Unsatisfactory	3	6	7	11	6				

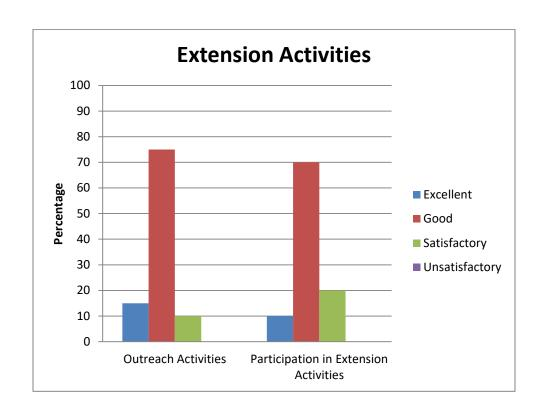
#### $1.4.1\ Students\ Feedback\ Form\ (Economics-year\ wise\ from\ (2019-2020))$



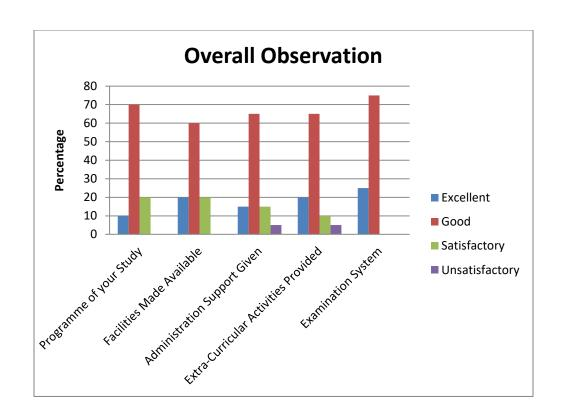
	Academic Facilities (Percentage)									
		Coverage			Teacher Guidance	Conduct of CFA	Staff-			
	Syllabus	of	Teaching	Laboratory	and	Tests /	Student	CFA: ESE		
	Content	Syllabus	Methods	Facilities	Counselling	ESE	Relationship	Weightage		
Excellent	25	5	25	25	20	15	20	5		
Good	55	70	50	45	50	65	65	65		
Satisfactory	20	20	25	25	25	15	15	25		
Unsatisfactory	0	5	0	5	5	5	0	5		



	Campus facilities (Percentage)								
		Internet	Amenit y/			Healt	Gener		
	Classroom	Browsin	Service	Hoste	Recreatio	h	al	Departme	Extracurricul
	S	g	S	I	n	Care	Library	nt Library	ar
Excellent	25	15	15	0	10	0	55	35	20
Good	60	45	60	65	45	60	40	50	60
Satisfactory	15	25	20	20	45	25	5	10	15
Unsatisfacto									
ry	0	15	5	15	0	15	0	5	5

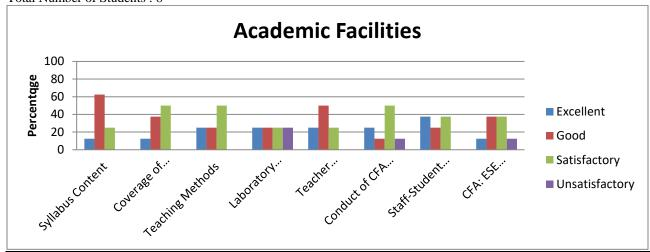


`	Extension Activities						
	Outreach Activities	Participation in Extension Activities					
Excellent	15	10					
Good	75	70					
Satisfactory	10	20					
Unsatisfactory	0	0					

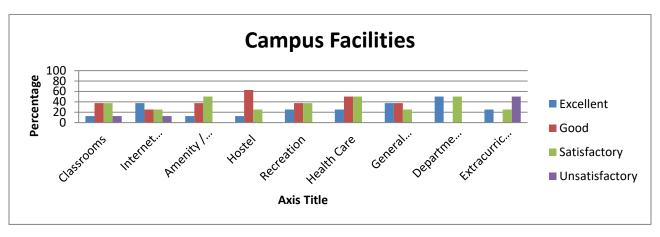


	Overall Observation (Percentage)							
	Programme of your Study	Facilities Made Available	Administration Support Given	Extra- Curricular Activities Provided	Examination System			
Excellent	10	20	15	20	25			
Good	70	60	65	65	75			
Satisfactory	20	20	15	10	0			
Unsatisfactory	0	0	5	5	0			

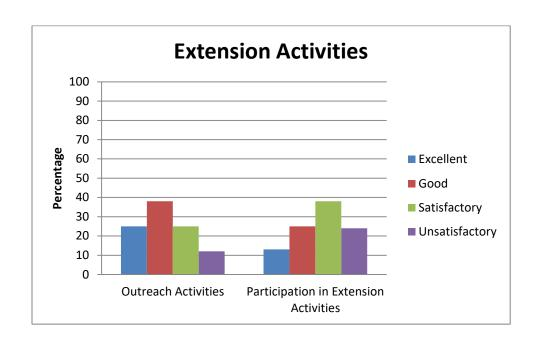
 $1.4.1\ Students\ Feedback\ Form\ (Education-year\ wise\ from\ (2019-2020))$  Total Number of Students :



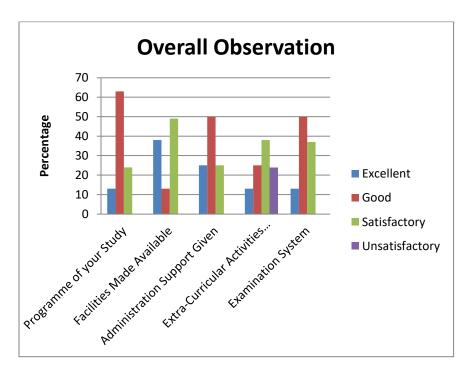
		Academic Facilities (Percentage)									
		Coverage			Teacher ( Guidance (		Staff-				
	Syllabus Content	of Syllabus	Teaching Methods	Laboratory Facilities	and Counselling	Tests / ESE	Student Relationship	CFA: ESE Weightage			
Excellent	12.5	12.5	25	25	25	25	37.5	12.5			
Good	62.5	37.5	25	25	50	12.5	25	37.5			
Satisfactory	25	50	50	25	25	50	37.5	37.5			
Unsatisfactory	0	0	0	25	0	12.5	0	12.5			



		Campus facilities (Percentage)								
		Internet	Amenit y/			Healt	Gener			
	Classroom	Browsin	Service	Hoste	Recreatio	h	al	Departme	Extracurricul	
	S	g	S	I	n	Care	Library	nt Library	ar	
Excellent	12.5	37.5	12.5	12.5	25	25	37.5	50	25	
Good	37.5	25	37.5	62.5	37.5	50	37.5	0	0	
Satisfactory	37.5	25	50	25	37.5	50	25	50	25	
Unsatisfacto										
ry	12.5	12.5	0	0	0	0	0	0	50	

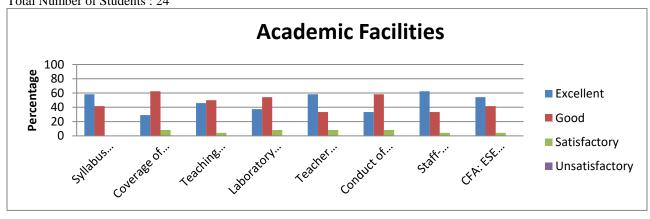


`	Extension Activities						
	Outreach Activities	Participation in Extension Activities					
Excellent	25	13					
Good	38	25					
Satisfactory	25	38					
Unsatisfactory	12	24					

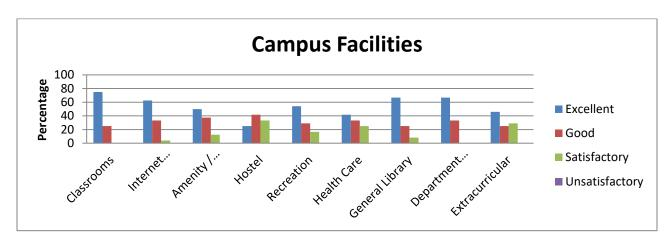


	Overall Observation (Percentage)							
	Programme of your Study	Facilities Made Available	Administration Support Given	Extra- Curricular Activities Provided	Examination System			
Excellent	13	38	25	13	13			
Good	63	13	50	25	50			
Satisfactory	24	49	25	38	37			
Unsatisfactory	0	0	0	24	0			

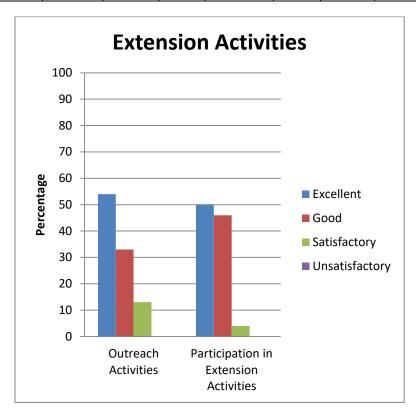
#### $1.4.1\ Students\ Feedback\ Form\ (Energy\ Science-year\ wise\ from\ (2019-2020))$ Total Number of Students : 24



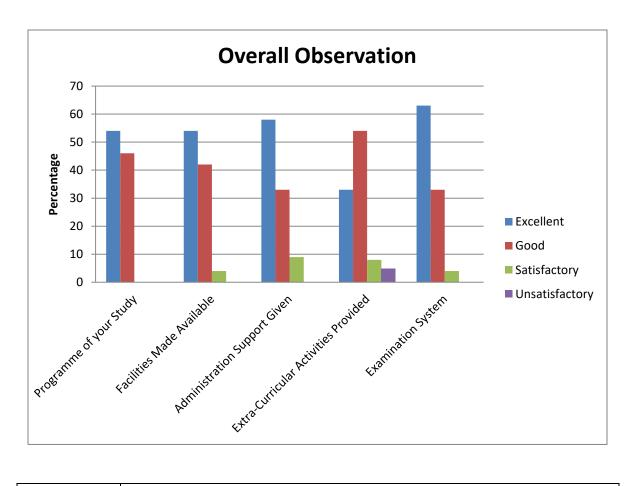
		Academic Facilities (Percentage)									
		Coverage			Teacher Guidance	Conduct of CFA	Staff-				
	Syllabus	of	Teaching	Laboratory	and	Tests /	Student	CFA: ESE			
	Content	Syllabus	Methods	Facilities	Counselling	ESE	Relationship	Weightage			
Excellent	58.33	29.17	45.83	37.5	58.33	33.33	62.5	54.17			
Good	41.67	62.5	50	54.17	33.33	58.33	33.33	41.67			
Satisfactory	0	8.33	4.17	8.33	8.33	8.33	4.17	4.17			
Unsatisfactory	0	0	0	0	0	0	0	0			



	Campus facilities (Percentage)								
			Amenit						
		Internet	y /			Healt	Gener		
	Classroom	Browsin	Service	Hoste	Recreatio	h	al	Departme	Extracurricul
	S	g	S	I	n	Care	Library	nt Library	ar
Excellent	75	62.5	50	25	54.17	41.67	66.67	66.67	45.83
Good	25	33.33	37.5	41.67	29.17	33.33	25	33.33	25
Satisfactory	0	4.17	12.5	33.33	16.67	25	8.33	0	29.17
Unsatisfacto									
ry	0	0	0	0	0	0	0	0	0

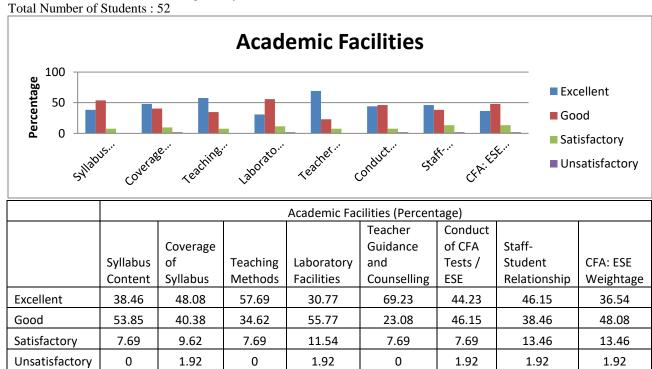


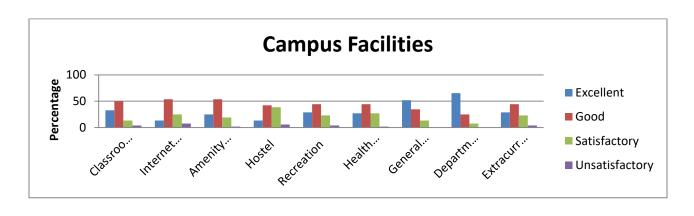
`	Extension Activities						
	Outreach Activities	Participation in Extension Activities					
Excellent	54	50					
Good	33	46					
Satisfactory	13	4					
Unsatisfactory	0	0					



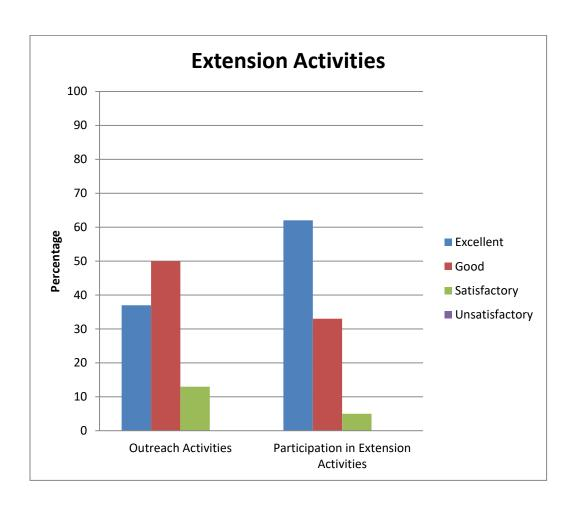
	Overall Observation (Percentage)								
	Programme of your Study	Facilities Made Available	Administration Support Given	Extra- Curricular Activities Provided	Examination System				
Excellent	54	54	58	33	63				
Good	46	42	33	54	33				
Satisfactory	0	4	9	8	4				
Unsatisfactory	0	0	0	5	0				

1.4.1 Students Feedback Form (English – year wise from (2019-2020))

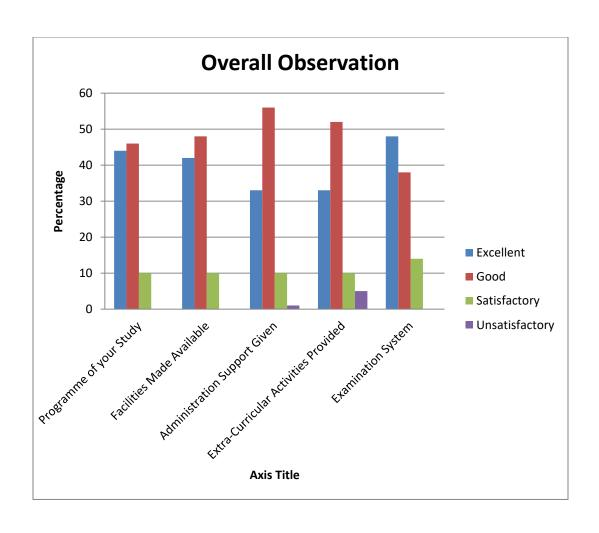




		Campus facilities (Percentage)								
		Internet	Amenit y/			Healt	Gener			
	Classroom	Browsin	Service	Hoste	Recreatio	h	al	Departme	Extracurricul	
	S	g	S	I	n	Care	Library	nt Library	ar	
Excellent	32.69	13.46	25	13.46	28.85	26.92	51.92	65.38	28.85	
Good	50	53.85	53.85	42.31	44.23	44.23	34.62	25	44.23	
Satisfactory	13.46	25	19.23	38.46	23.08	26.92	13.46	7.69	23.08	
Unsatisfacto										
ry	3.85	7.69	1.92	5.77	3.85	1.92	0	0	3.85	

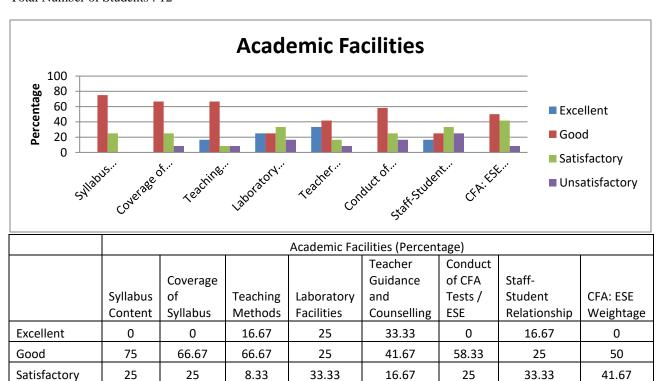


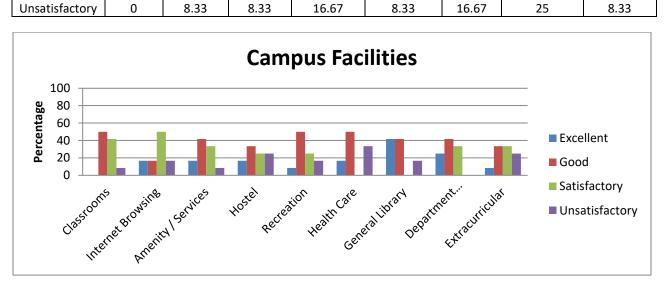
	Extension Activities	
	Outreach Activities	Participation in Extension Activities
Excellent	37	62
Good	50	33
Satisfactory	13	5
Unsatisfactory	0	0



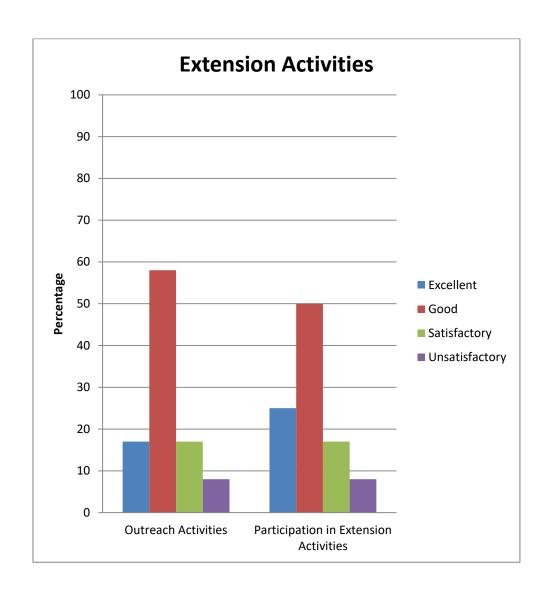
	Overall Observation (Percentage)							
	Programme of your Study  Facilities Made Available  Facilities Administration Curricular Support Given Activities Provided  Facilities Administration Curricular Examination Support Given Provided							
Excellent	44	42	33	33	48			
Good	46	48	56	52	38			
Satisfactory	10	10	10	10	14			
Unsatisfactory	0	0	1	5	0			

# 1.4.1 Students Feedback Form (Environmental Science – year wise from (2019-2020)) Total Number of Students : 12

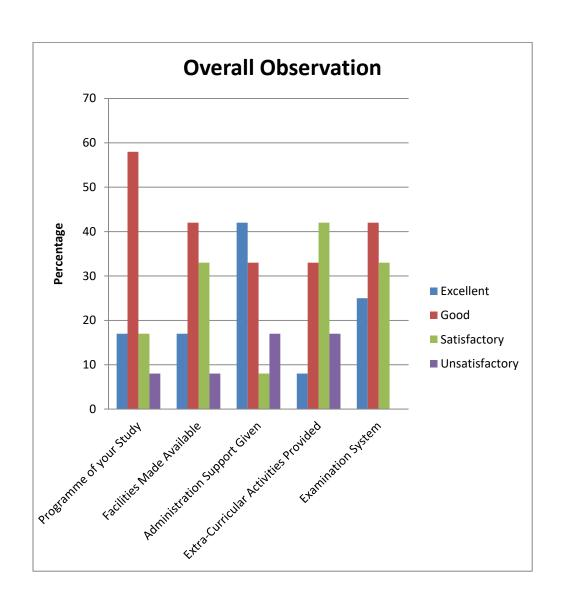




	Campus facilities (Percentage)								
		Internet	Amenit y/			Healt	Gener		
	Classroom	Browsin	Service	Hoste	Recreatio	h	al	Departme	Extracurricul
	S	g	S	I	n	Care	Library	nt Library	ar
Excellent	0	16.67	16.67	16.67	8.33	16.67	41.67	25	8.33
Good	50	16.67	41.67	33.33	50	50	41.67	41.67	33.33
Satisfactory	41.67	50	33.33	25	25	0	0	33.33	33.33
Unsatisfacto									
ry	8.33	16.67	8.33	25	16.67	33.33	16.67	0	25

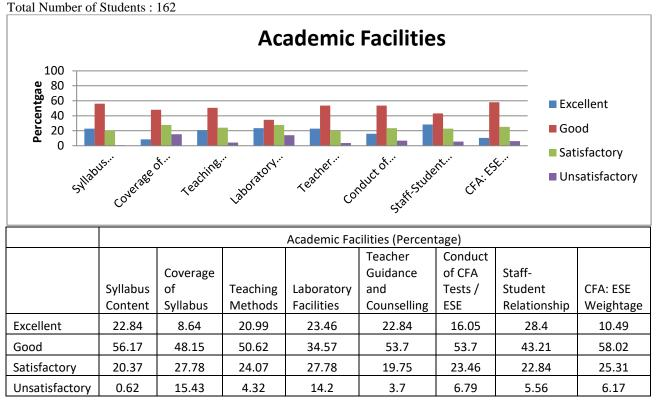


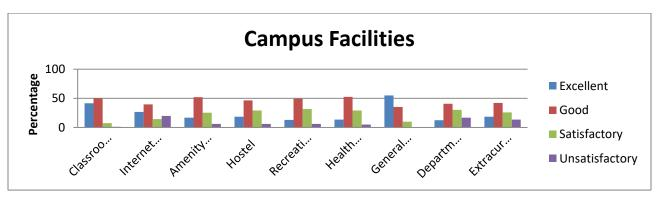
`	Extension Activities						
	Outreach Activities	Participation in Extension Activities					
Excellent	17	25					
Good	58	50					
Satisfactory	17	17					
Unsatisfactory	8	8					



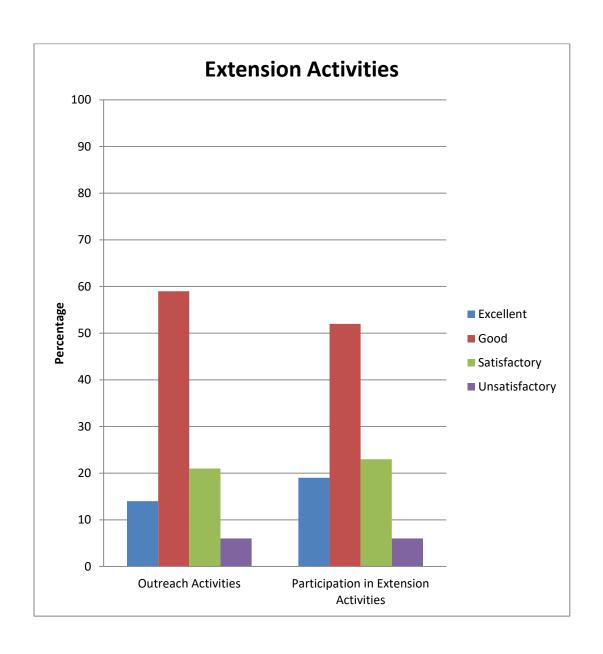
	Overall Observation (Percentage)							
	Programme of your Study	Facilities Made Available	Administration Support Given	Extra- Curricular Activities Provided	Examination System			
Excellent	17	17	42	8	25			
Good	58	42	33	33	42			
Satisfactory	17	33	8	42	33			
Unsatisfactory	8	8	17	17	0			

## 1.4.1 Students Feedback Form (Food Science and Nutrition – year wise from (2019-2020))

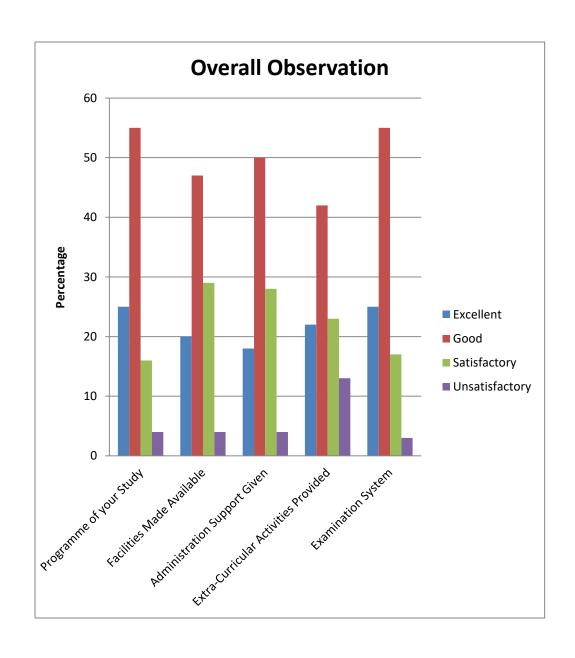




	Campus facilities (Percentage)								
		Internet	Amenit y/			Healt	Gener		
	Classroo	Browsin	Service	Host	Recreatio	h	al	Departme	Extracurricul
	ms	g	S	el	n	Care	Library	nt Library	ar
Excellent	41.36	26.54	16.67	18.52	12.96	13.58	54.94	12.35	18.52
Good	50	39.51	51.85	46.3	49.38	52.47	35.19	40.74	41.98
Satisfactory	7.41	14.2	25.31	29.01	31.48	29.01	9.88	30.25	25.93
Unsatisfacto									
ry	1.23	19.75	6.17	6.17	6.17	4.94	0	16.67	13.58

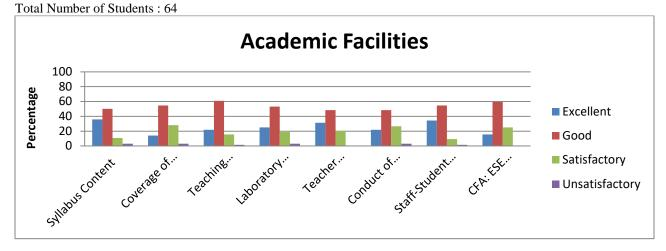


,	Extension Activities						
	Outreach Activities	Participation in Extension Activities					
Excellent	14	19					
Good	59	52					
Satisfactory	21	23					
Unsatisfactory	6	6					

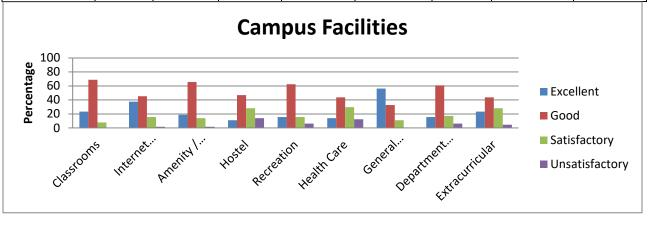


	Overall Observation (Percentage)							
	Programme of your Study	Facilities Made Available	Administration Support Given	Extra- Curricular Activities Provided	Examination System			
Excellent	25	20	18	22	25			
Good	55	47	50	42	55			
Satisfactory	16	29	28	23	17			
Unsatisfactory	4	4	4	13	3			

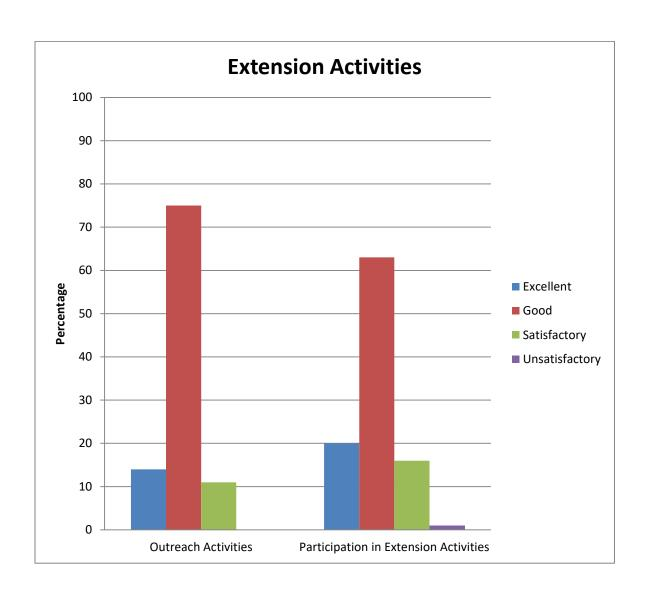
### $1.4.1\ Students\ Feedback\ Form\ (Geology-year\ wise\ from\ (2019-2020))$



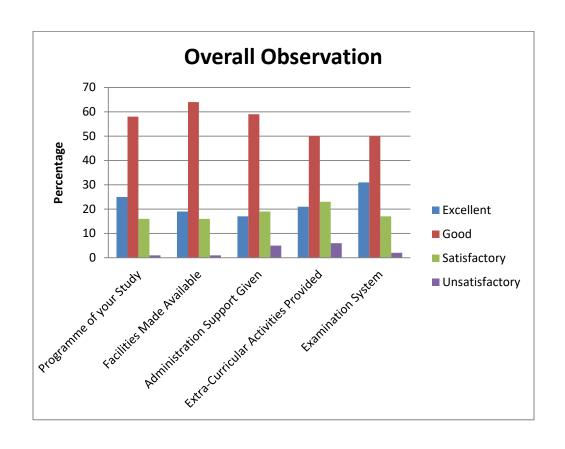
	Academic Facilities (Percentage)								
					Teacher	Conduct			
		Coverage			Guidance	of CFA	Staff-		
	Syllabus	of	Teaching	Laboratory	and	Tests /	Student	CFA: ESE	
	Content	Syllabus	Methods	Facilities	Counselling	ESE	Relationship	Weightage	
Excellent	35.94	14.06	21.88	25	31.25	21.88	34.38	15.63	
Good	50	54.69	60.94	53.13	48.44	48.44	54.69	59.38	
Satisfactory	10.94	28.13	15.63	18.75	20.31	26.56	9.38	25	
Unsatisfactory	3.13	3.13	1.56	3.13	0	3.13	1.56	0	



	Campus facilities (Percentage)								
		Internet	Amenit y/			Healt	Gener		
	Classroo	Browsin	Service	Host	Recreatio	h	al	Departme	Extracurricul
	ms	g	S	el	n	Care	Library	nt Library	ar
Excellent	23.44	37.5	18.75	10.94	15.63	14.06	56.25	15.63	23.44
Good	68.75	45.31	65.63	46.88	62.5	43.75	32.81	60.94	43.75
Satisfactory	7.81	15.63	14.06	28.13	15.63	29.69	10.94	17.19	28.13
Unsatisfacto									
ry	0	1.56	1.56	14.06	6.25	12.5	0	6.25	4.69

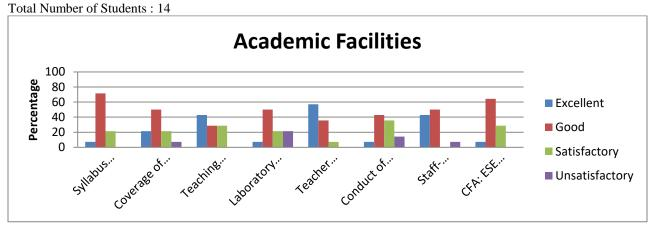


,	Extension Activities						
	Outreach Activities	Participation in Extension Activities					
Excellent	14	20					
Good	75	63					
Satisfactory	11	16					
Unsatisfactory	0	1					

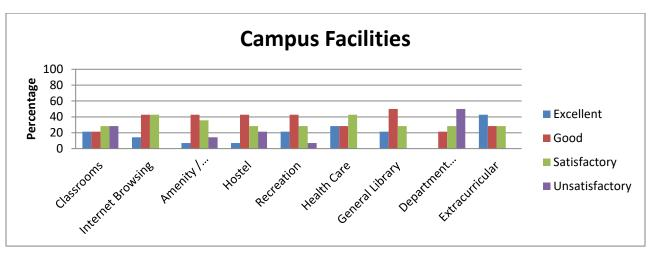


	Overall Observation (Percentage)							
	Programme of your Study	o I Made I I I						
Excellent	25	19	17	21	31			
Good	58	64	59	50	50			
Satisfactory	16	16	19	23	17			
Unsatisfactory	1	1	5	6	2			

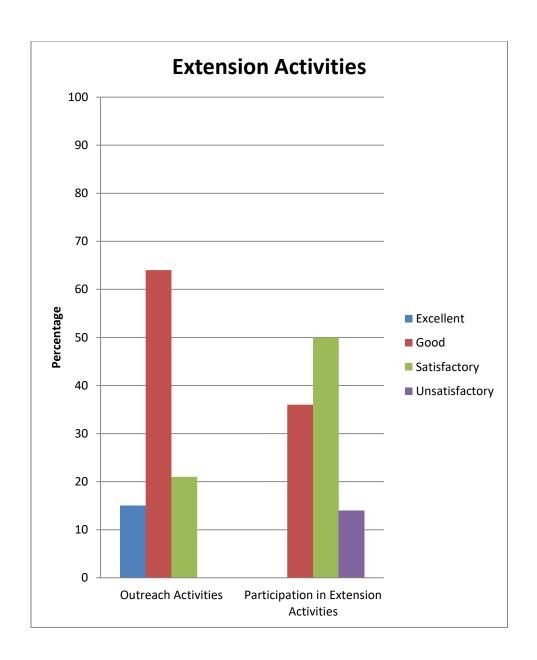
### $1.4.1\ Students\ Feedback\ Form\ (History-year\ wise\ from\ (2019-2020))$



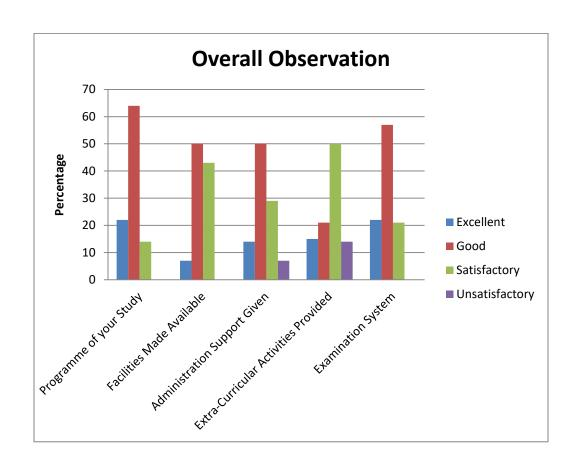
		Academic Facilities (Percentage)								
		Coverage			Teacher Guidance	Conduct of CFA	Staff-			
	Syllabus	of	Teaching	Laboratory	and	Tests /	Student	CFA: ESE		
	Content	Syllabus	Methods	Facilities	Counselling	ESE	Relationship	Weightage		
Excellent	7.14	21.43	42.86	7.14	57.14	7.14	42.86	7.14		
Good	71.43	50	28.57	50	35.71	42.86	50	64.29		
Satisfactory	21.43	21.43	28.57	21.43	7.14	35.71	0	28.57		
Unsatisfactory	0	7.14	0	21.43	0	14.29	7.14	0		



		Campus facilities (Percentage)									
		Internet	Amenit y/			Healt	Gener				
	Classroom	Browsin	Service	Hoste	Recreatio	h	al	Departme	Extracurricul		
	S	g	S	I	n	Care	Library	nt Library	ar		
Excellent	21.43	14.29	7.14	7.14	21.43	28.57	21.43	0	42.86		
Good	21.43	42.86	42.86	42.86	42.86	28.57	50	21.43	28.57		
Satisfactory	28.57	42.86	35.71	28.57	28.57	42.86	28.57	28.57	28.57		
Unsatisfacto											
ry	28.57	0	14.29	21.43	7.14	0	0	50	0		

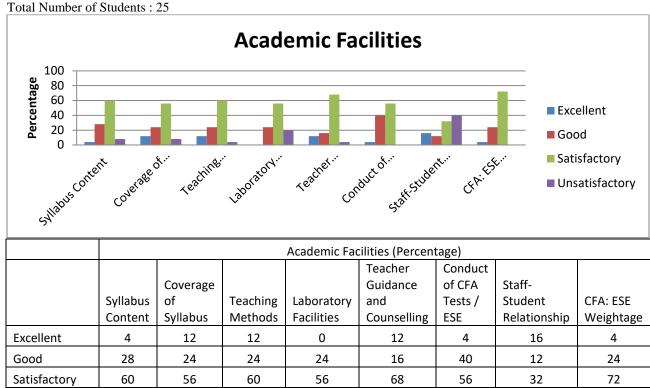


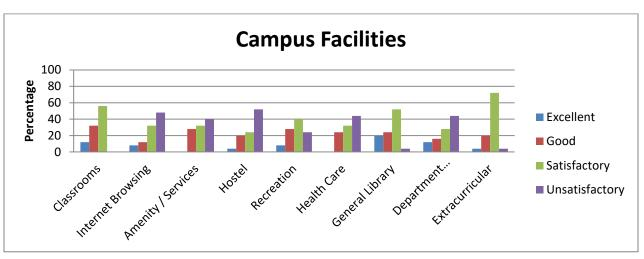
`	Extension Activities						
	Outreach Activities	Participation in Extension Activities					
Excellent	15	0					
Good	64	36					
Satisfactory	21	50					
Unsatisfactory	0	14					



	Overall Observation (Percentage)									
	Programme of your Study	Facilities Made Available	Administration Support Given	Extra- Curricular Activities Provided	Examination System					
Excellent	22	7	14	15	22					
Good	64	50	50	21	57					
Satisfactory	14	43	29	50	21					
Unsatisfactory	0	0	7	14	0					

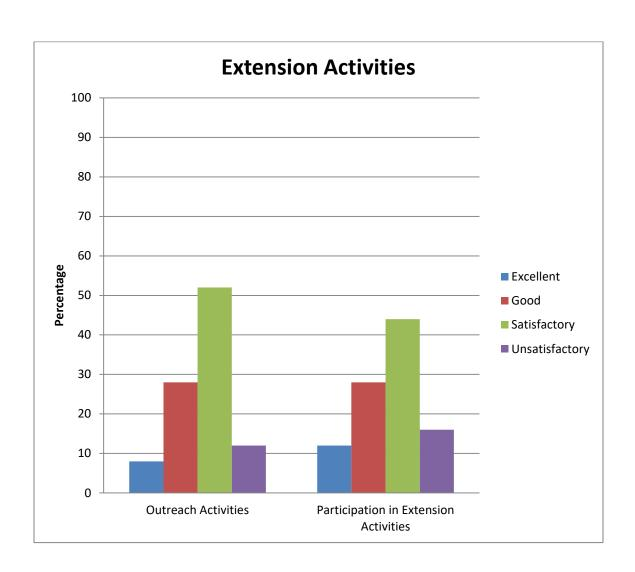
# 1.4.1 Students Feedback Form (Journalism and Mass Communication – year wise from (2019-2020))



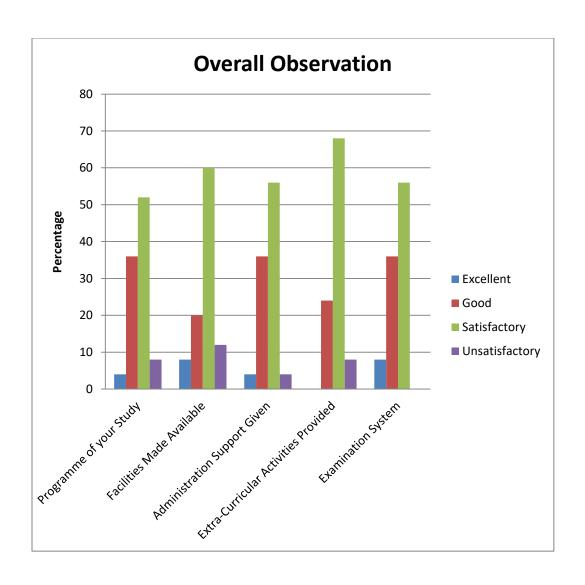


Unsatisfactory

	Campus facilities (Percentage)									
		Internet	Amenit y/			Healt	Gener			
	Classroom	Browsin	Service	Hoste	Recreatio	h	al	Departme	Extracurricul	
	S	g	S	I	n	Care	Library	nt Library	ar	
Excellent	12	8	0	4	8	0	20	12	4	
Good	32	12	28	20	28	24	24	16	20	
Satisfactory	56	32	32	24	40	32	52	28	72	
Unsatisfacto										
ry	0	48	40	52	24	44	4	44	4	

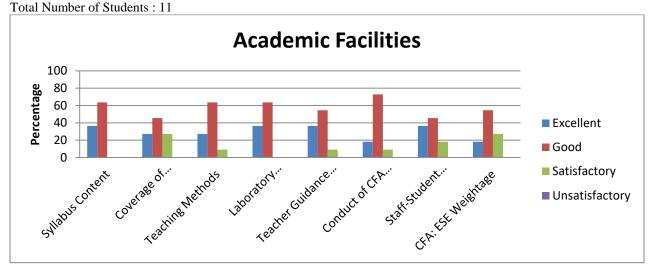


`	Extension Activities							
	Outreach Activities	Participation in Extension Activities						
Excellent	8	12						
Good	28	28						
Satisfactory	52	44						
Unsatisfactory	12	16						

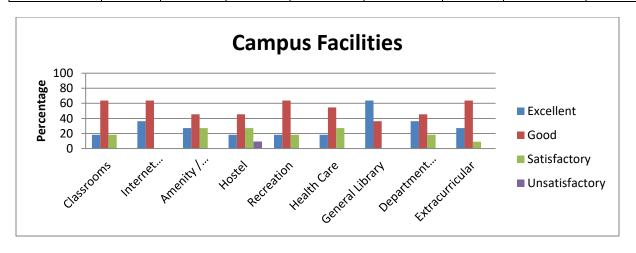


	Overall Observation (Percentage)									
	Programme of your Study	Facilities Made Available	Administration Support Given	Extra- Curricular Activities Provided	Examination System					
Excellent	4	8	4	0	8					
Good	36	20	36	24	36					
Satisfactory	52	60	56	68	56					
Unsatisfactory	8	12	4	8	0					

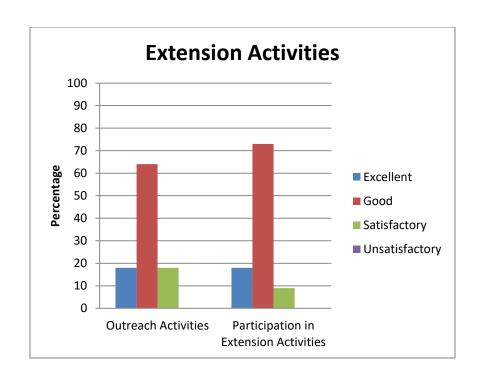
1.4.1 Students Feedback Form (Library and Information Science – year wise from (2019-2020))



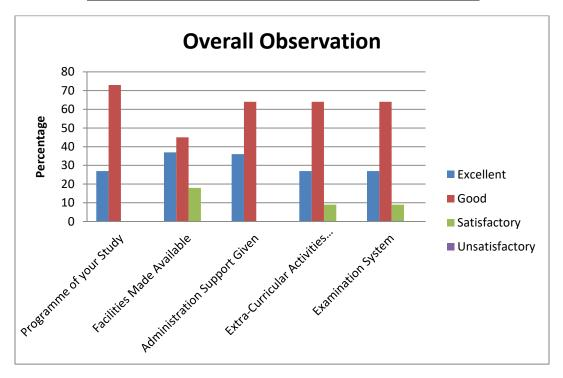
		Academic Facilities (Percentage)										
					Teacher Guidance	Conduct of CFA	Staff-					
	Syllabus	of	Teaching	Laboratory	and	Tests /	Student	CFA: ESE				
	Content	Syllabus	Methods	Facilities	Counselling	ESE	Relationship	Weightage				
Excellent	36.36	27.27	27.27	36.36	36.36	18.18	36.36	18.18				
Good	63.64	45.45	63.64	63.64	54.55	72.73	45.45	54.55				
Satisfactory	0	27.27	9.09	0	9.09	9.09	18.18	27.27				
Unsatisfactory	0	0	0	0	0	0	0	0				



		Campus facilities (Percentage)									
		Internet	Amenit y/			Healt	Gener				
	Classro	Browsin	Service	Hoste	Recreatio	h	al	Departme	Extracurricul		
	oms	g	S	I	n	Care	Library	nt Library	ar		
Excellent	18.18	36.36	27.27	18.18	18.18	18.18	63.64	36.36	27.27		
Good	63.64	63.64	45.45	45.45	63.64	54.55	36.36	45.45	63.64		
Satisfactory	18.18	0	27.27	27.27	18.18	27.27	0	18.18	9.09		
Unsatisfactory	0	0	0	9.09	0	0	0	0	0		

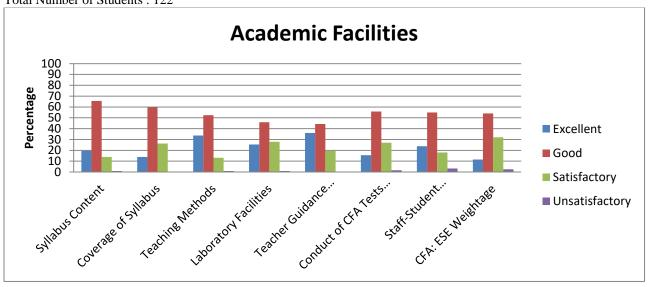


`	Extension Activities							
	Outreach Activities	Participation in Extension Activities						
Excellent	18	18						
Good	64	73						
Satisfactory	18	9						
Unsatisfactory	0	0						

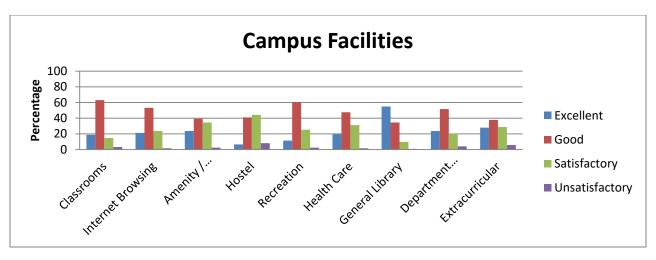


	Overall Observation (Percentage)									
	Programme of your Study	Facilities Made Available	Administration Support Given	Extra- Curricular Activities Provided	Examination System					
Excellent	27	37	36	27	27					
Good	73	45	64	64	64					
Satisfactory	0	18	0	9	9					
Unsatisfactory	0	0	0	0	0					

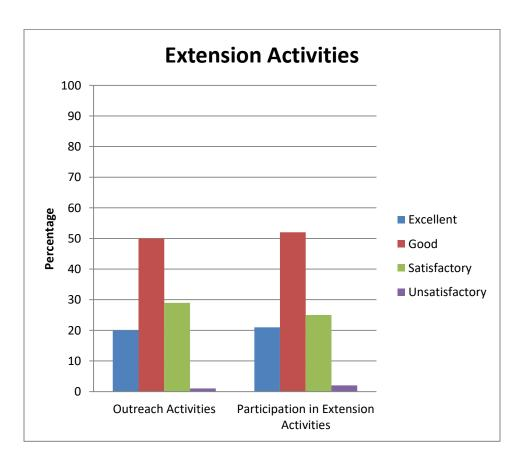
1.4.1 Students Feedback Form (Management Studies  $\,-$  year wise from (2019-2020)) Total Number of Students : 122



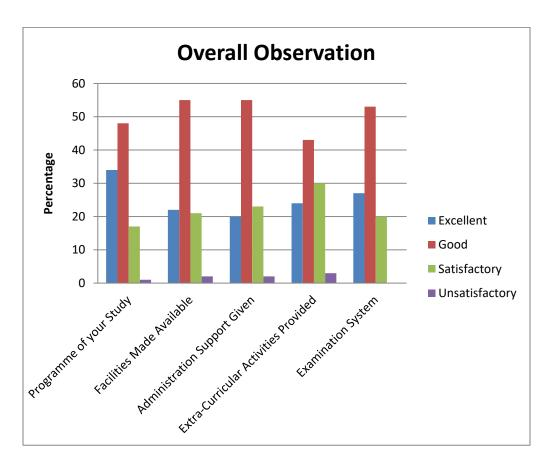
	I											
		Academic Facilities (Percentage)										
	Coverage				Teacher Guidance	Conduct of CFA	Staff-					
	Syllabus	of	Teaching	Laboratory	and	Tests /	Student	CFA: ESE				
	Content	Syllabus	Methods	Facilities	Counselling	ESE	Relationship	Weightage				
Excellent	19.67	13.93	33.61	25.41	36.07	15.57	23.77	11.48				
Good	65.57	59.84	52.46	45.9	44.26	55.74	54.92	54.1				
Satisfactory	13.93	26.23	13.11	27.87	19.67	27.05	18.03	31.97				
Unsatisfactory	0.82	0	0.82	0.82	0	1.64	3.28	2.46				



	Campus facilities (Percentage)									
		Internet	Amenit y/			Healt	Gener			
	Classroo	Browsin	Service	Host	Recreatio	h	al	Departme	Extracurricul	
	ms	g	S	el	n	Care	Library	nt Library	ar	
Excellent	18.85	21.31	23.77	6.56	11.48	19.67	54.92	23.77	27.87	
Good	63.11	53.28	39.34	40.98	60.66	47.54	34.43	51.64	37.7	
Satisfactory	14.75	23.77	34.43	44.26	25.41	31.15	9.84	20.49	28.69	
Unsatisfacto										
ry	3.28	1.64	2.46	8.2	2.46	1.64	0.82	4.1	5.74	

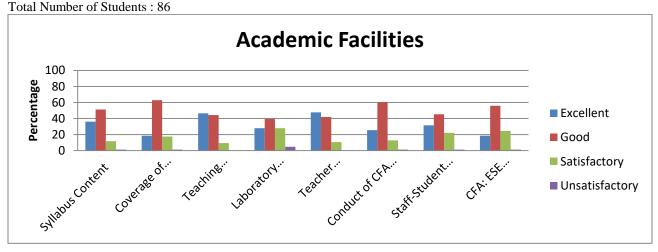


`	Extension Activities						
	Outreach Activities	Participation in Extension Activities					
Excellent	20	21					
Good	50	52					
Satisfactory	29	25					
Unsatisfactory	1 2						

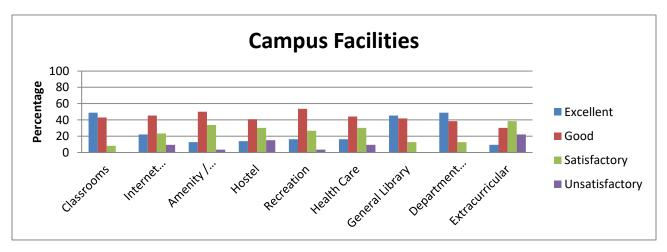


	Overall Observation (Percentage)							
	Programme of your Study	Facilities Made Available	Administration Support Given	Extra- Curricular Activities Provided	Examination System			
Excellent	34	22	20	24	27			
Good	48	55	55	43	53			
Satisfactory	17	21	23	30	20			
Unsatisfactory	1	2	2	3	0			

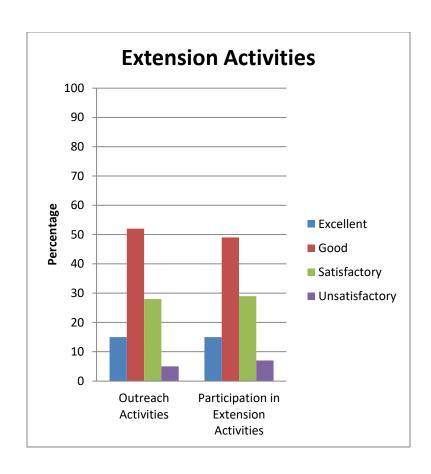
1.4.1 Students Feedback Form (Mathematics – year wise from (2019-2020))



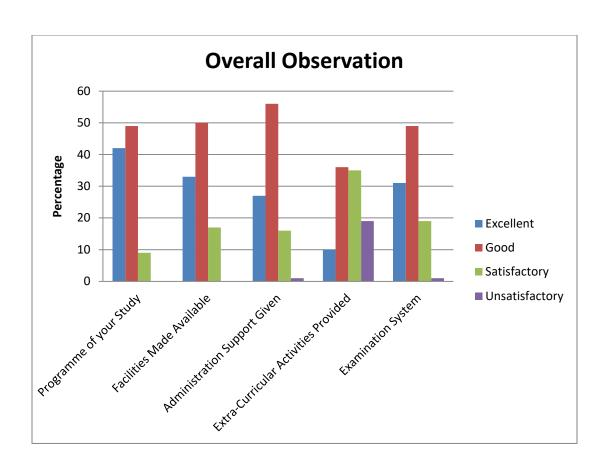
		Academic Facilities (Percentage)						
		Coverage			Teacher Guidance	Conduct of CFA	Staff-	
	Syllabus Content	of Syllabus	Teaching Methods	Laboratory Facilities	and Counselling	Tests / ESE	Student Relationship	CFA: ESE Weightage
Excellent	36.05	18.6	46.51	27.91	47.67	25.58	31.4	18.6
Good	51.16	62.79	44.19	39.53	41.86	60.47	45.35	55.81
Satisfactory	11.63	17.44	9.3	27.91	10.47	12.79	22.09	24.42
Unsatisfactory	1.16	1.16	0	4.65	0	1.16	1.16	1.16



		Campus facilities (Percentage)							
		Internet	Amenit y/			Healt	Gener		
	Classro	Browsin	Service	Host	Recreatio	h	al	Departme	Extracurricul
	oms	g	S	el	n	Care	Library	nt Library	ar
Excellent	48.84	22.09	12.79	13.95	16.28	16.28	45.35	48.84	9.3
Good	43.02	45.35	50	40.7	53.49	44.19	41.86	38.37	30.23
Satisfactory	8.14	23.26	33.72	30.23	26.74	30.23	12.79	12.79	38.37
Unsatisfactory	0	9.3	3.49	15.12	3.49	9.3	0	0	22.09

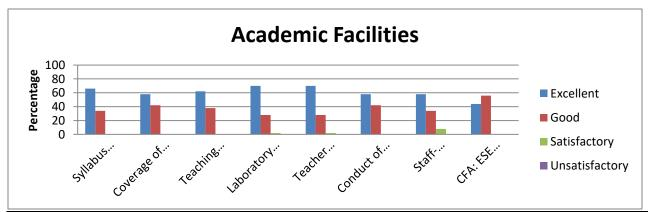


`	Extension Activities						
	Outreach Activities	Participation in Extension Activities					
Excellent	15	15					
Good	52	49					
Satisfactory	28	29					
Unsatisfactory	5 7						

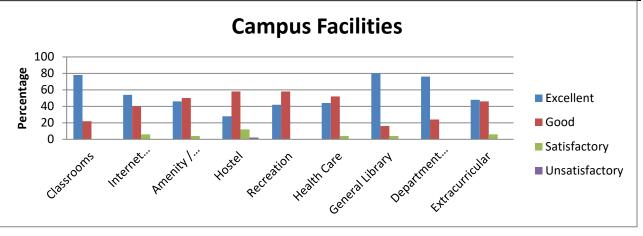


	Overall Observation (Percentage)							
	Programme of your Study	Facilities Made Available	Administration Support Given	Extra- Curricular Activities Provided	Examination System			
Excellent	42	33	27	10	31			
Good	49	50	56	36	49			
Satisfactory	9	17	16	35	19			
Unsatisfactory	0	0	1	19	1			

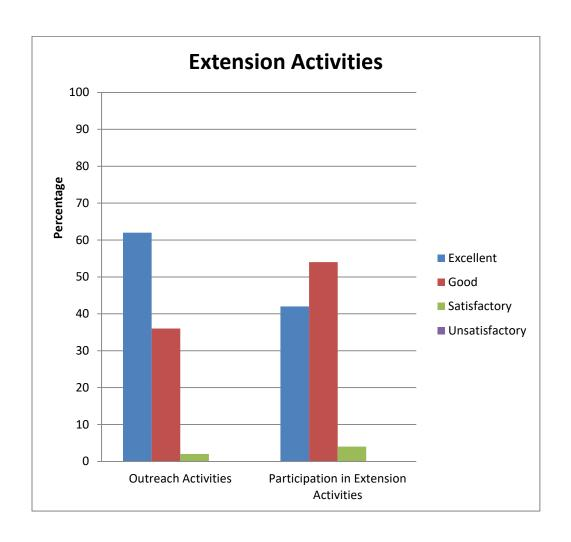
#### $1.4.1\ Students\ Feedback\ Form\ (Microbiology\ -year\ wise\ from\ (2019-2020))$ Total Number of Students :



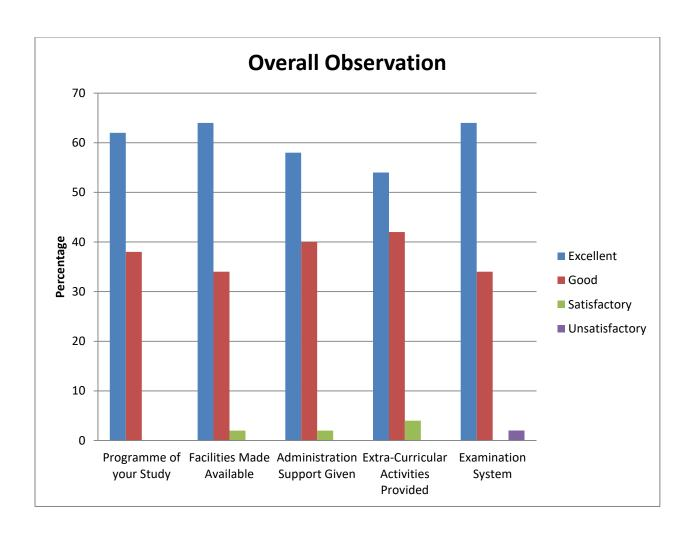
		Academic Facilities (Percentage)						
		Coverage			Teacher Guidance	Conduct of CFA	Staff-	
	Syllabus	of	Teaching	Laboratory	and	Tests /	Student	CFA: ESE
	Content	Syllabus	Methods	Facilities	Counselling	ESE	Relationship	Weightage
Excellent	66	58	62	70	70	58	58	44
Good	34	42	38	28	28	42	34	56
Satisfactory	0	0	0	2	2	0	8	0
Unsatisfactory	0	0	0	0	0	0	0	0



		Campus facilities (Percentage)							
		Internet	Amenit y/			Healt	Gener		
	Classroo	Browsin	Service	Host	Recreatio	h	al	Departme	Extracurricul
	ms	g	S	el	n	Care	Library	nt Library	ar
Excellent	78	54	46	28	42	44	80	76	48
Good	22	40	50	58	58	52	16	24	46
Satisfactory	0	6	4	12	0	4	4	0	6
Unsatisfacto									
ry	0	0	0	2	0	0	0	0	0

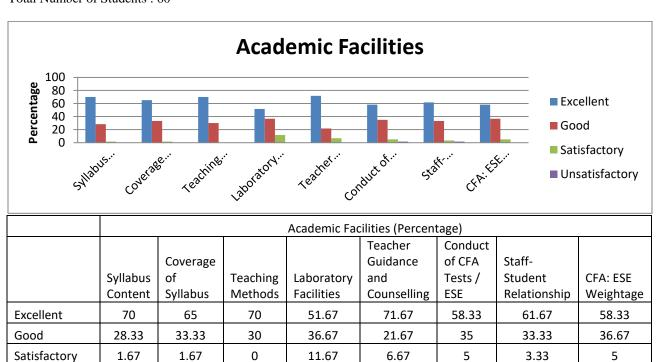


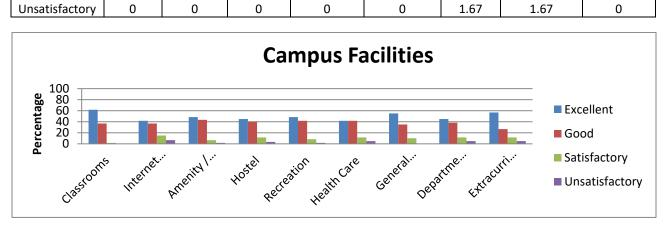
`	Extension Activities						
	Outreach Activities	Participation in Extension Activities					
Excellent	62	42					
Good	36	54					
Satisfactory	2	4					
Unsatisfactory	0 0						



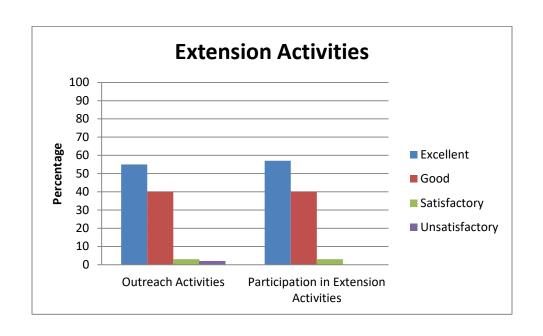
	Overall Observation (Percentage)							
	Programme of your Study	Facilities Made Available	Administration Support Given	Extra- Curricular Activities Provided	Examination System			
Excellent	62	64	58	54	64			
Good	38	34	40	42	34			
Satisfactory	0	2	2	4	0			
Unsatisfactory	0	0 0 0 2						

1.4.1 Students Feedback Form (Nutrition and Dietetics – year wise from (2019-2020)) Total Number of Students : 60

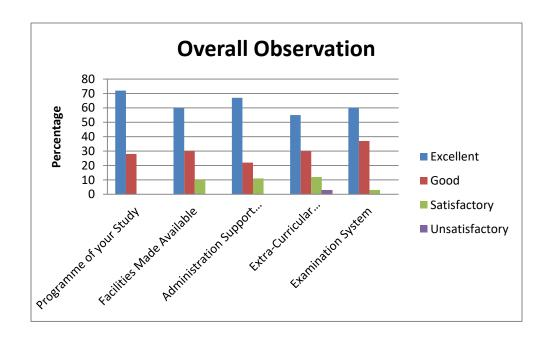




		Campus facilities (Percentage)							
		Internet	Amenit y/			Healt	Gener		
	Classroo	Browsin	Service	Host	Recreatio	h	al	Departme	Extracurricul
	ms	g	S	el	n	Care	Library	nt Library	ar
Excellent	61.67	41.67	48.33	45	48.33	41.67	55	45	56.67
Good	36.67	36.67	43.33	40	41.67	41.67	35	38.33	26.67
Satisfactory	1.67	15	6.67	11.67	8.33	11.67	10	11.67	11.67
Unsatisfacto									
ry	0	6.67	1.67	3.33	1.67	5	0	5	5

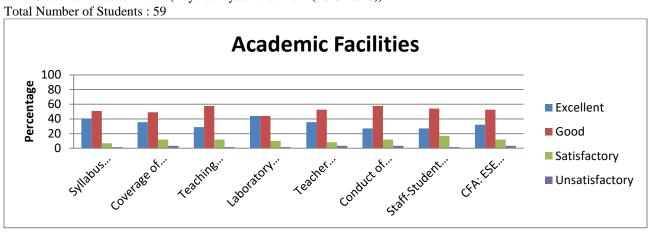


`	Extension Activities						
	Outreach Activities Participation in Extension Activiti						
Excellent	55	57					
Good	40	40					
Satisfactory	3	3					
Unsatisfactory	2 0						

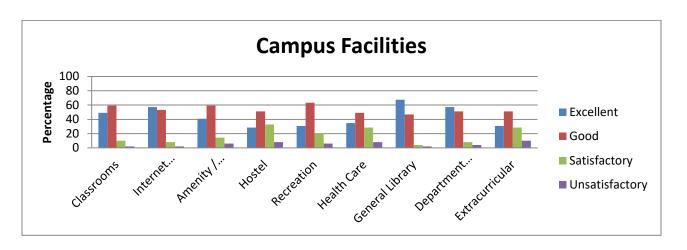


	Overall Observation (Percentage)								
	Programme of your Study	Facilities Made Available	Administration Support Given	Extra- Curricular Activities Provided	Examination System				
Excellent	72	60	67	55	60				
Good	28	30	22	30	37				
Satisfactory	0	10	11	12	3				
Unsatisfactory	0								

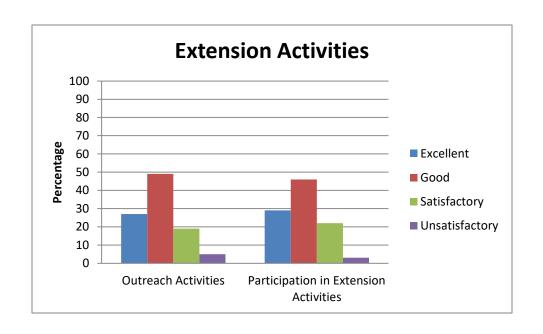
### 1.4.1 Students Feedback Form (Physics – year wise from (2019-2020))



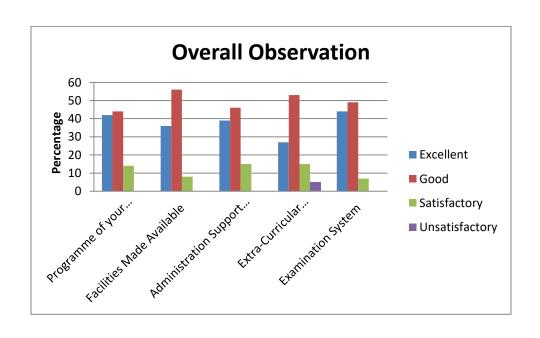
		Academic Facilities (Percentage)										
	Coverage				Teacher Guidance	Conduct of CFA	Staff-					
	Syllabus Content	of Syllabus	Teaching Methods	Laboratory Facilities	and Counselling	Tests / ESE	Student Relationship	CFA: ESE Weightage				
Excellent	40.68	35.59	28.81	44.07	35.59	27.12	27.12	32.2				
Good	50.85	49.15	57.63	44.07	52.54	57.63	54.24	52.54				
Satisfactory	6.78	11.86	11.86	10.17	8.47	11.86	16.95	11.86				
Unsatisfactory	1.69	3.39	1.69	1.69	3.39	3.39	1.69	3.39				



	Campus facilities (Percentage)									
		Internet	Amenit y/			Healt	Gener			
	Classroom	Browsin	Service	Hoste	Recreatio	h	al	Departme	Extracurricul	
	S	g	S	I	n	Care	Library	nt Library	ar	
Excellent	48.98	57.14	40.82	28.57	30.61	34.69	67.35	57.14	30.61	
Good	59.18	53.06	59.18	51.02	63.27	48.98	46.94	51.02	51.02	
Satisfactory	10.2	8.16	14.29	32.65	20.41	28.57	4.08	8.16	28.57	
Unsatisfacto										
ry	2.04	2.04	6.12	8.16	6.12	8.16	2.04	4.08	10.2	

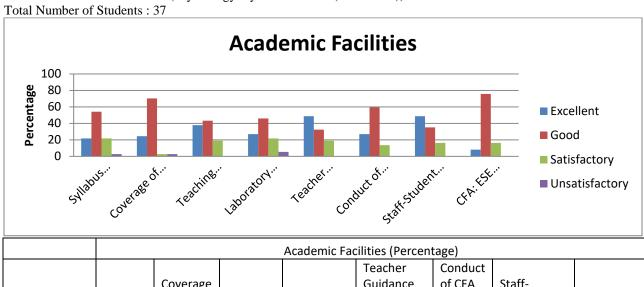


`	Extension Activities								
	Outreach Activities	Participation in Extension Activities							
Excellent	27	29							
Good	49	46							
Satisfactory	19	22							
Unsatisfactory	5	3							

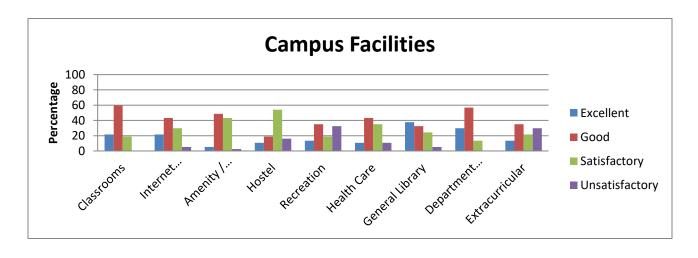


	Overall Observation (Percentage)									
	Programme of your Study	Facilities Made Available	Administration Support Given	Extra- Curricular Activities Provided	Examination System					
Excellent	42	36	39	27	44					
Good	44	56	46	53	49					
Satisfactory	14	8	15	15	7					
Unsatisfactory	0	0	0	5	0					

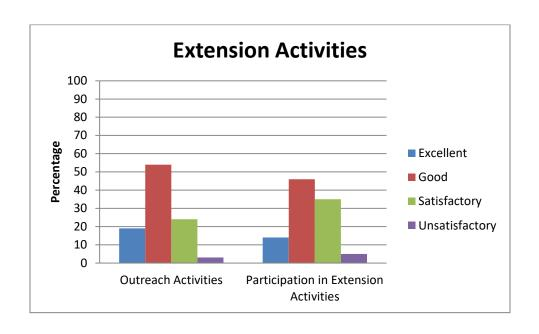
### 1.4.1 Students Feedback Form (Psychology – year wise from (2019-2020))



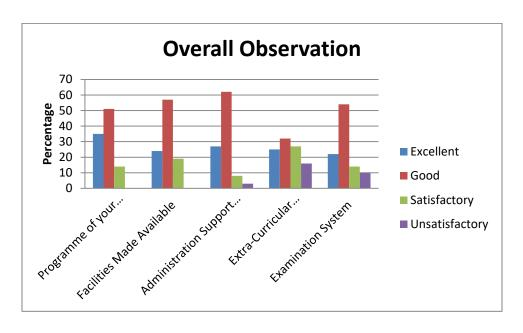
				Academic Fac	cilities (Percen	tage)		
					Teacher	Conduct		
		Coverage			Guidance	of CFA	Staff-	
	Syllabus	of	Teaching	Laboratory	and	Tests /	Student	CFA: ESE
	Content	Syllabus	Methods	Facilities	Counselling	ESE	Relationship	Weightage
Excellent	21.62	24.32	37.84	27.03	48.65	27.03	48.65	8.11
Good	54.05	70.27	43.24	45.95	32.43	59.46	35.14	75.68
Satisfactory	21.62	2.7	18.92	21.62	18.92	13.51	16.22	16.22
Unsatisfactory	2.7	2.7	0	5.41	0	0	0	0



		Campus facilities (Percentage)									
		Internet	Amenit y/			Healt	Gener				
	Classroo	Browsin	Service	Host	Recreatio	h	al	Departme	Extracurricul		
	ms	g	S	el	n	Care	Library	nt Library	ar		
Excellent	21.62	21.62	5.41	10.81	13.51	10.81	37.84	29.73	13.51		
Good	59.46	43.24	48.65	18.92	35.14	43.24	32.43	56.76	35.14		
Satisfactory	18.92	29.73	43.24	54.05	18.92	35.14	24.32	13.51	21.62		
Unsatisfacto											
ry	0	5.41	2.7	16.22	32.43	10.81	5.41	0	29.73		

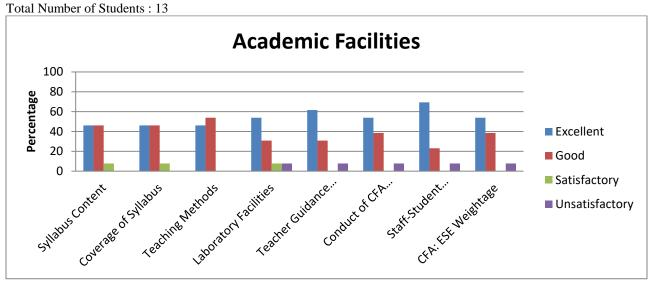


,	Extension Activities							
	Outreach Activities	Participation in Extension Activities						
Excellent	19	14						
Good	54	46						
Satisfactory	24	35						
Unsatisfactory	3	5						

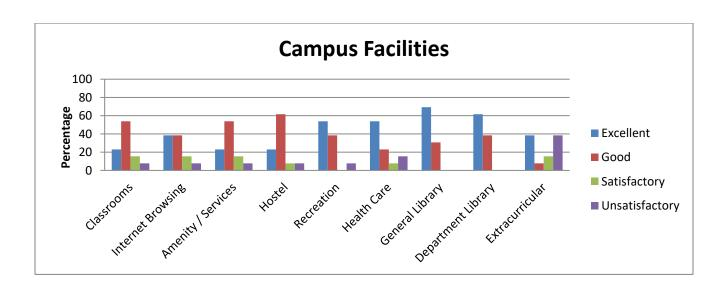


	Overall Observation (Percentage)									
	Programme of your Study	Facilities Made Available	Administration Support Given	Extra- Curricular Activities Provided	Examination System					
Excellent	35	24	27	25	22					
Good	51	57	62	32	54					
Satisfactory	14	19	8	27	14					
Unsatisfactory	0	0	3	16	10					

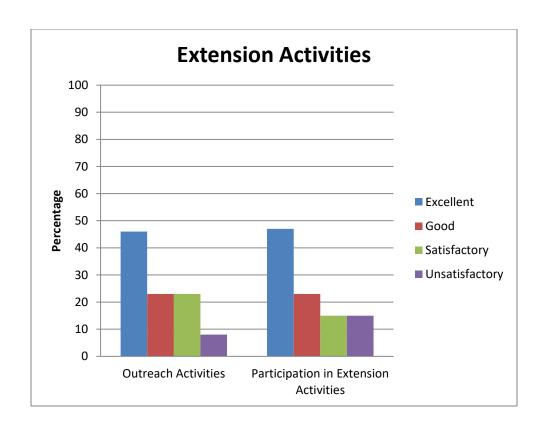
### 1.4.1 Students Feedback Form (Sociology – year wise from (2019-2020))



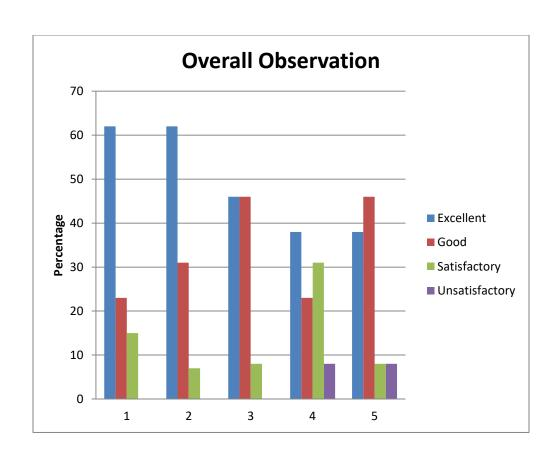
		Academic Facilities (Percentage)										
	Coverage				Teacher Guidance	Conduct of CFA	Staff-					
	Syllabus Content	of Syllabus	Teaching Methods	Laboratory Facilities	and Counselling	Tests / ESE	Student Relationship	CFA: ESE Weightage				
Excellent	46.15	46.15	46.15	53.85	61.54	53.85	69.23	53.85				
Good	46.15	46.15	53.85	30.77	30.77	38.46	23.08	38.46				
Satisfactory	7.69	7.69	0	7.69	0	0	0	0				
Unsatisfactory	0	0	0	7.69	7.69	7.69	7.69	7.69				



	Campus facilities (Percentage)									
		Amenit Healt Gener								
	Classroo	Browsin	Service	Host	Recreatio	h	al	Departme	Extracurricul	
	ms	g	S	el	n	Care	Library	nt Library	ar	
Excellent	23.08	38.46	23.08	23.08	53.85	53.85	69.23	61.54	38.46	
Good	53.85	38.46	53.85	61.54	38.46	23.08	30.77	38.46	7.69	
Satisfactory	15.38	15.38	15.38	7.69	0	7.69	0	0	15.38	
Unsatisfacto										
ry	7.69	7.69	7.69	7.69	7.69	15.38	0	0	38.46	

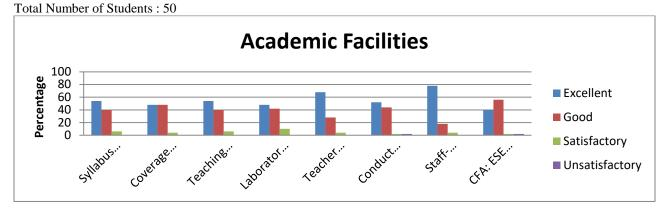


`	Extension Activities						
	Outreach Activities	Participation in Extension Activities					
Excellent	46	47					
Good	23	23					
Satisfactory	23	15					
Unsatisfactory	8	15					

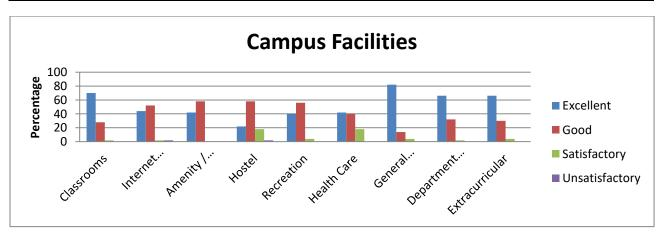


	Overall Observation (Percentage)									
	Programme of your Study	Facilities Made Available	Administration Support Given	Extra- Curricular Activities Provided	Examination System					
Excellent	62	62	46	38	38					
Good	23	31	46	23	46					
Satisfactory	15	7	8	31	8					
Unsatisfactory	0	0	0	8	8					

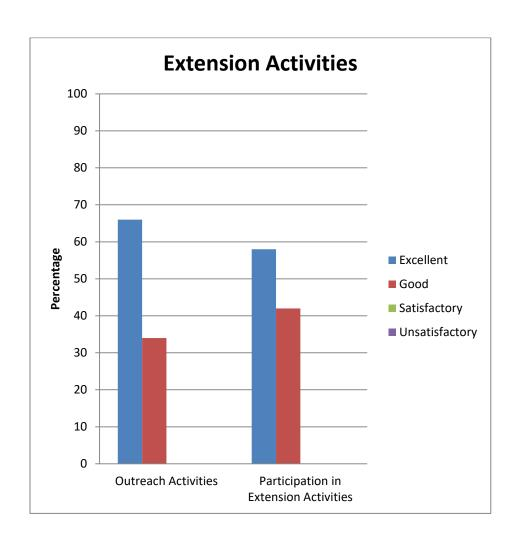
# $1.4.1\ Students\ Feedback\ Form\ (Statistics-year\ wise\ from\ (2019-2020))$



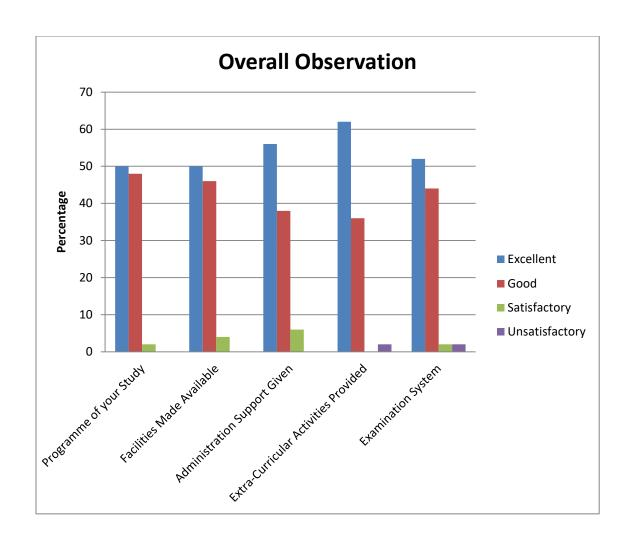
		Academic Facilities (Percentage)										
	Coverage				Teacher Guidance	Conduct of CFA	Staff-					
	Syllabus	of	Teaching	Laboratory	and	Tests /	Student	CFA: ESE				
	Content	Syllabus	Methods	Facilities	Counselling	ESE	Relationship	Weightage				
Excellent	54	48	54	48	68	52	78	40				
Good	40	48	40	42	28	44	18	56				
Satisfactory	6	4	6	10	4	2	4	2				
Unsatisfactory	0	0	0	0	0	2	0	2				



	Campus facilities (Percentage)										
		Internet	Amenit y /			Healt	Gener				
	Classroo	Browsin	Service	Host	Recreatio	h	al	Departme	Extracurricul		
	ms	g	S	el	n	Care	Library	nt Library	ar		
Excellent	70	44	42	22	40	42	82	66	66		
Good	28	52	58	58	56	40	14	32	30		
Satisfactory	2	2	0	18	4	18	4	2	4		
Unsatisfacto											
ry	0	2	0	2	0	0	0	0	0		



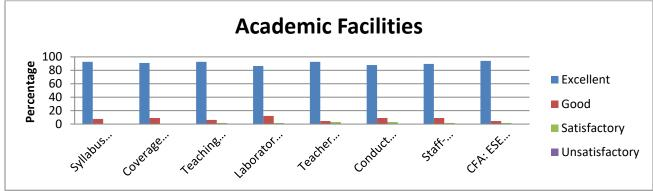
,	Extension Activities							
	Outreach Activities	Participation in Extension Activities						
Excellent	66	58						
Good	34	42						
Satisfactory	0	0						
Unsatisfactory	0	0						



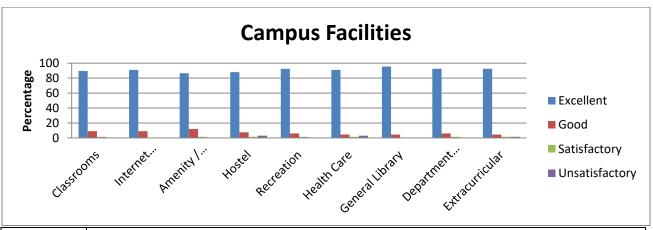
	Overall Observation (Percentage)								
	Programme of your Study	Facilities Made Available	Administration Support Given	Extra- Curricular Activities Provided	Examination System				
Excellent	50	50	56	62	52				
Good	48	46	38	36	44				
Satisfactory	2	4	6	0	2				
Unsatisfactory	0	0	0	2	2				

### $1.4.1\;Students\;Feedback\;Form\;(Tamil-year\;wise\;from\;(2019\text{-}2020))$

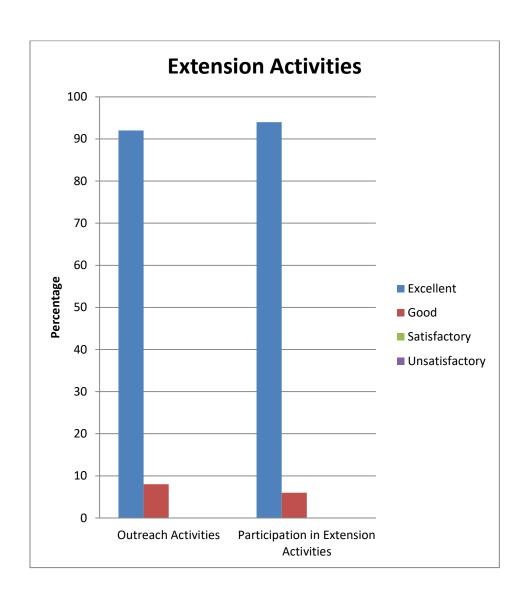
Total Number of Students: 66



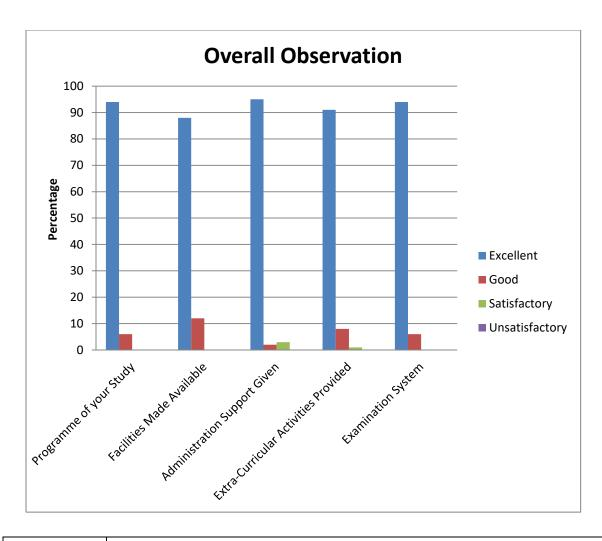
		Academic Facilities (Percentage)											
		Coverage			Teacher Guidance	Conduct of CFA	Staff-						
	Syllabus	of	Teaching	Laboratory	and	Tests /	Student	CFA: ESE					
	Content	Syllabus	Methods	Facilities	Counselling	ESE	Relationship	Weightage					
Excellent	92.42	90.91	92.42	86.36	92.42	87.88	89.39	93.94					
Good	7.58	9.09	6.06	12.12	4.55	9.09	9.09	4.55					
Satisfactory	0	0	1.52	1.52	3.03	3.03	1.52	1.52					
Unsatisfactory	0	0	0	0	0	0	0	0					



		Campus facilities (Percentage)										
			Amenit									
		Internet	y /			Healt	Gener					
	Classroo	Browsin	Service	Host	Recreatio	h	al	Departme	Extracurricul			
	ms	g	S	el	n	Care	Library	nt Library	ar			
Excellent	89.39	90.91	86.36	87.88	92.42	90.91	95.45	92.42	92.42			
Good	9.09	9.09	12.12	7.58	6.06	4.55	4.55	6.06	4.55			
Satisfactory	1.52	0	1.52	1.52	1.52	1.52	0	1.52	1.52			
Unsatisfacto												
ry	0	0	0	3.03	0	3.03	0	0	1.52			

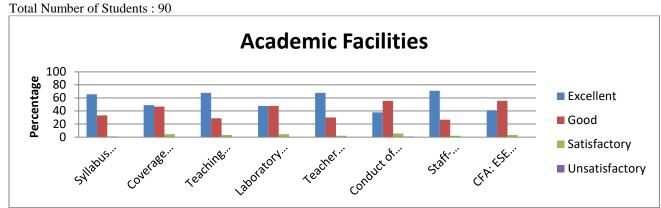


`	Extension Activities							
	Outreach Activities	Participation in Extension Activities						
Excellent	92	94						
Good	8	6						
Satisfactory	0	0						
Unsatisfactory	0	0						

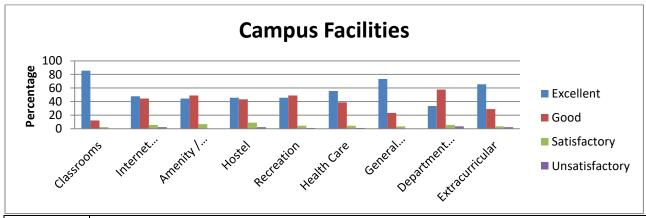


	Overall Observation (Percentage)									
	Programme of your Study	Facilities Made Available	Administration Support Given	Extra- Curricular Activities Provided	Examination System					
Excellent	94	88	95	91	94					
Good	6	12	2	8	6					
Satisfactory	0	0	3	1	0					
Unsatisfactory	0	0	0	0	0					

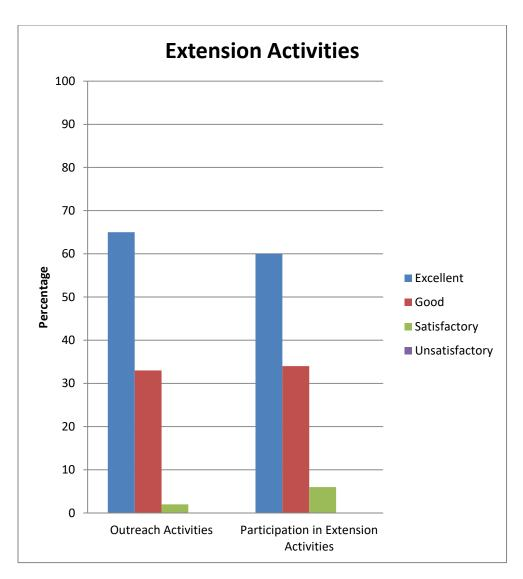
# 1.4.1 Students Feedback Form (Textiles and Apparel Design – year wise from (2019-2020))



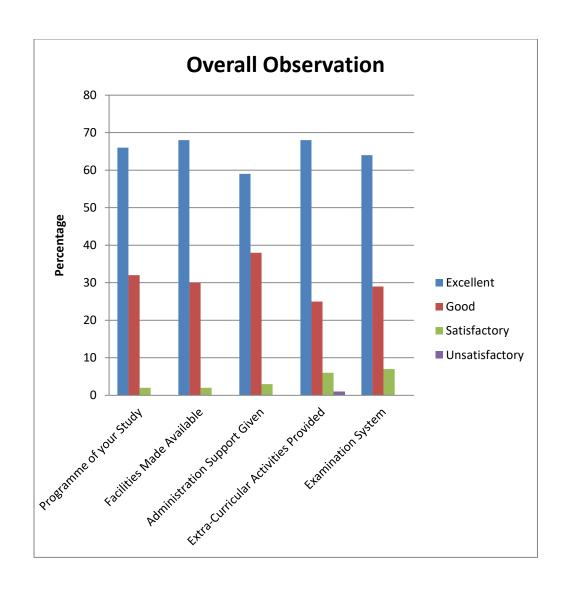
		Academic Facilities (Percentage)										
					Teacher	Conduct						
		Coverage			Guidance	of CFA	Staff-					
	Syllabus	of	Teaching	Laboratory	and	Tests /	Student	CFA: ESE				
	Content	Syllabus	Methods	Facilities	Counselling	ESE	Relationship	Weightage				
Excellent	65.56	48.89	67.78	47.78	67.78	37.78	71.11	41.11				
Good	33.33	46.67	28.89	47.78	30	55.56	26.67	55.56				
Satisfactory	1.11	4.44	3.33	4.44	2.22	5.56	2.22	3.33				
Unsatisfactory	0	0	0	0	0	1.11	0	0				



		Campus facilities (Percentage)									
		Internet	Amenit			Healt	Gener				
	Classroo	Browsin	y / Service	Host	Recreatio	h	al	Departme	Extracurricul		
	ms	g	S	el	n	Care	Library	nt Library	ar		
Excellent	85.56	47.78	44.44	45.56	45.56	55.56	73.33	33.33	65.56		
Good	12.22	44.44	48.89	43.33	48.89	38.89	23.33	57.78	28.89		
Satisfactory	2.22	5.56	6.67	8.89	4.44	4.44	3.33	5.56	3.33		
Unsatisfacto											
ry	0	2.22	0	2.22	1.11	1.11	0	3.33	2.22		

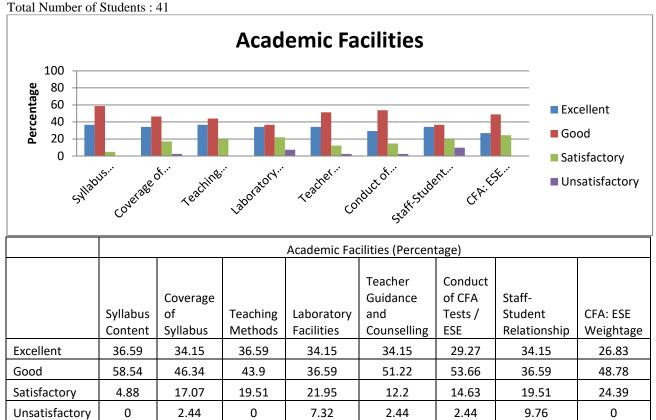


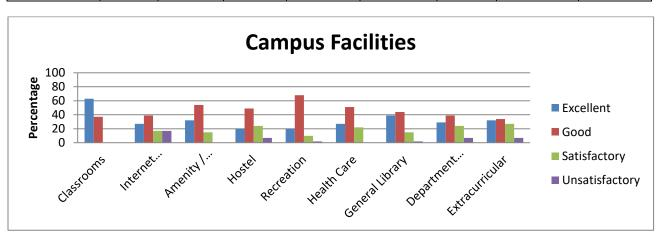
`	Extension Activities					
	Outreach Activities	Participation in Extension Activities				
Excellent	65	60				
Good	33	34				
Satisfactory	2	6				
Unsatisfactory	0	0				



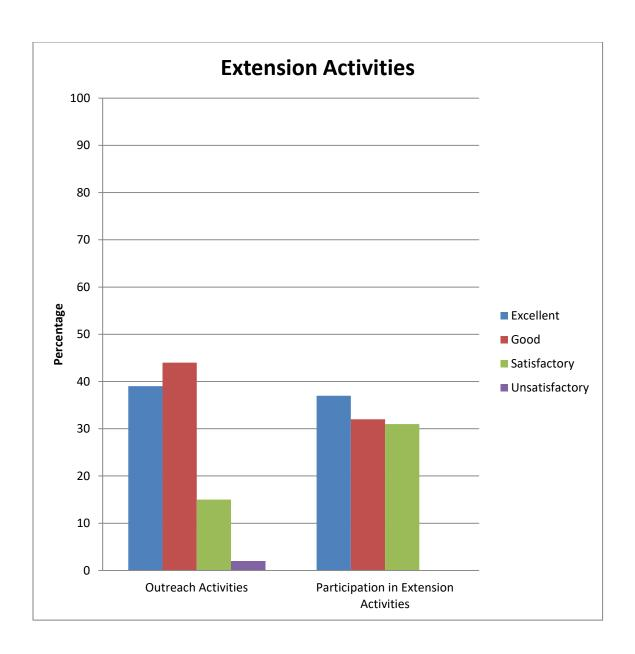
	Overall Observation (Percentage)							
	Programme of your Study	Facilities Made Available	Administration Support Given	Extra- Curricular Activities Provided	Examination System			
Excellent	66	68	59	68	64			
Good	32	30	38	25	29			
Satisfactory	2	2	3	6	7			
Unsatisfactory	0	0	0	1	0			

### 1.4.1 Students Feedback Form (Zoology – year wise from (2019-2020))

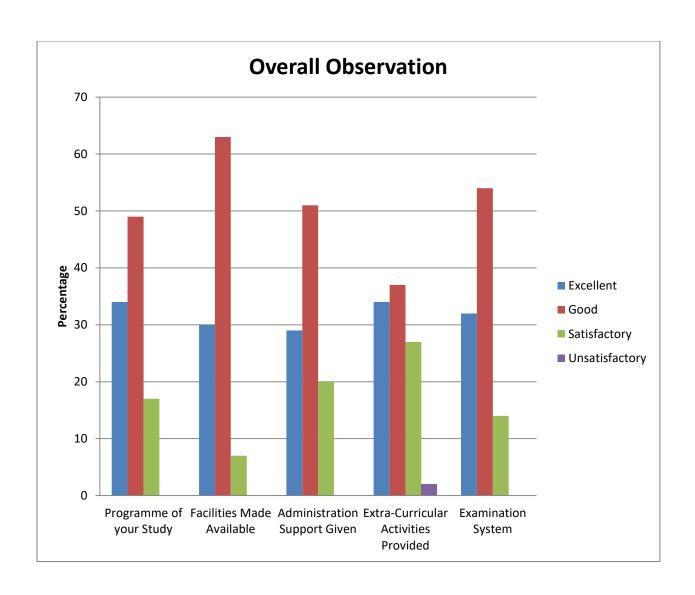




	Campus facilities (Percentage)								
		Internet	Amenit y/			Healt	Gener		
	Classroo	Browsin	Service	Host	Recreatio	h	al	Departme	Extracurricul
	ms	g	S	el	n	Care	Library	nt Library	ar
Excellent	63	27	32	20	20	27	39	29	32
Good	37	39	54	49	68	51	44	39	34
Satisfactory	0	17	15	24	10	22	15	24	27
Unsatisfacto									
ry	0	17	0	7	2	0	2	7	7



,	Extension Activities					
	Outreach Activities	Participation in Extension Activities				
Excellent	39	37				
Good	44	32				
Satisfactory	15	31				
Unsatisfactory	2	0				



	Overall Observation (Percentage)							
	Programme of your Study	Facilities Made Available	Administration Support Given	Extra- Curricular Activities Provided	Examination System			
Excellent	34	30	29	34	32			
Good	49	63	51	37	54			
Satisfactory	17	7	20	27	14			
Unsatisfactory	0	0	0	2	0			

#### 2. FEEDBACK FROM TEACHERS

Regular feedback from teachers on the Course content and Curriculum as a whole is taken. IQAC analyses feedback and action taken report is sent to the head of the department, for taking note of the feedback during Curriculum and examination related updates.

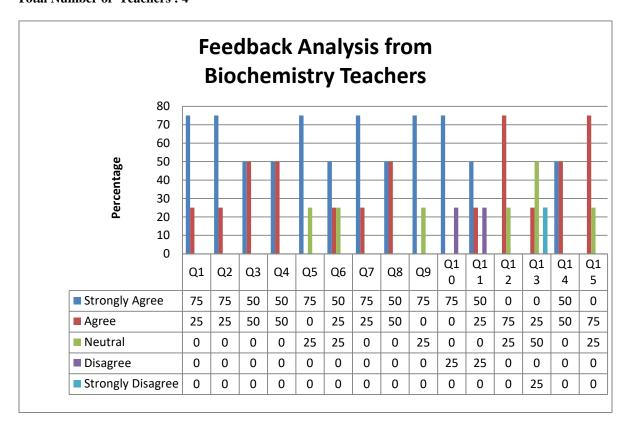
#### A) Number of feedbacks received=153

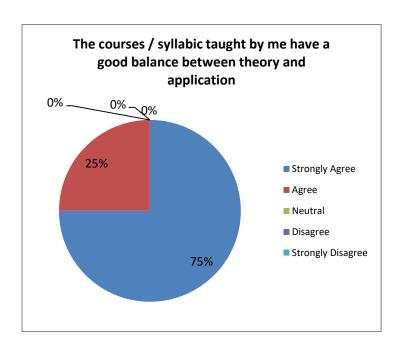
# Analysis of feedbacks received from teachers (year wise from 2019-20)

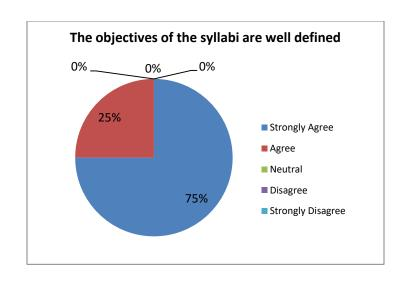
Year Rating		2019-20				
		Strongly Agree	Agree	Neutral	Disagree	Strongly Disagree
The courses / syllabic taught by me have a good balance between theory	COUNT	123	28	0	1	0
and application (Q. No.1)	%	81	18	0	1	0
The objectives of the syllabi are well defined	COUNT	133	18	1	1	0
(Q. No. 2)	%	87	11	1	1	0
The books/journals listed as reference	COUNT	102	48	3	0	0
materials are relevant, updated and cover the entire syllabi (Q. No. 3)	%	67	31	2	0	0
The course/syllabi taught by me increased my interest, knowledge, and	COUNT	128	24	0	1	0
perspective in the subject area (Q. No. 4)	%	83	16	0	1	0
University has given me full freedom to adopt new techniques/methods for	COUNT	122	28	3	0	0
learners' participation (Q. No. 5)	%	80	18	2	0	0
I have the freedom to adopt new techniques/strategies of testing and	COUNT	101	42	9	1	0
assessment of students (Q. No. 6)	%	66	27	6	1	0

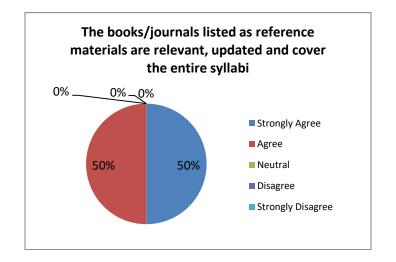
conducted well in time with	COUNT	120	33	0	0	0
proper coverage of all units in the syllabus (Q. No. 7)	%	78	22	0	0	0
The prescribed books are available in the Library is sufficient in	COUNT	81	66	5	0	1
numbers (Q. No. 8)	%	53	43	3	0	1
The environment in the University is conducive to teaching and	COUNT	107	43	3	0	0
research (Q. No. 9)	%	70	28	2	0	O
The administration is teacher friendly (Q. No. 10)	COUNT	103	43	6	1	0
(Q. 110. 10)	%	67	28	4	1	0
University provides opportunities/ support for upgrading their skills	COUNT	112	38	1	2	0
and qualifications (Q. No. 11)	%	73	25	1	1	0
ICT facilities in the University are adequate and satisfactory	COUNT	60	79	12	1	1
(Q. No. 12)	%	39	51	8	1	1
Separate space in University Canteen is available for Teachers	COUNT	28	49	34	31	11
(Q. No. 13)	%	18	32	22	21	7
The classrooms are clean and well maintained (Q. No. 14)	COUNT	98	50	3	2	0
, 2	%	64	33	2	1	0
Toilets/washrooms are clean and properly maintained (Q. No. 15)	COUNT	63	74	11	4	1
	%	41	48	7	3	1

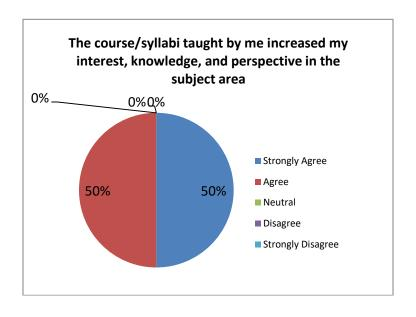
# 1.4.1 Teachers Feedback Form (BioChemistry– year wise from (2019-2020)) Total Number of Teachers : 4

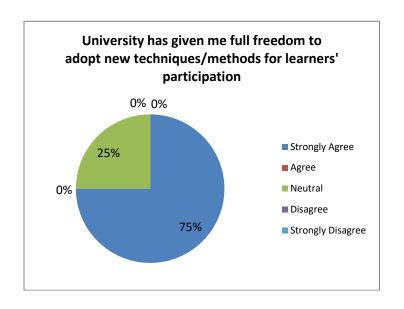


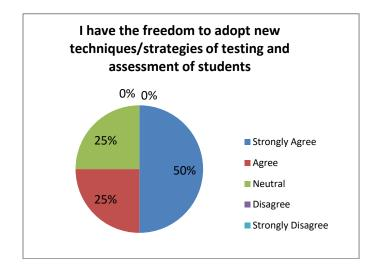


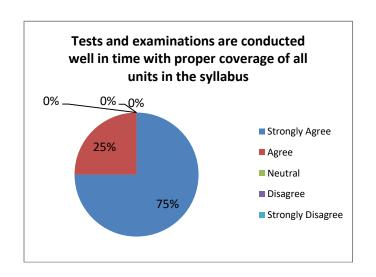


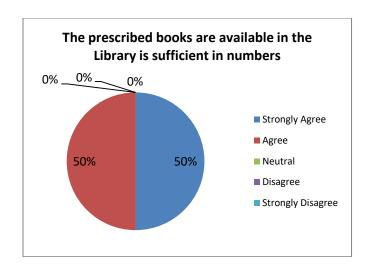


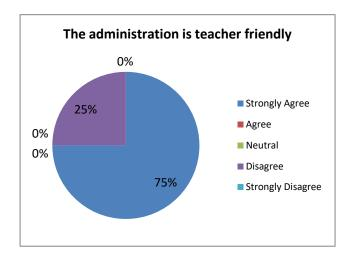


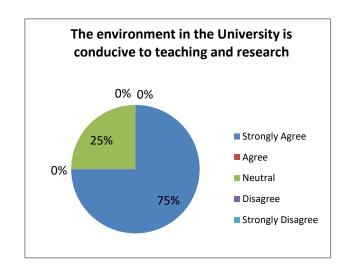


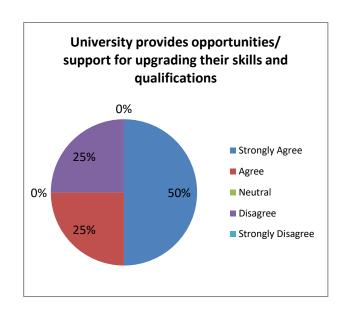


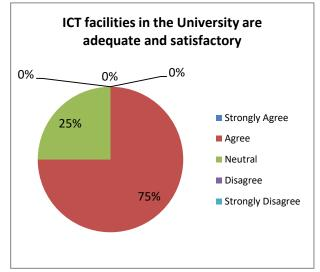


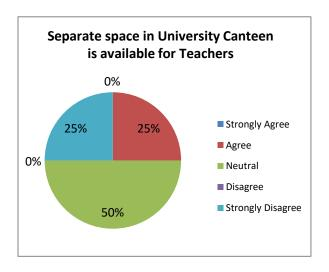


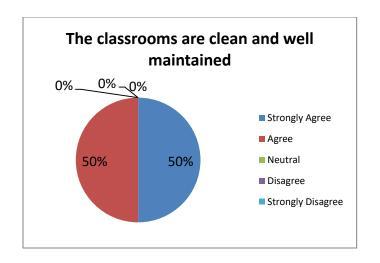


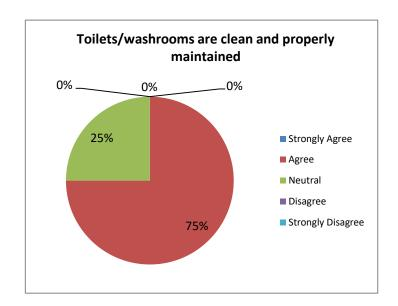




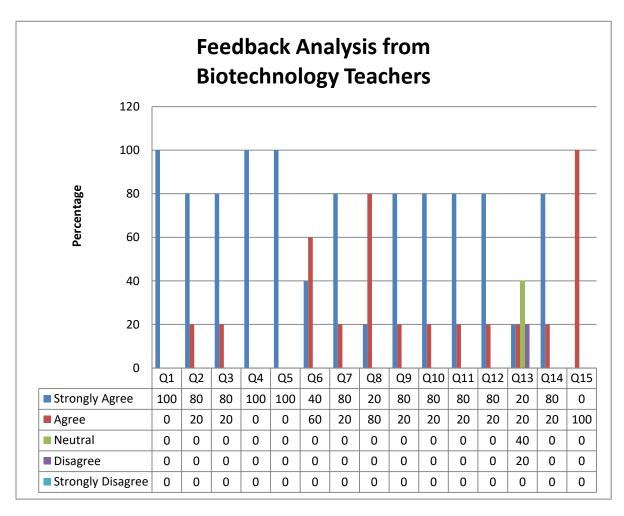


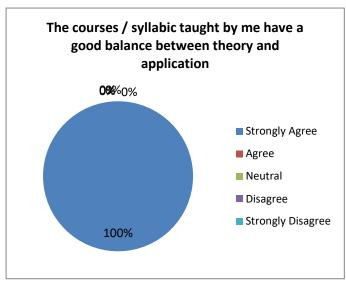


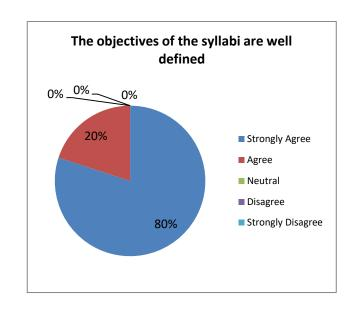


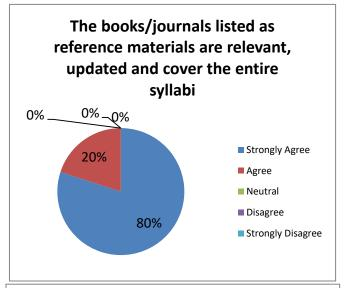


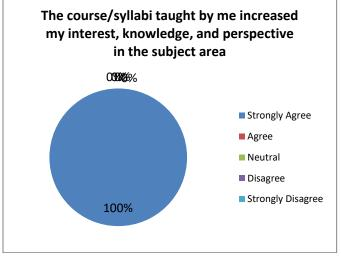
# 1.4.1 Teachers Feedback Form (Biotechnology– year wise from (2019-2020)) Total Number of Teachers : $\bf 5$

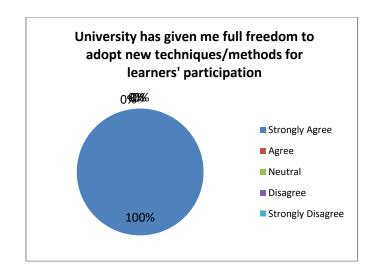


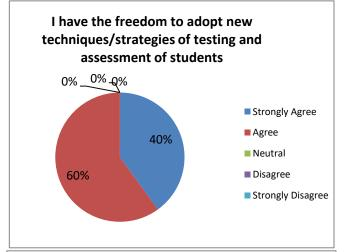


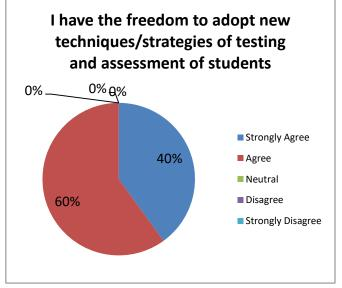


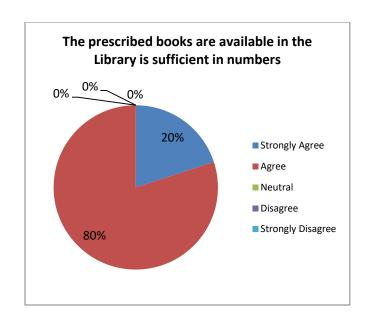


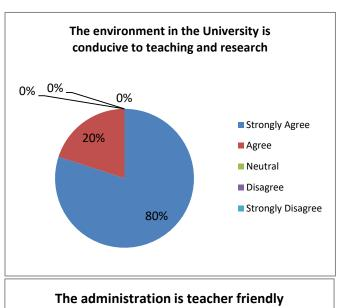


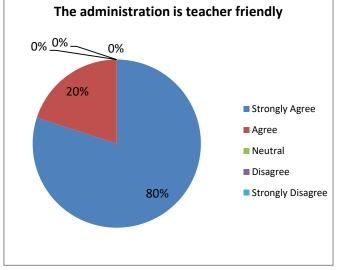


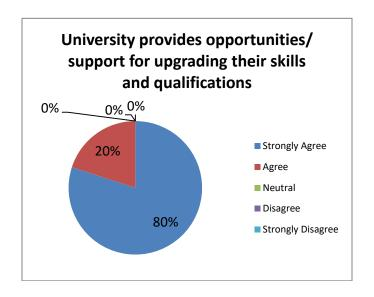


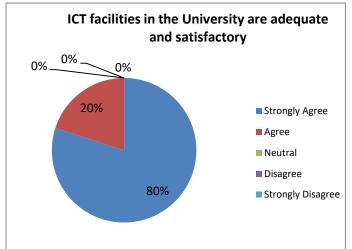


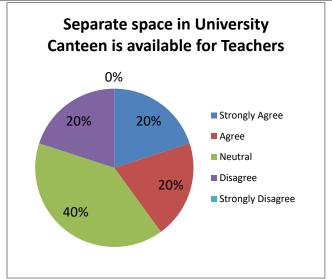


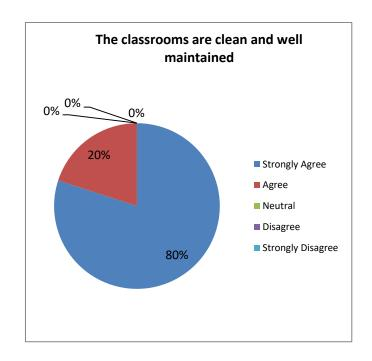


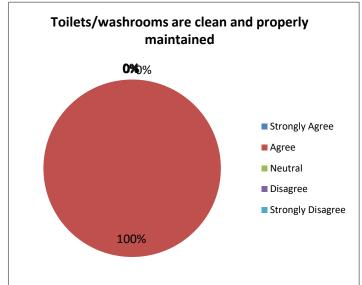




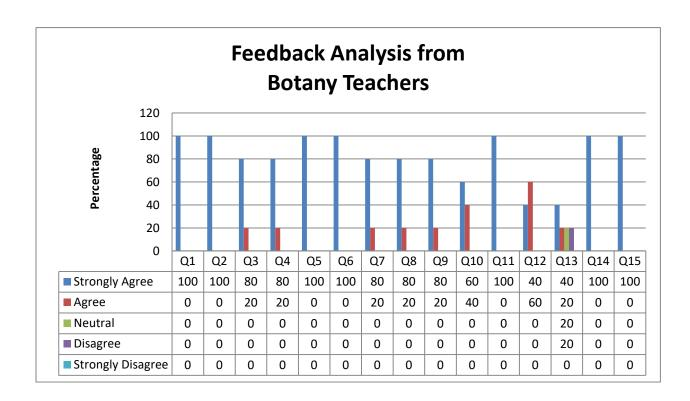


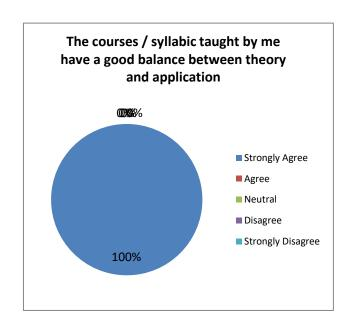


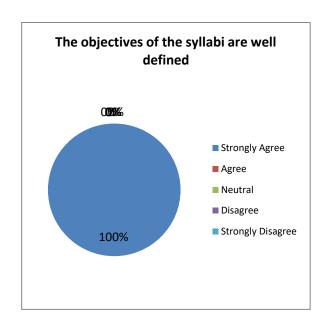


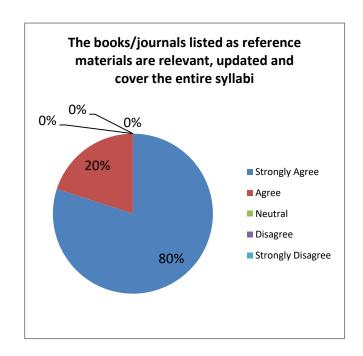


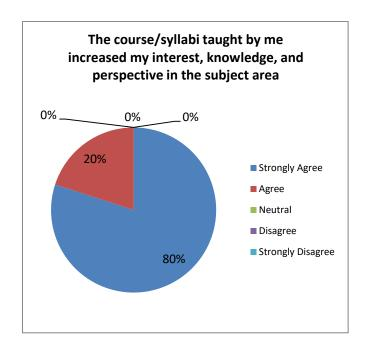
1.4.1 Teachers Feedback Form (Botany – year wise from (2019-2020)) Total Number of Teachers : 5

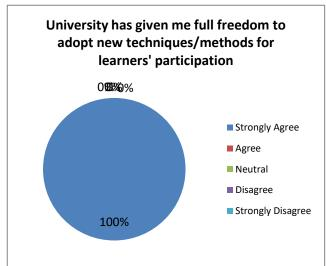


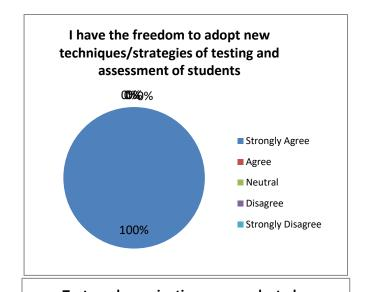





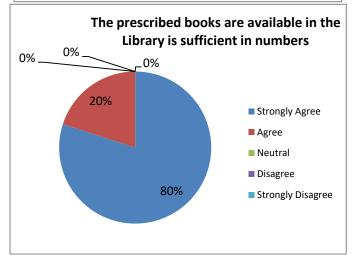


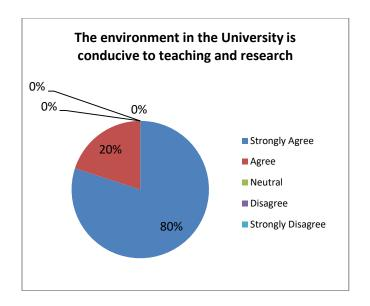


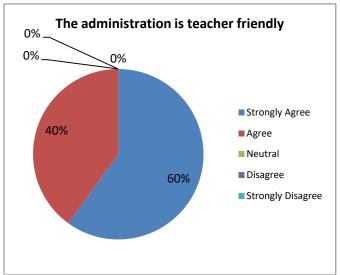


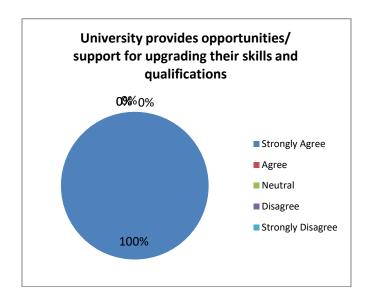


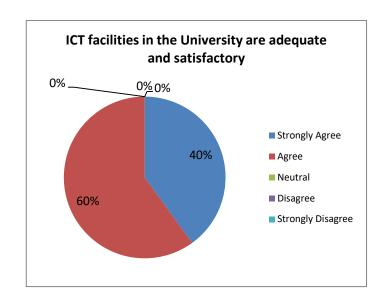


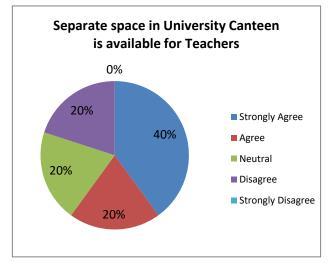


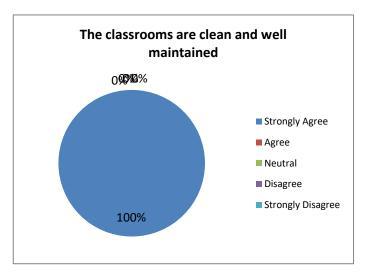







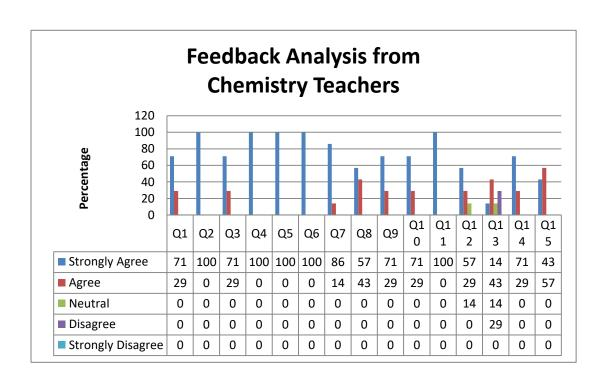


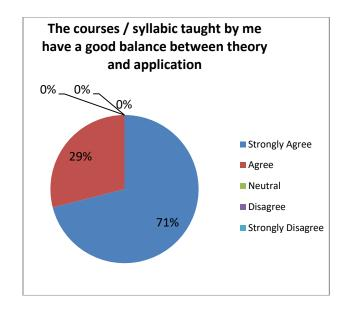


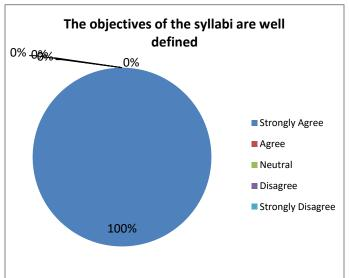


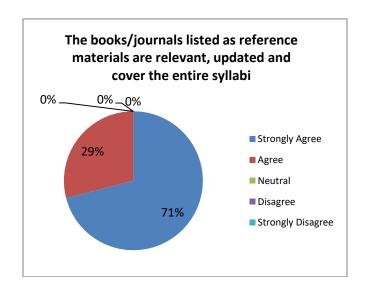


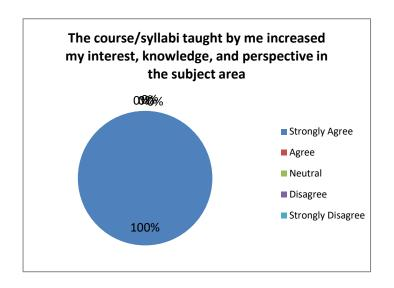
1.4.1 Teachers Feedback Form (Chemistry – year wise from (2019-2020)) Total Number of Teachers : 7

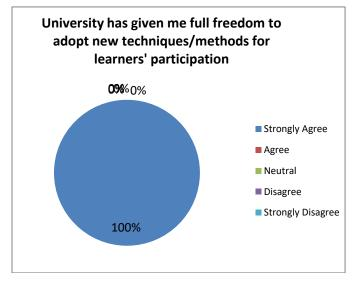


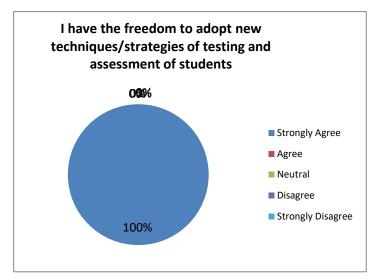


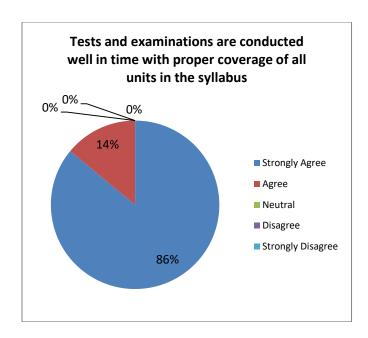


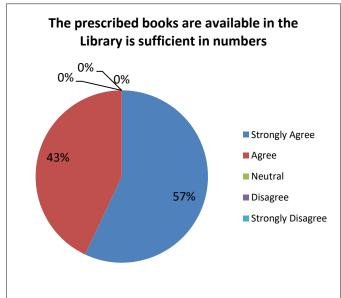


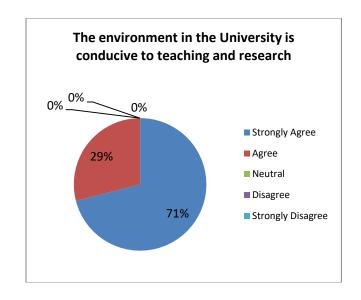


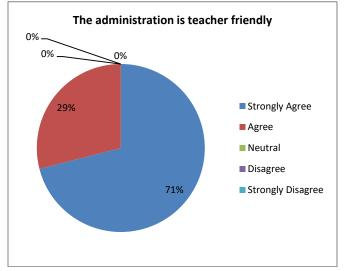


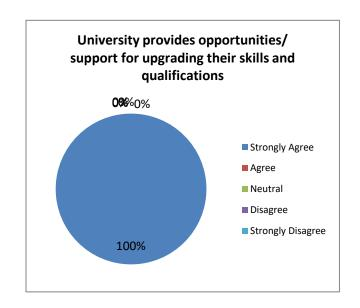


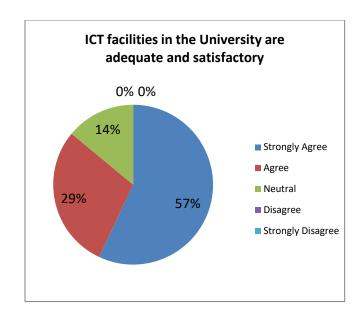


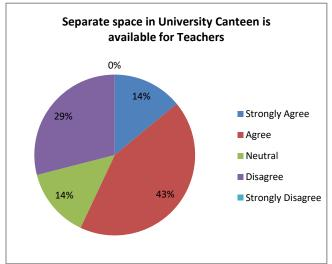


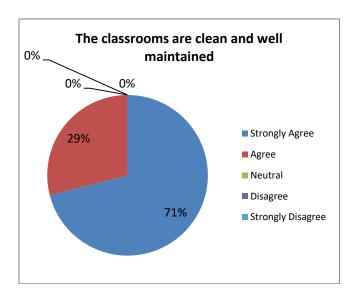


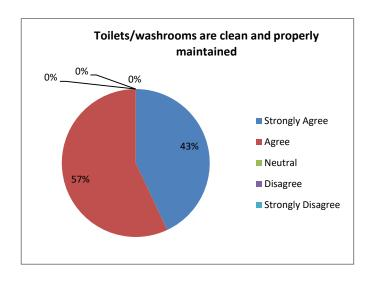




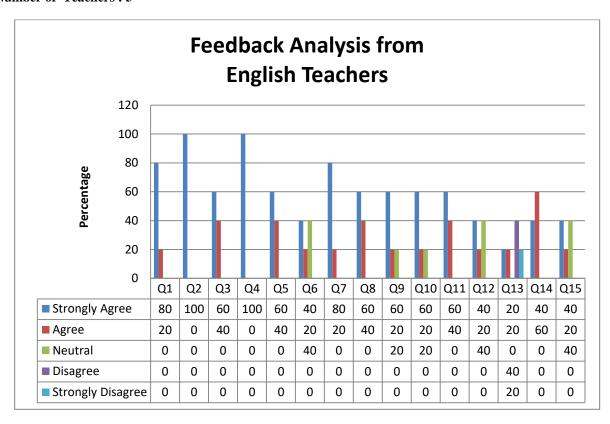


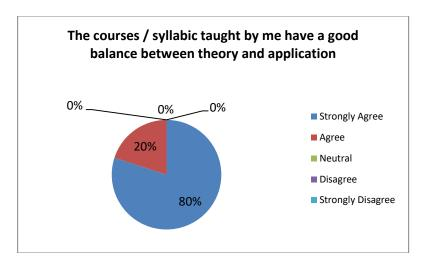


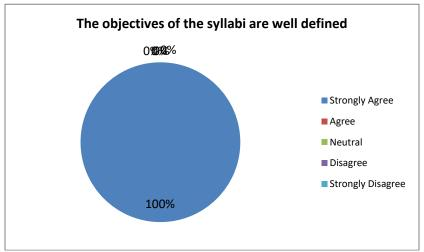


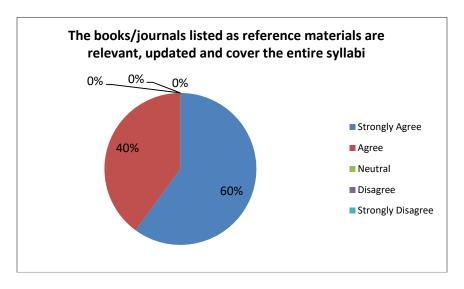


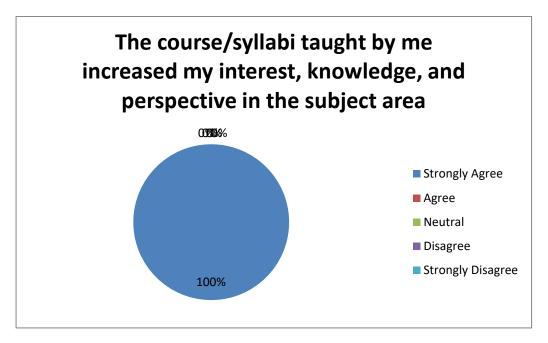
1.4.1 Teachers Feedback Form (English-year wise from (2019-2020)) Total Number of Teachers : 5

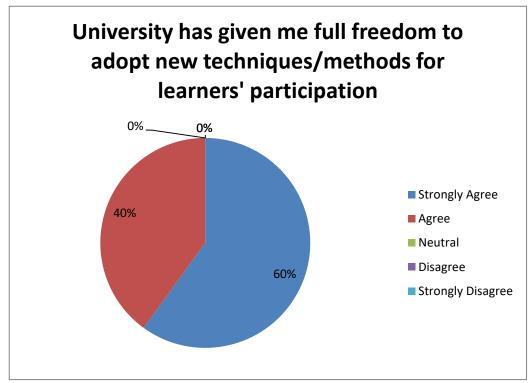


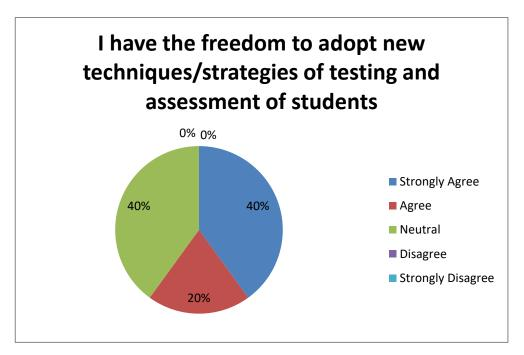


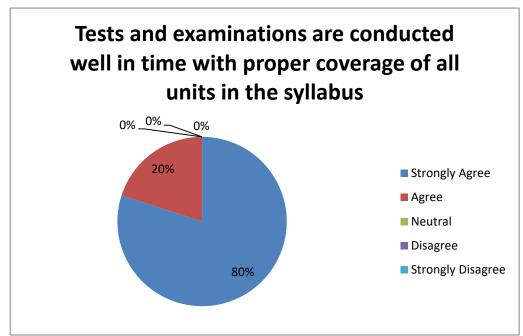


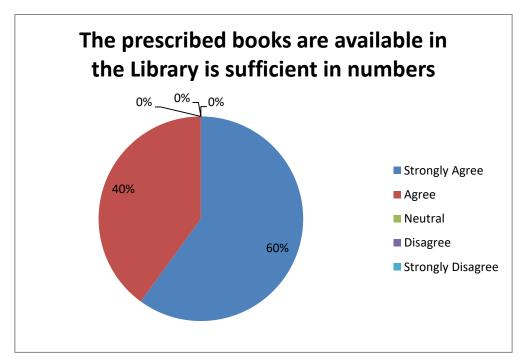


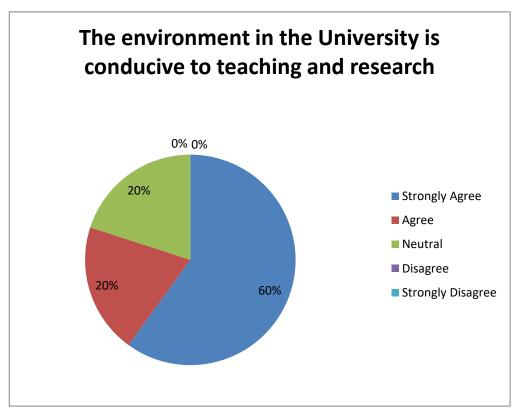


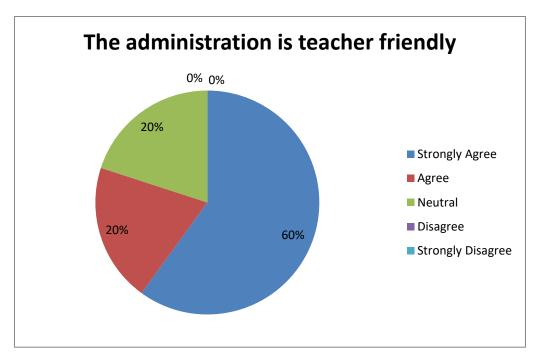


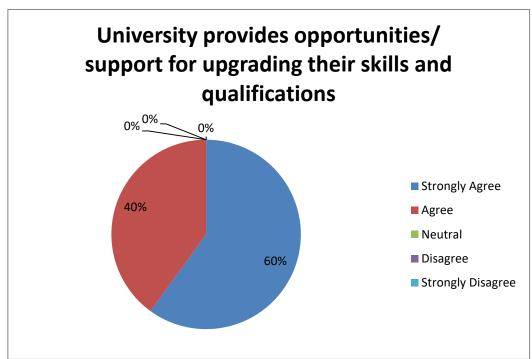


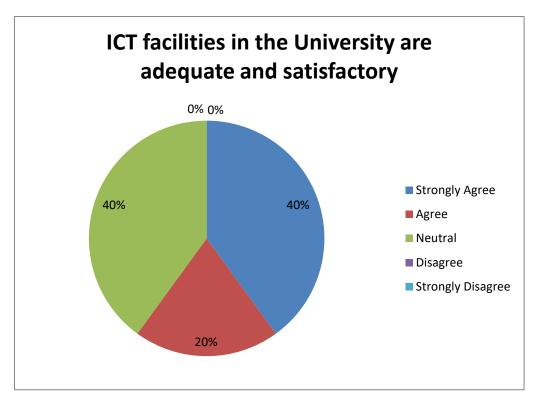


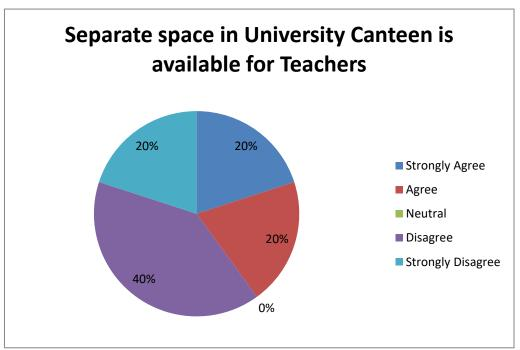


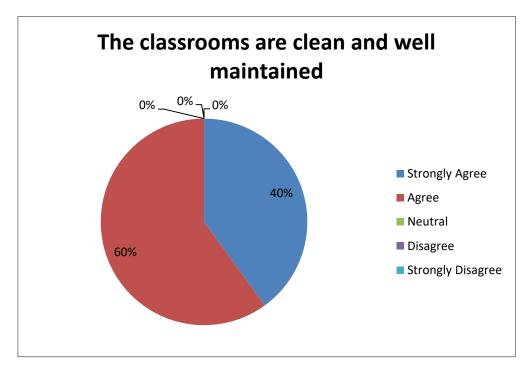







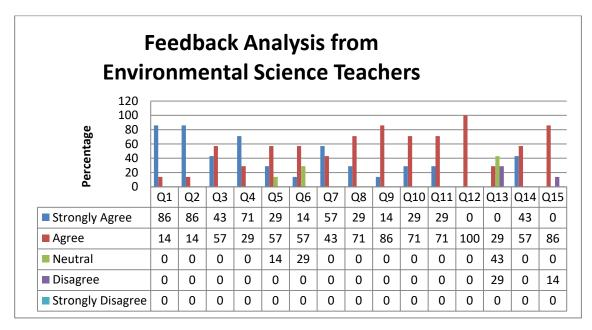


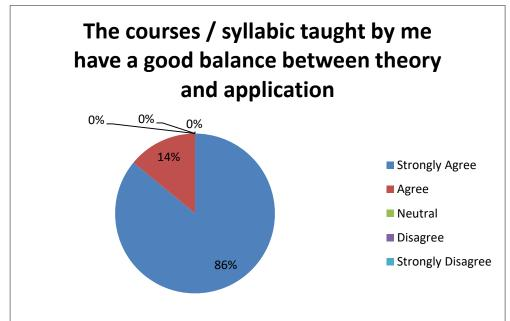


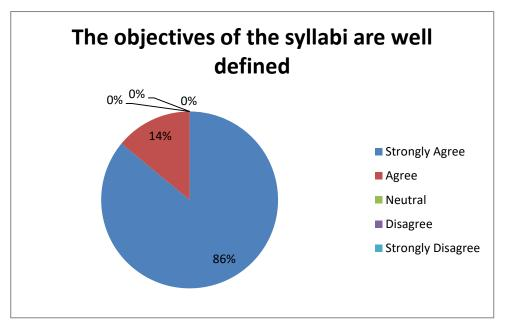


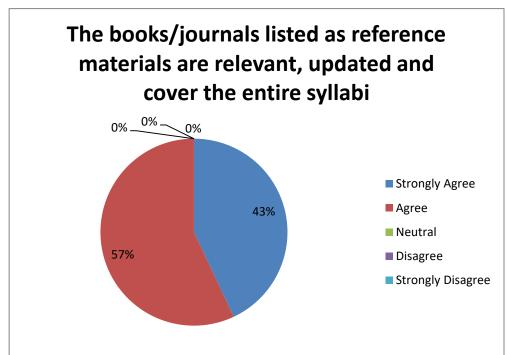


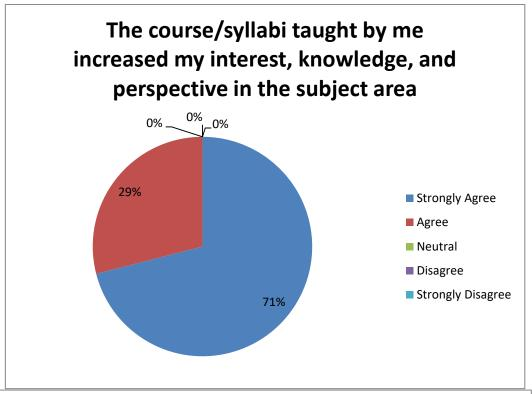
1.4.1 Teachers Feedback Form (Environmental science—year wise from (2019-2020)) Total Number of Teachers : 7

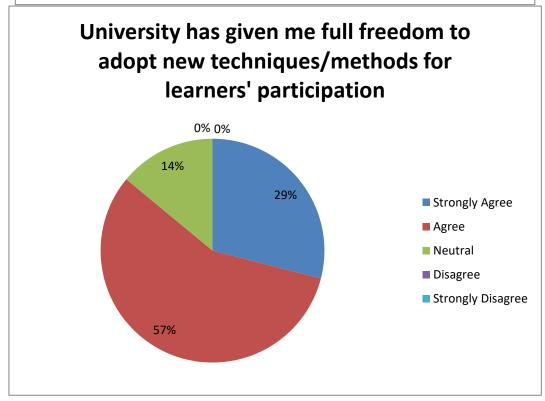


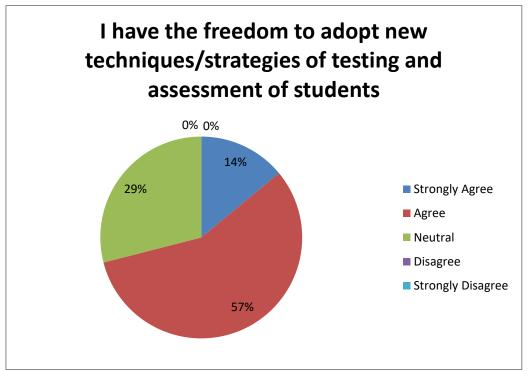


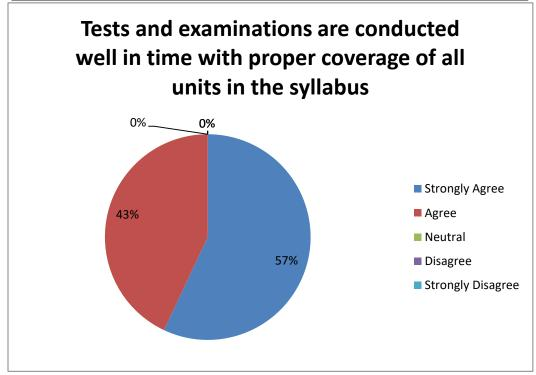


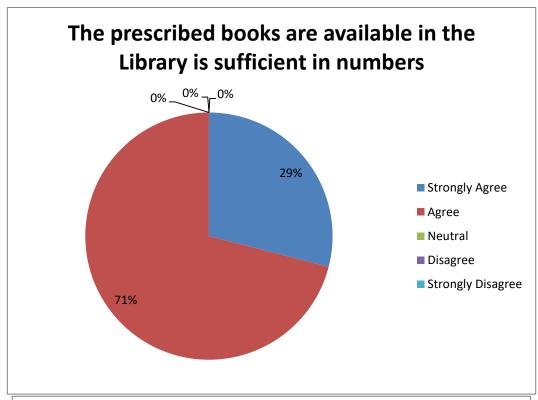


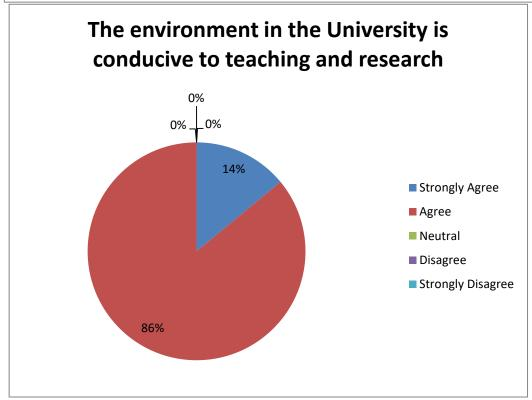


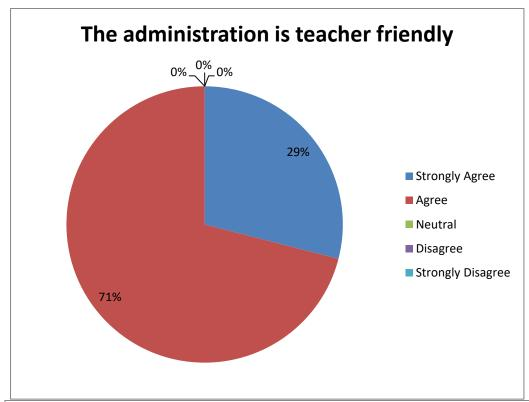


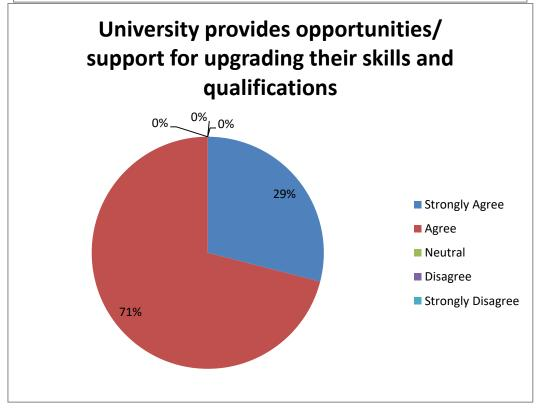


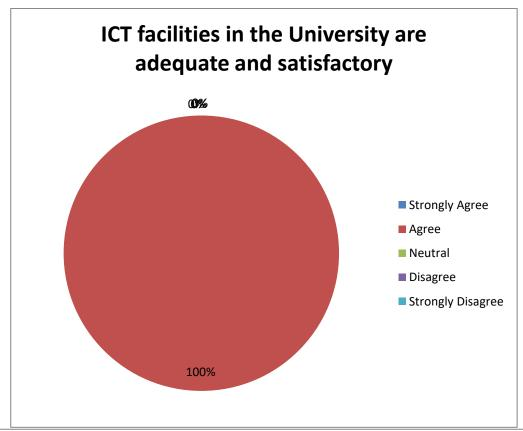


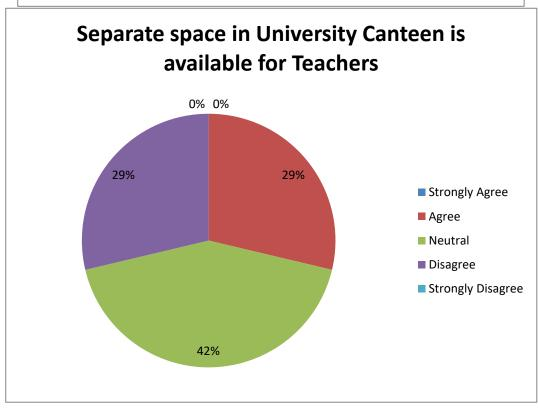


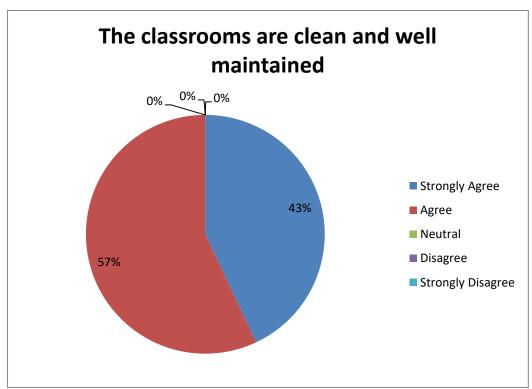







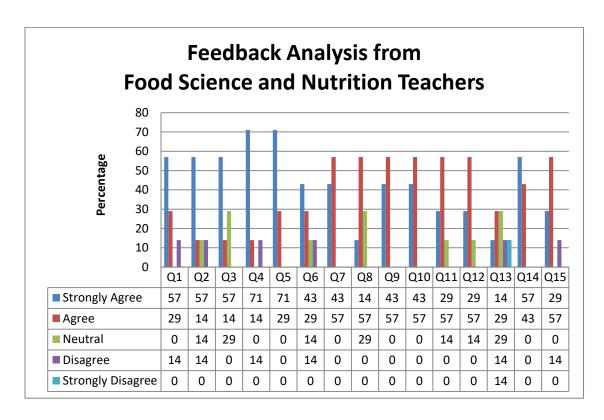


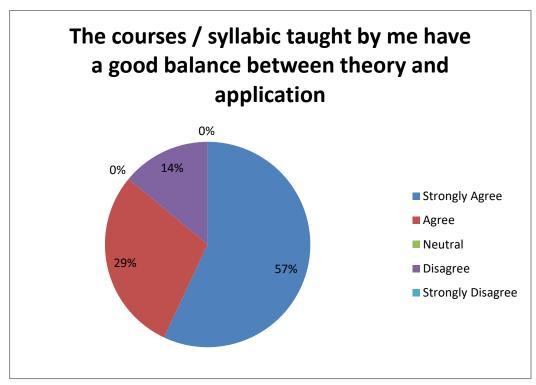


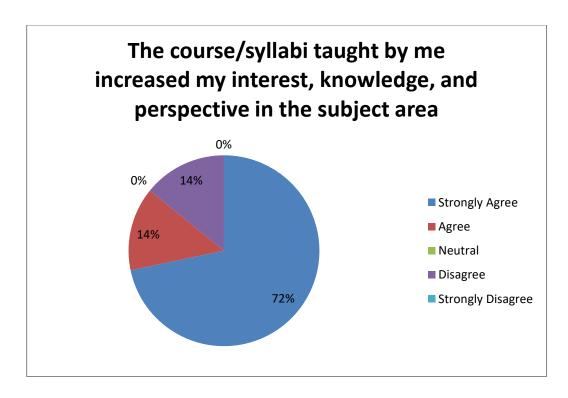


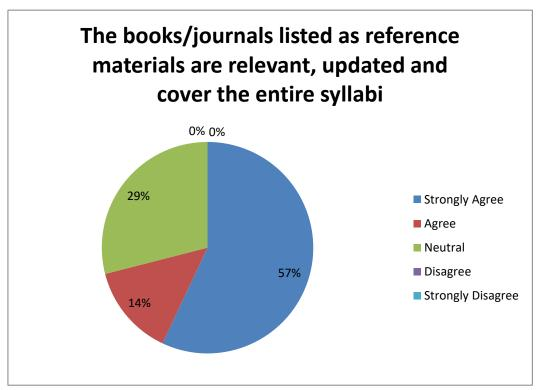


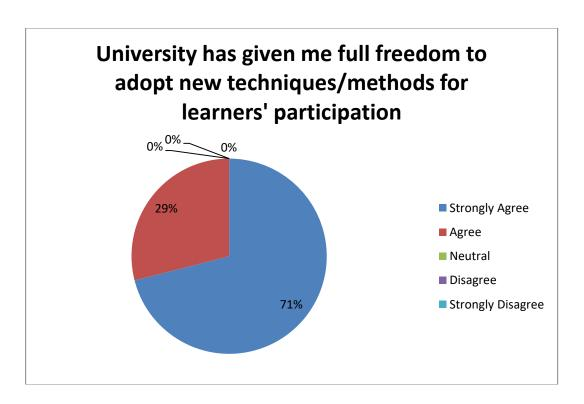
1.4.1 Teachers Feedback Form (Food Science and Nutrition—year wise from (2019-2020)) Total Number of Teachers: 7

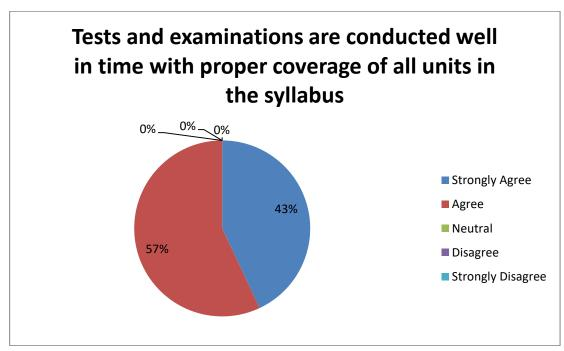


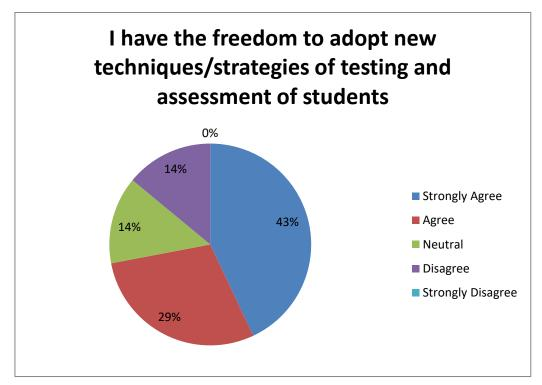


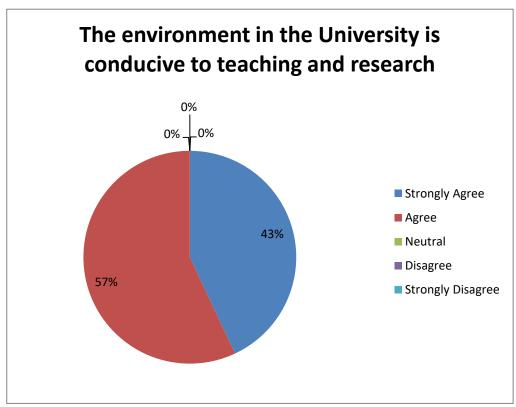


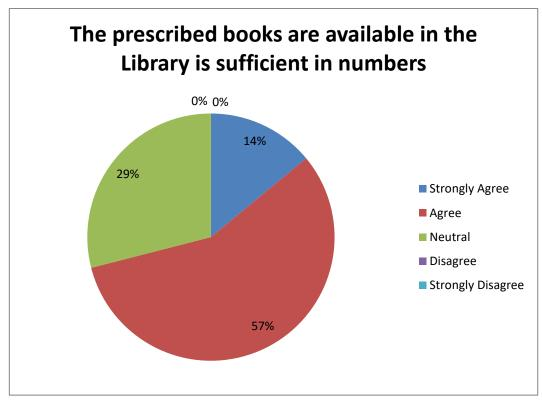


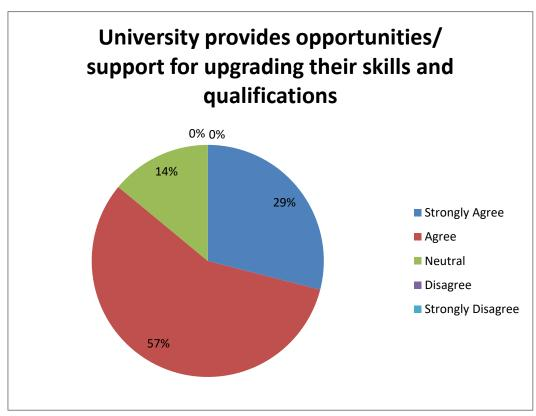


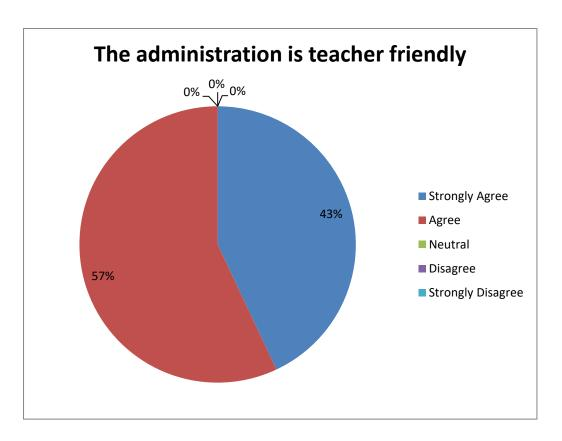


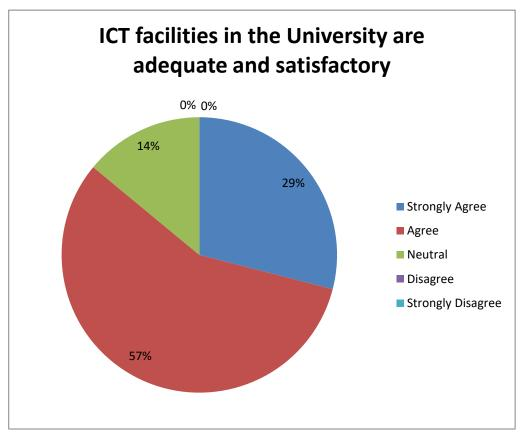


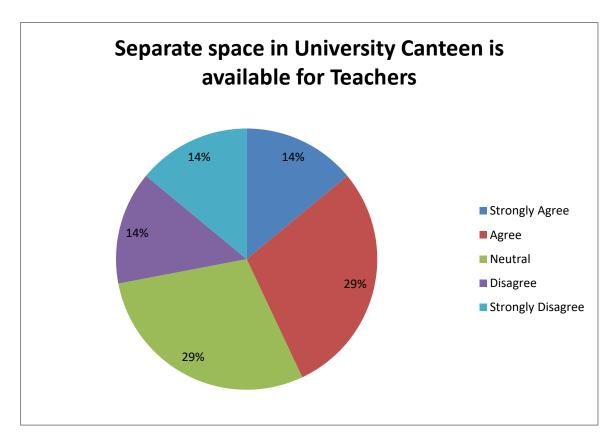


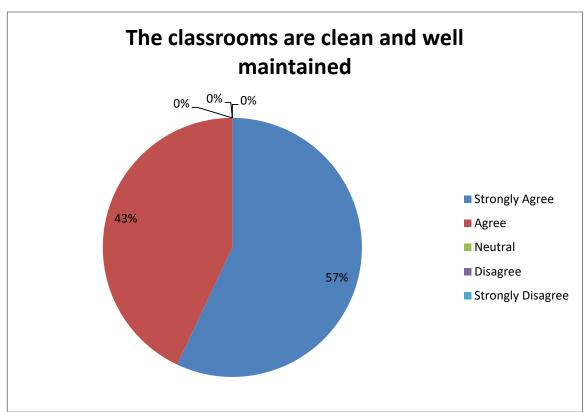


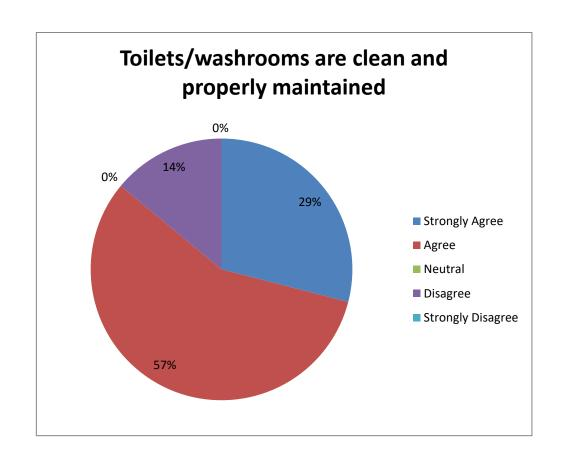




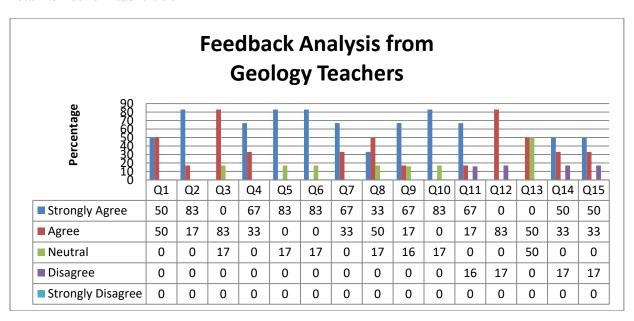


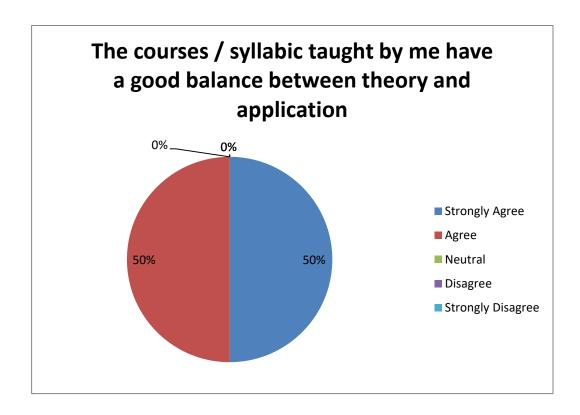


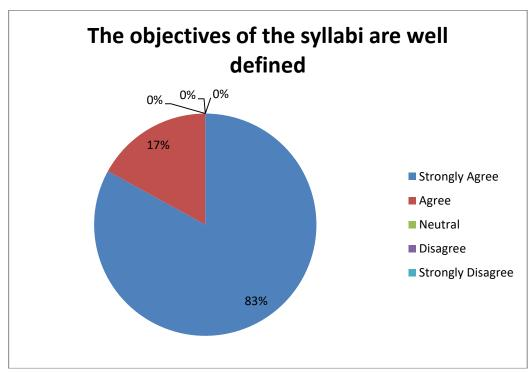


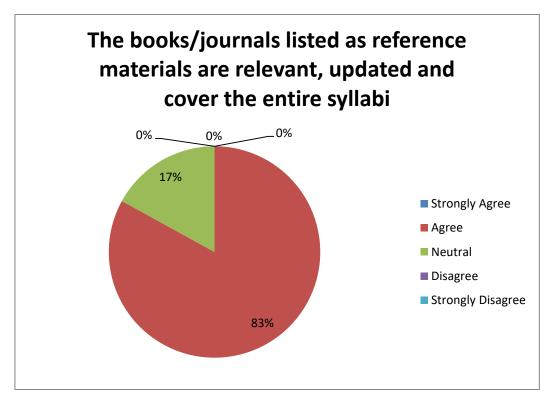


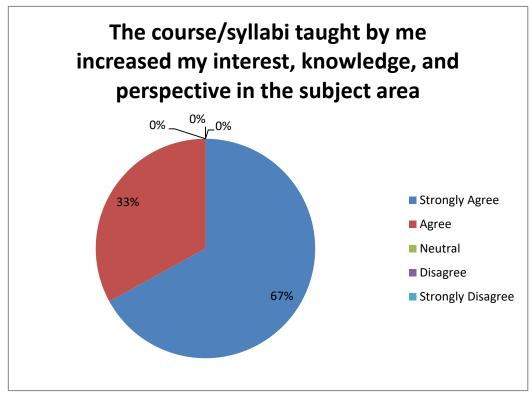
1.4.1 Teachers Feedback Form (Geology– year wise from (2019-2020)) Total Number of Teachers : 6

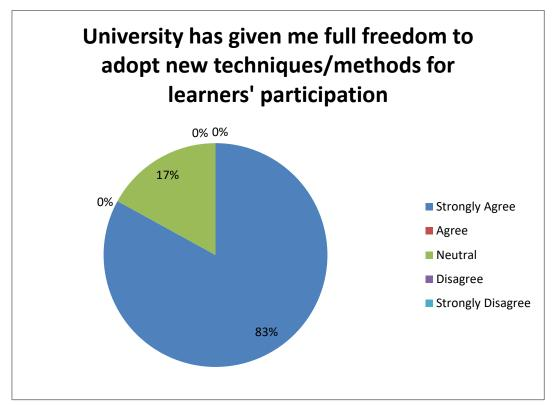


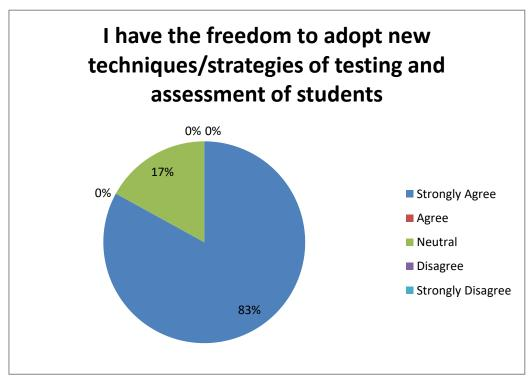


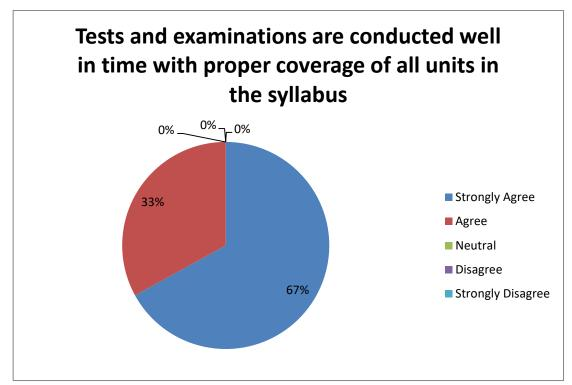


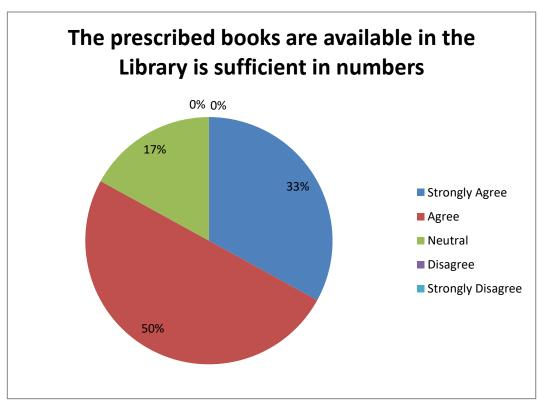


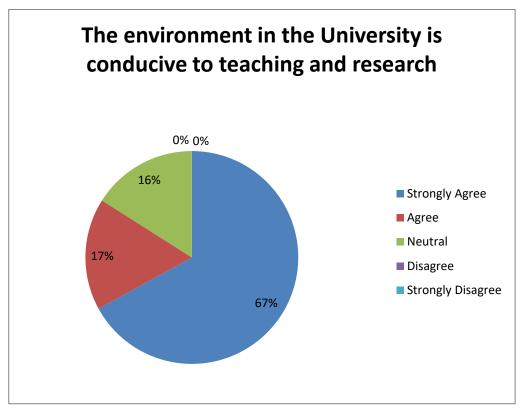


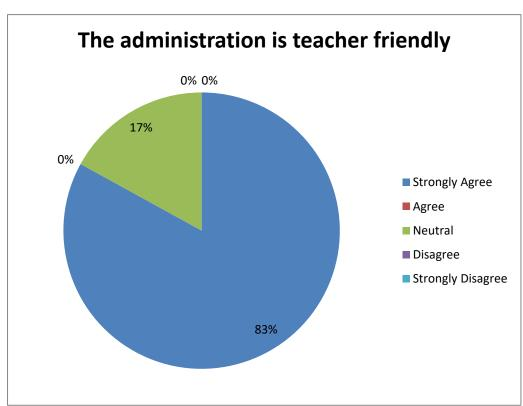


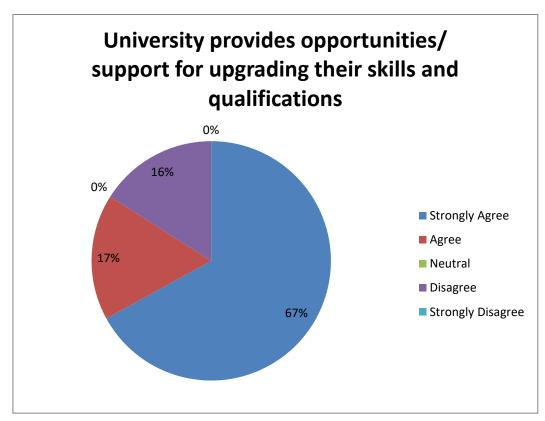


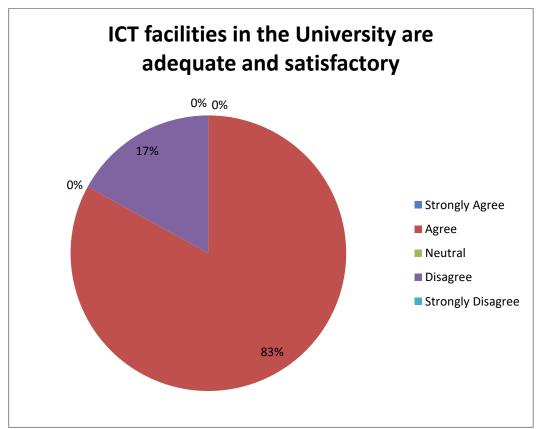


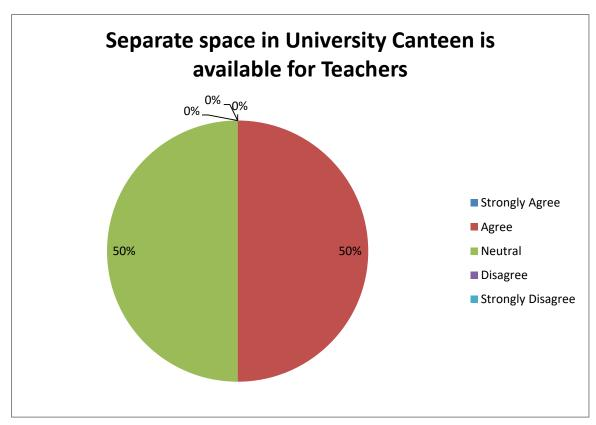


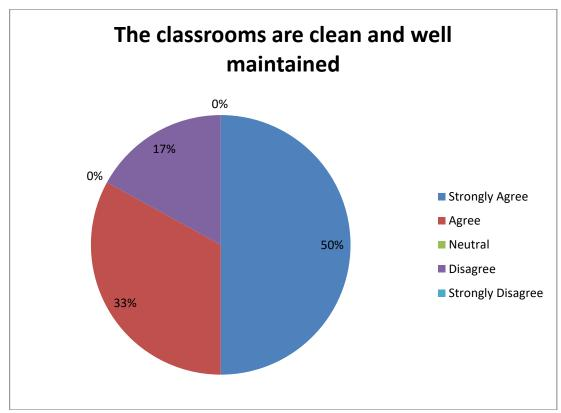


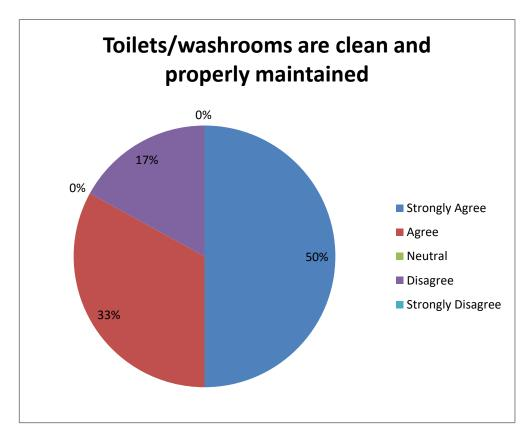




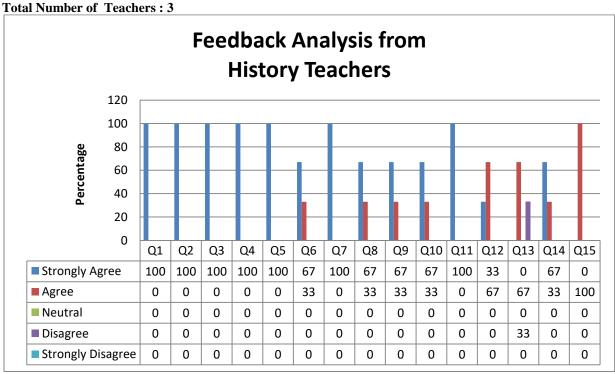


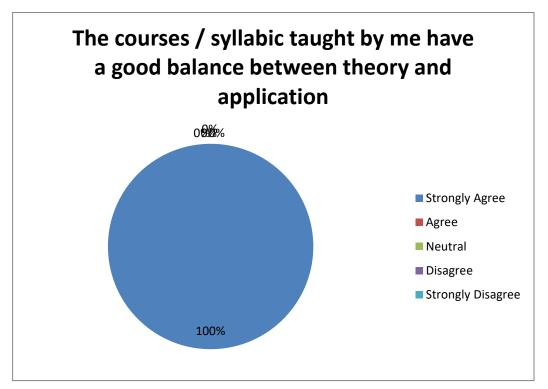


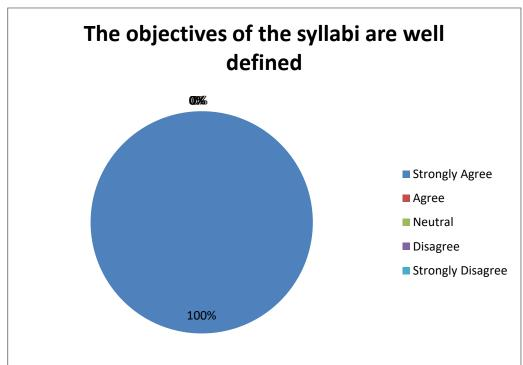


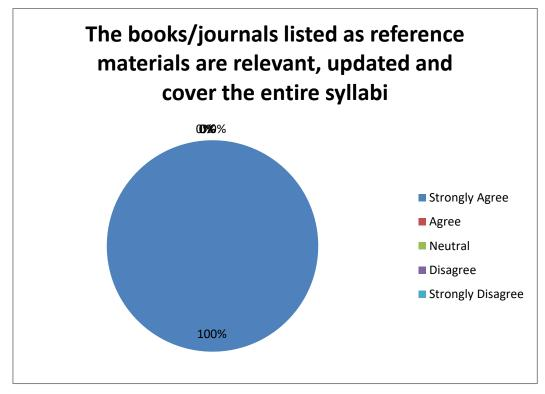


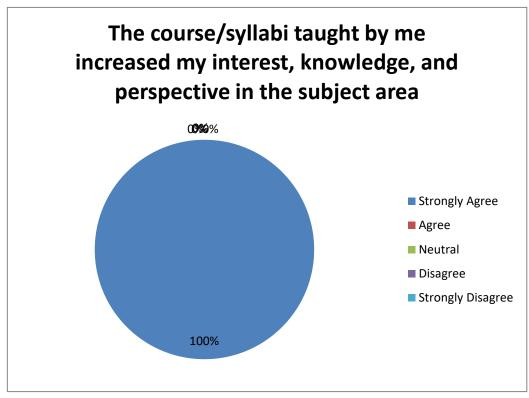
1.4.1 Teachers Feedback Form (History– year wise from (2019-2020))

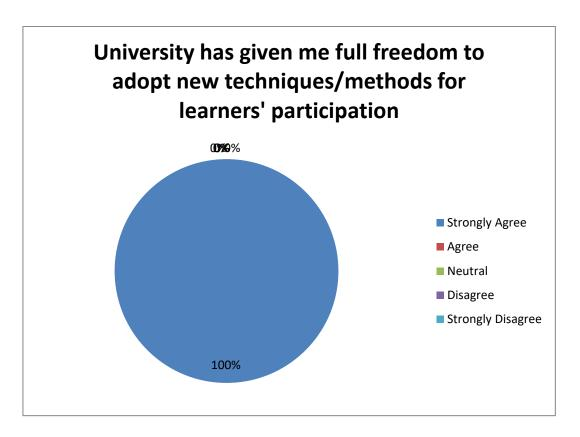


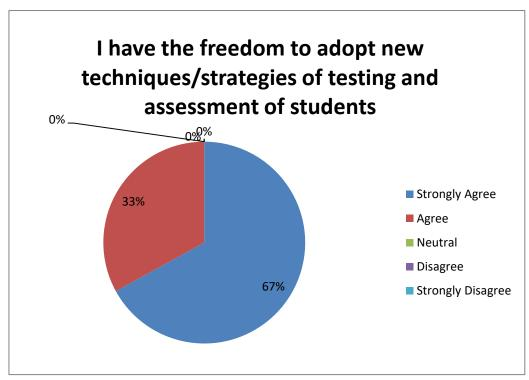


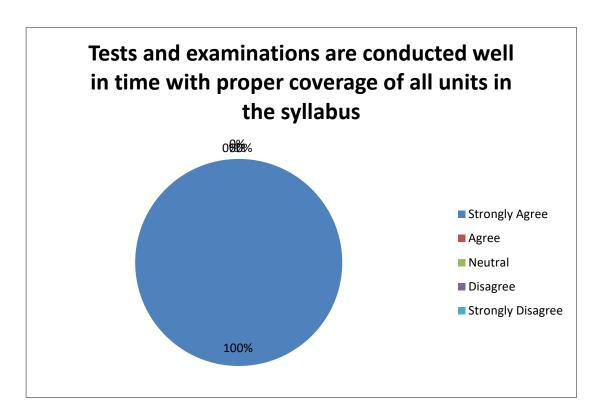


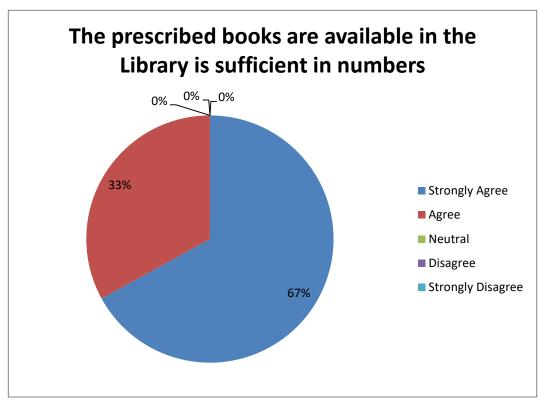


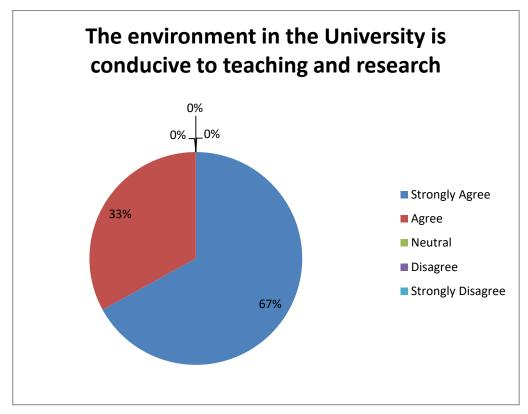


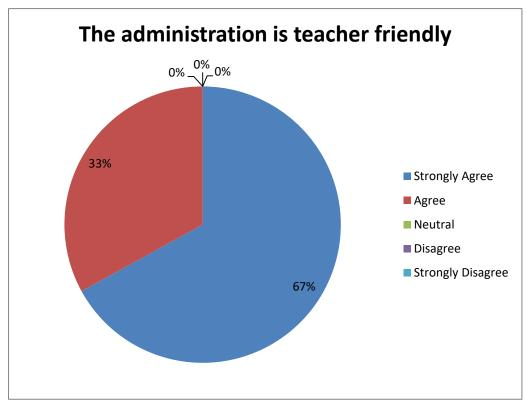


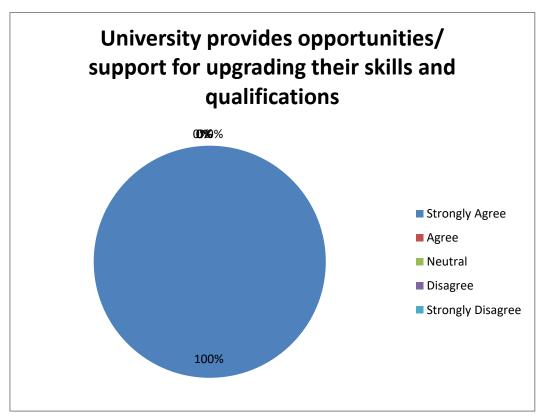


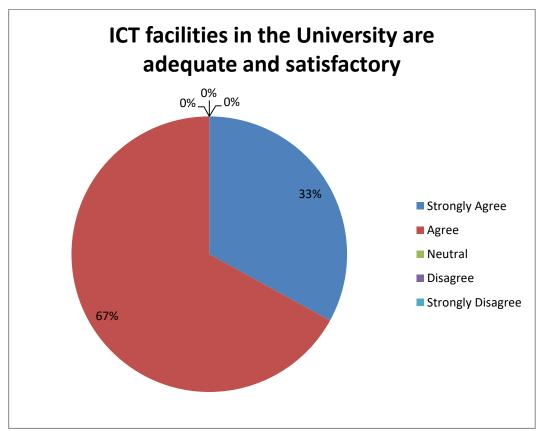


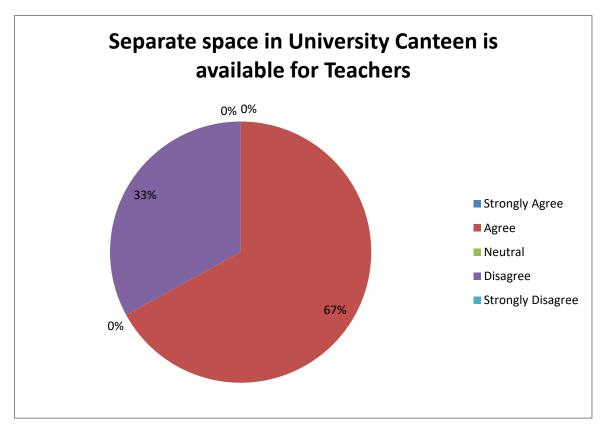


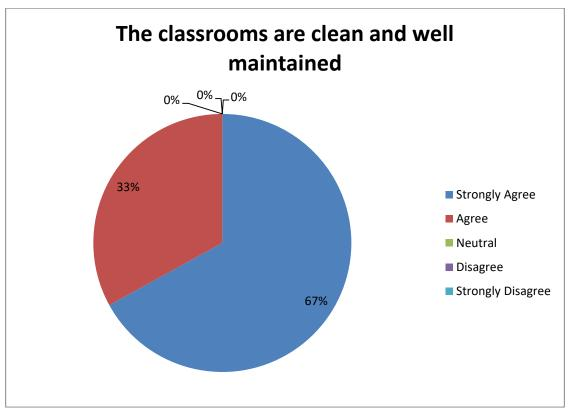




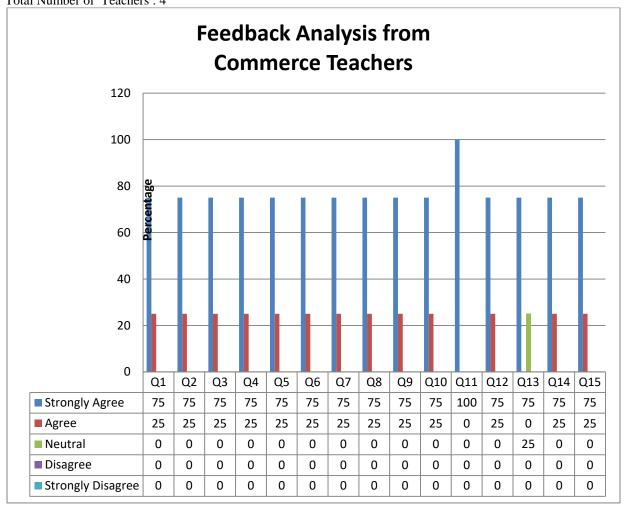


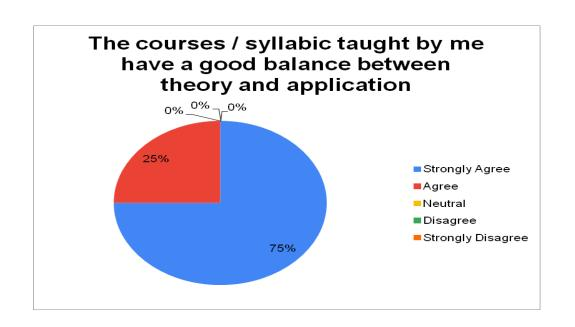


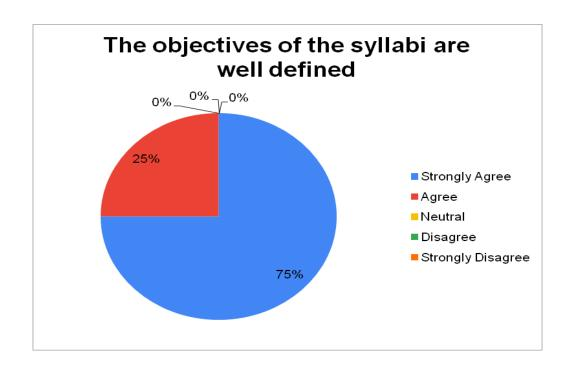


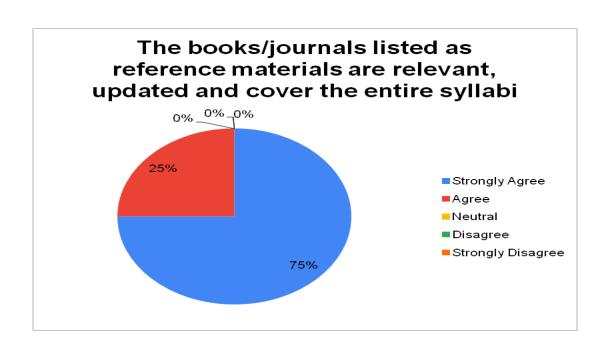


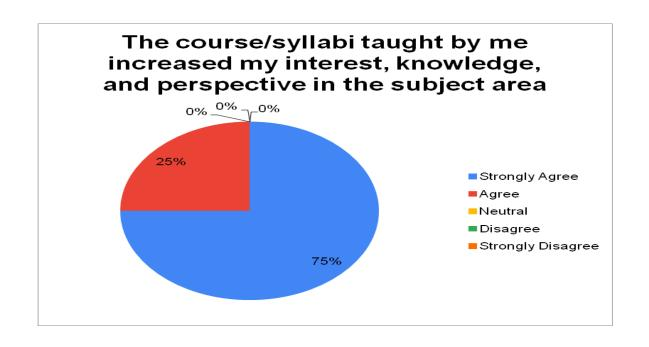
 $1.4.1\ Teachers\ Feedback\ Form\ (Commerce-\ year\ wise\ from\ (2019-2020))$  Total Number of Teachers : 4

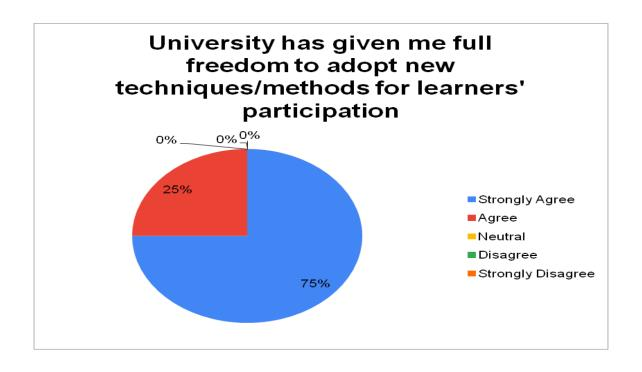


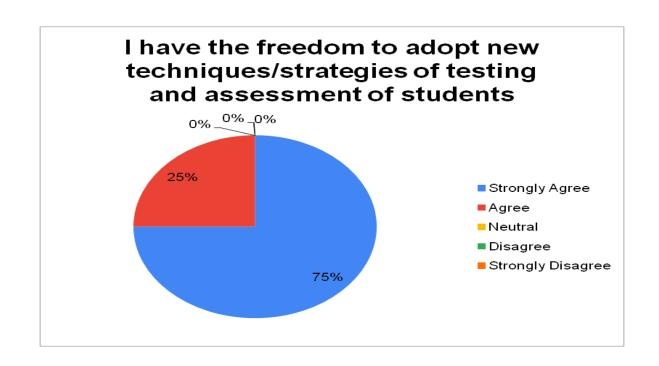


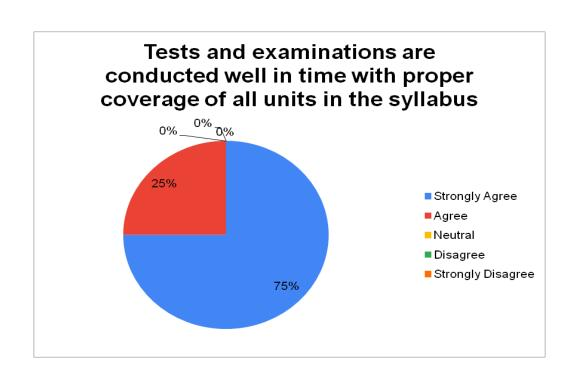


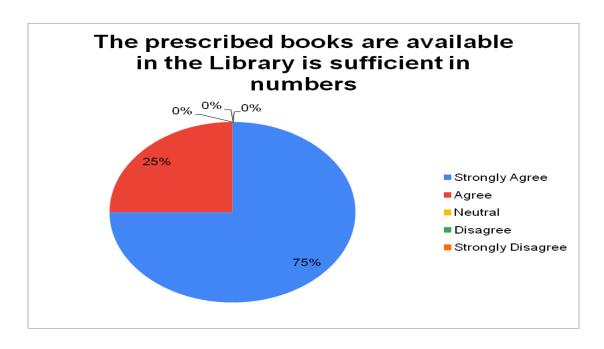


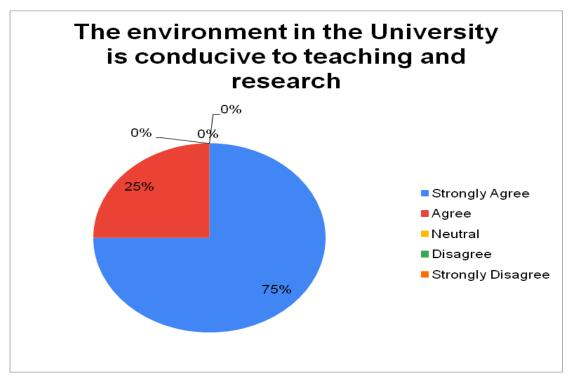


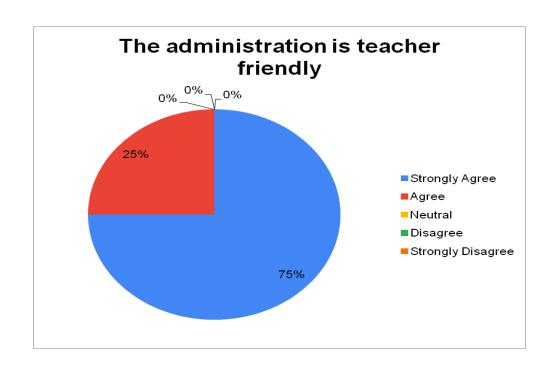


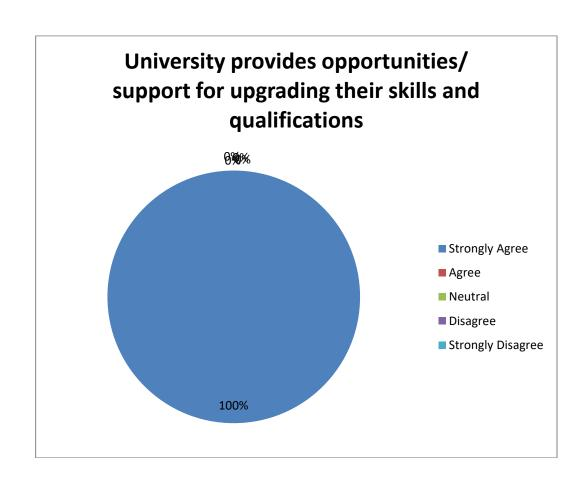


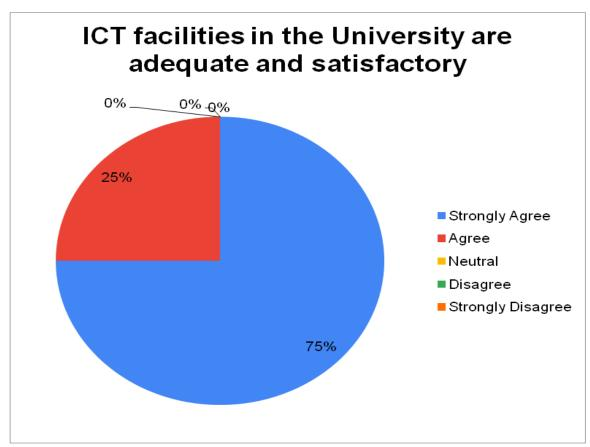


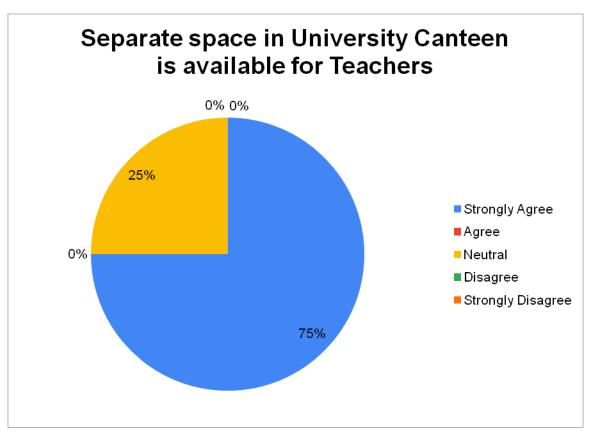


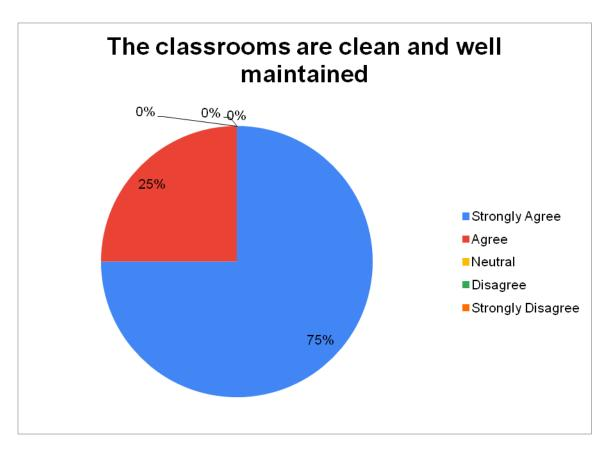


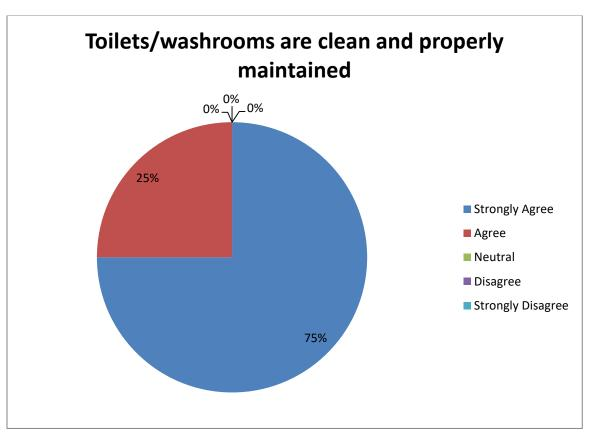




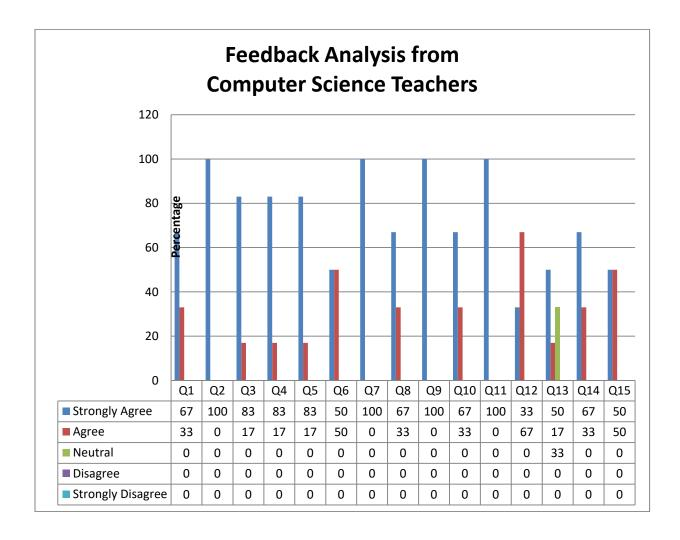


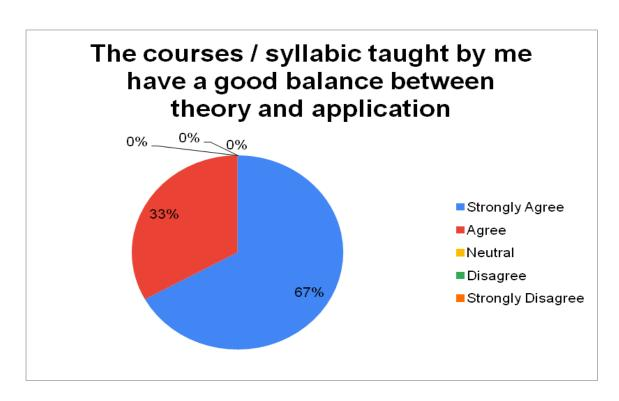


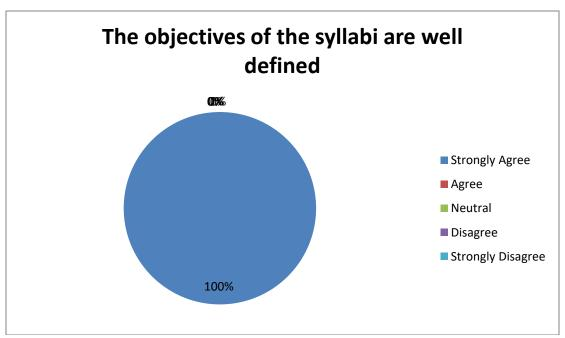


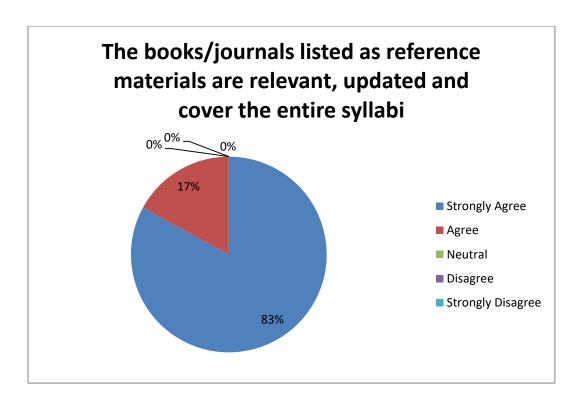


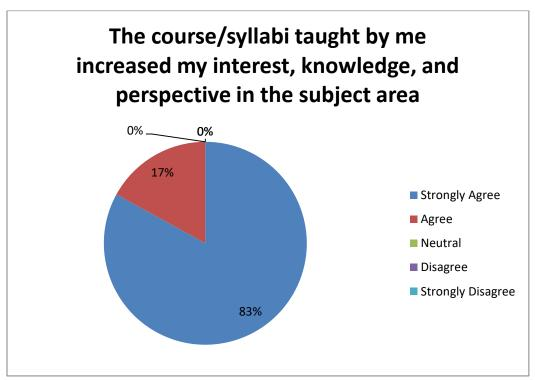
1.4.2 Teachers Feedback Form (Computer– year wise from (2019-2020)) Total Number of Teachers : 6

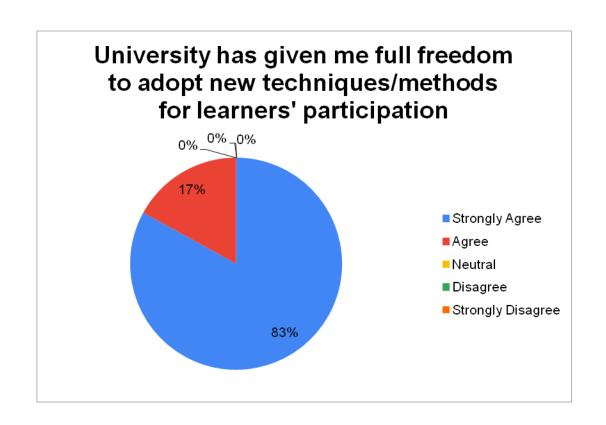


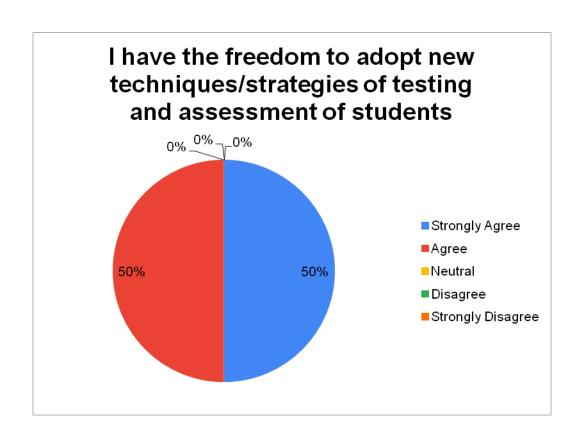


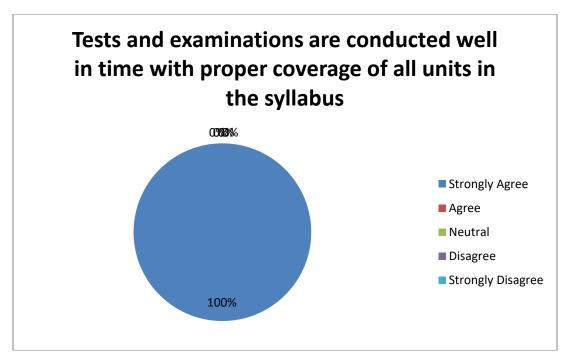


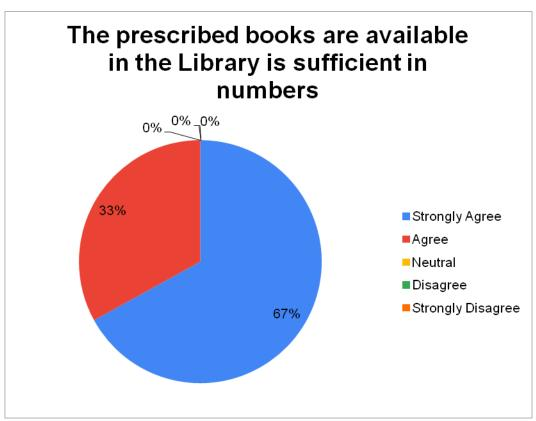


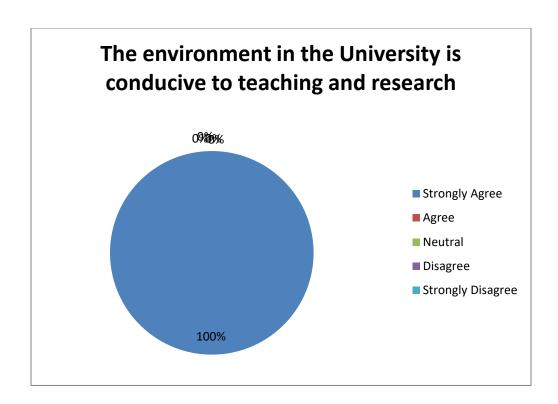


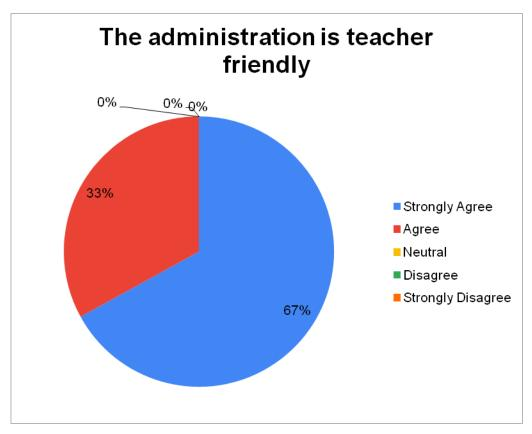


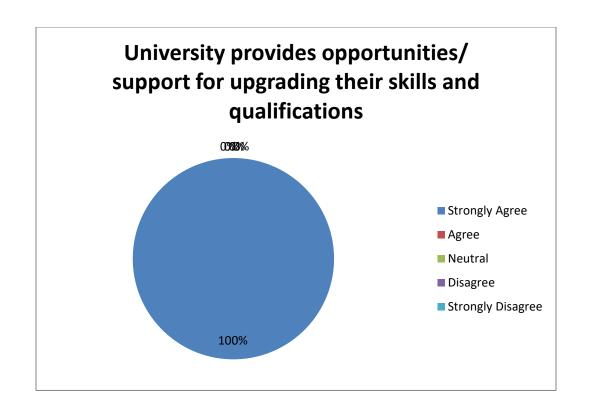


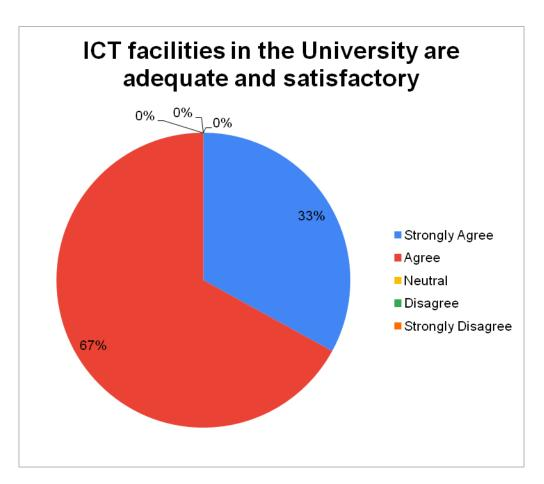


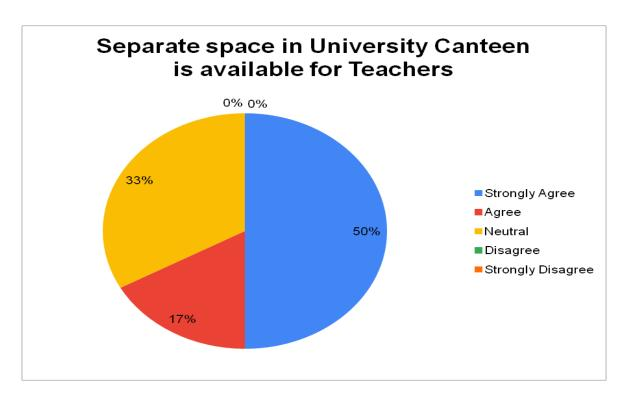


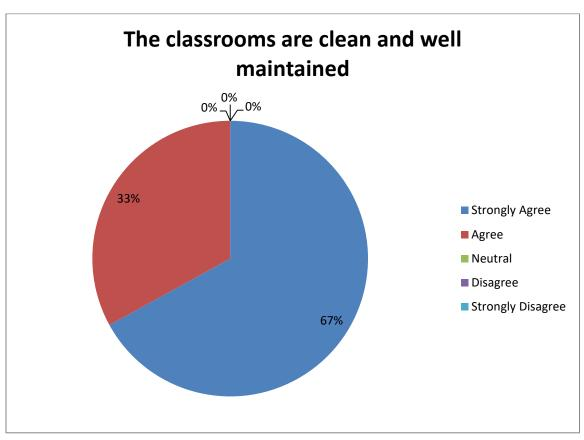


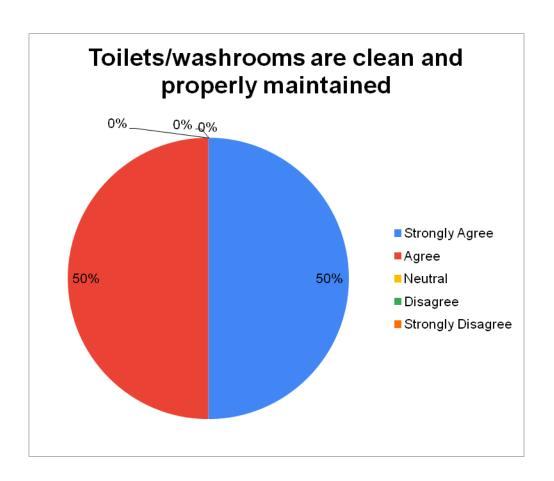




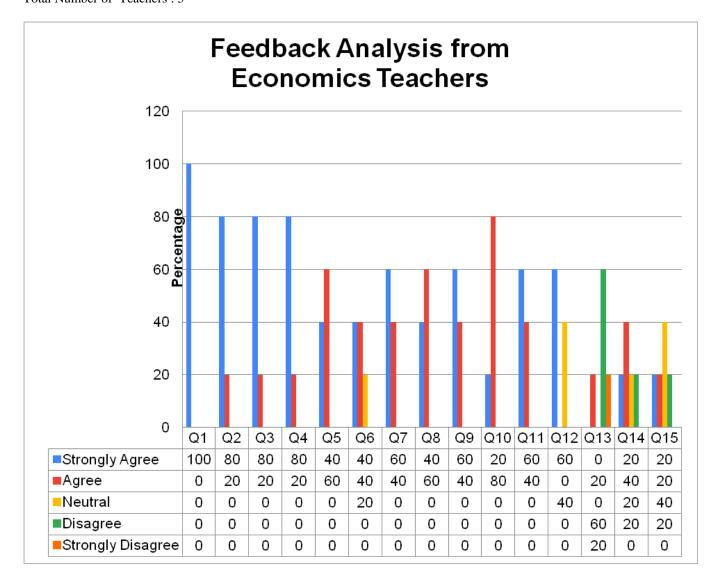


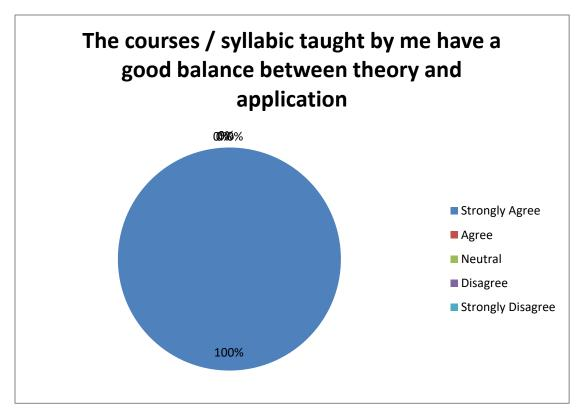


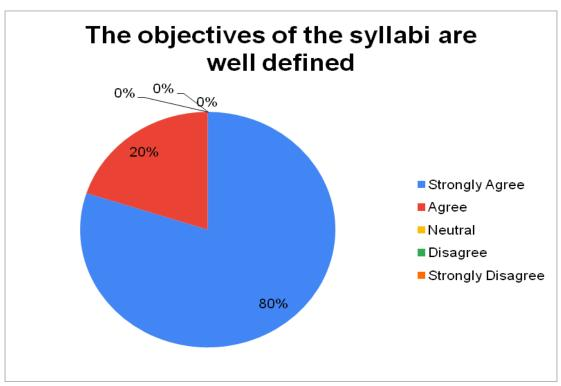


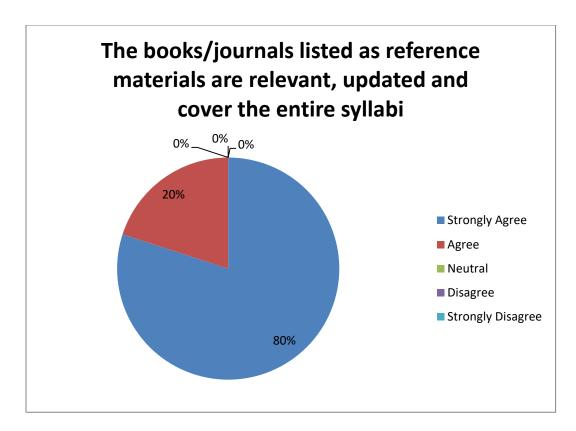


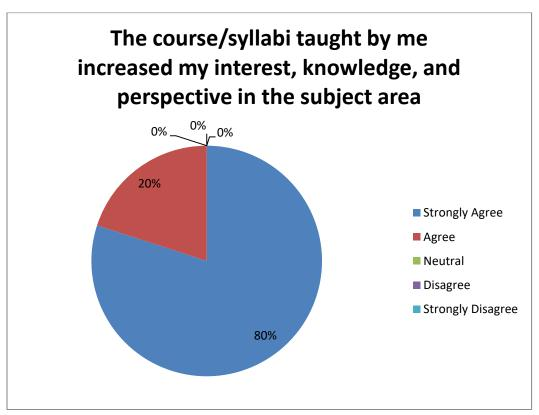
1.4.3 Teachers Feedback Form (Economics—year wise from (2019-2020)) Total Number of Teachers : 5

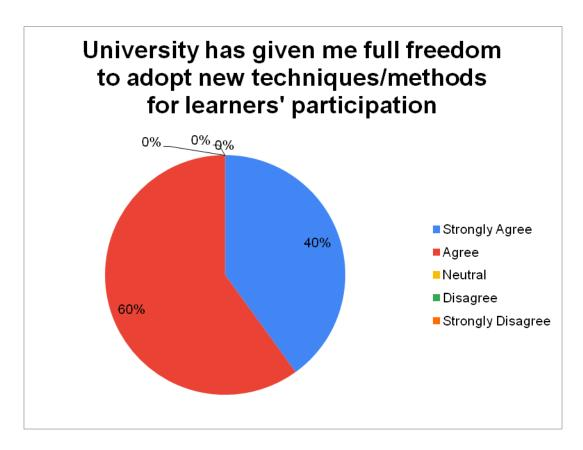


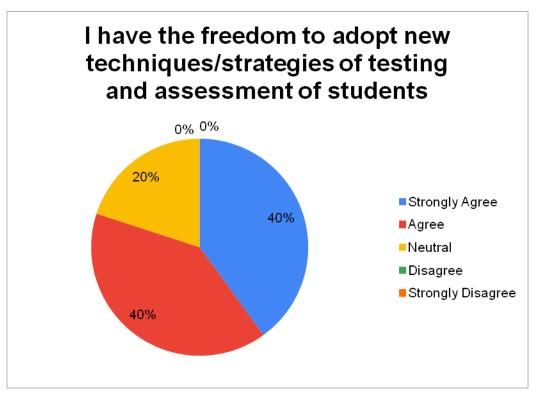


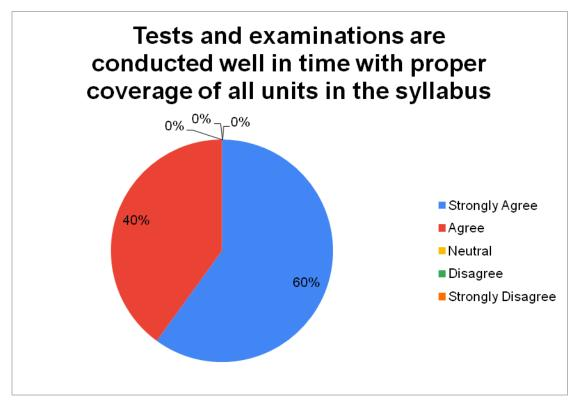


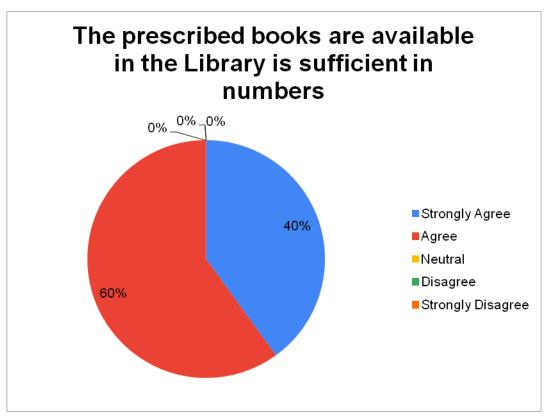


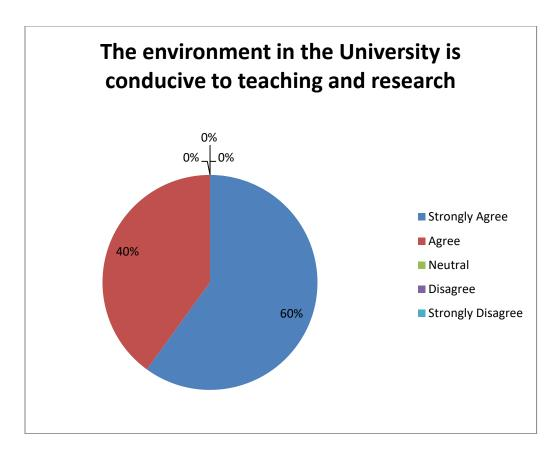


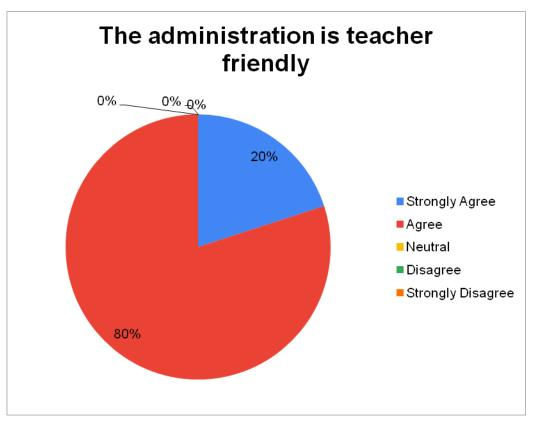


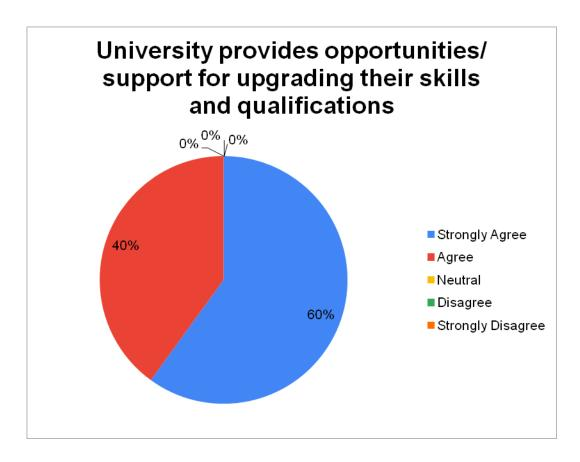


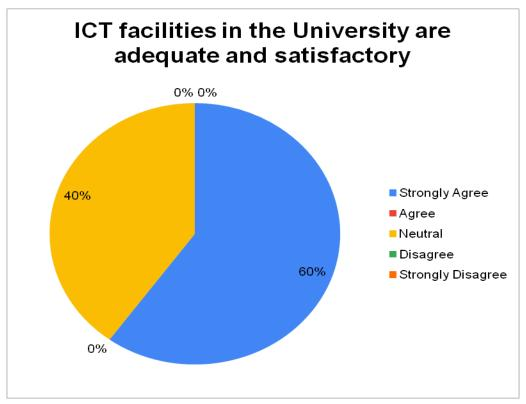


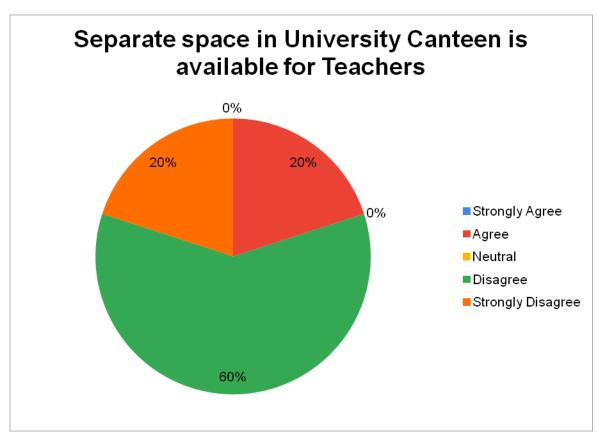


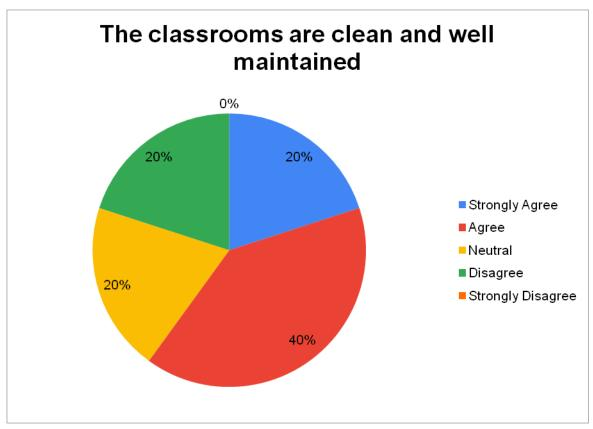


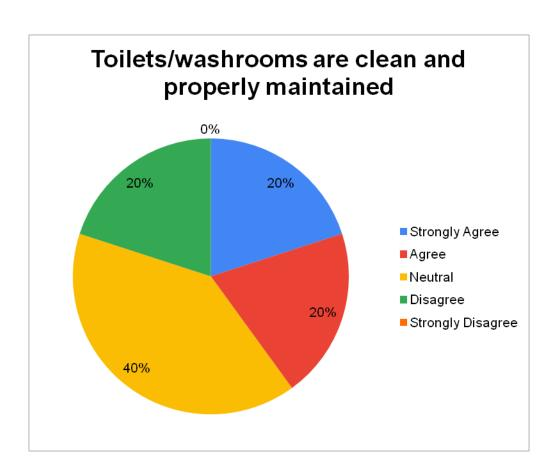




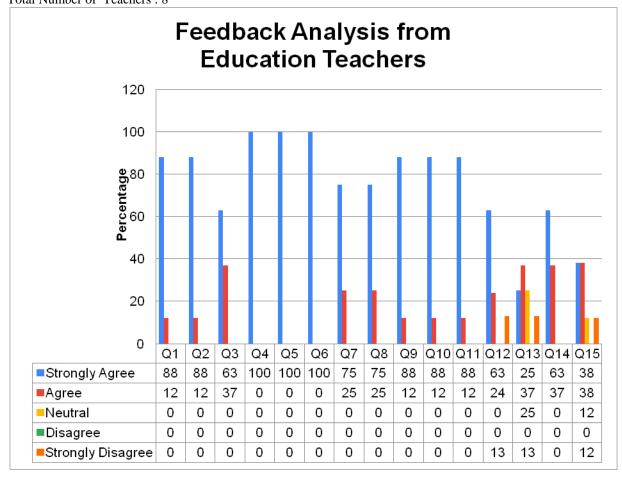


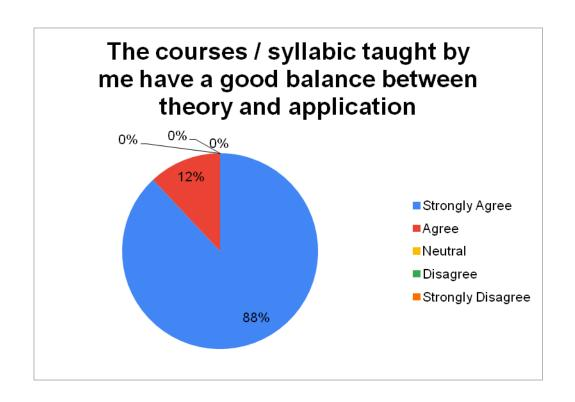


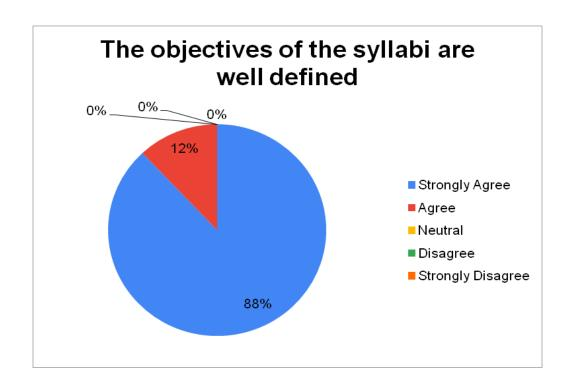


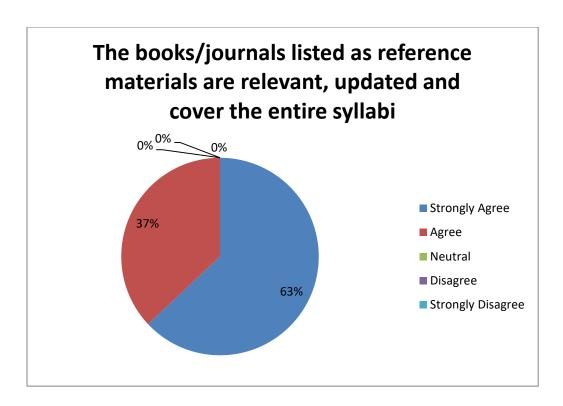


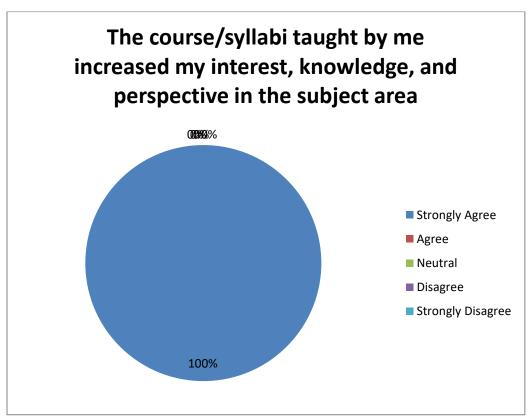
1.4.4 Teachers Feedback Form (Education—year wise from (2019-2020)) Total Number of Teachers : 8

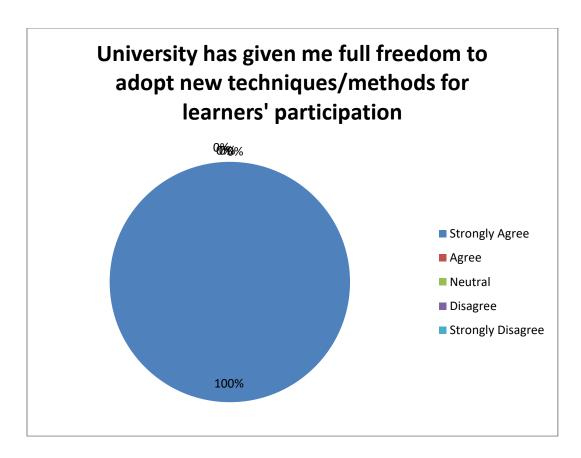


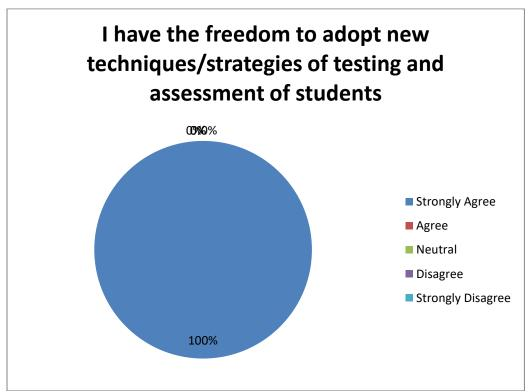


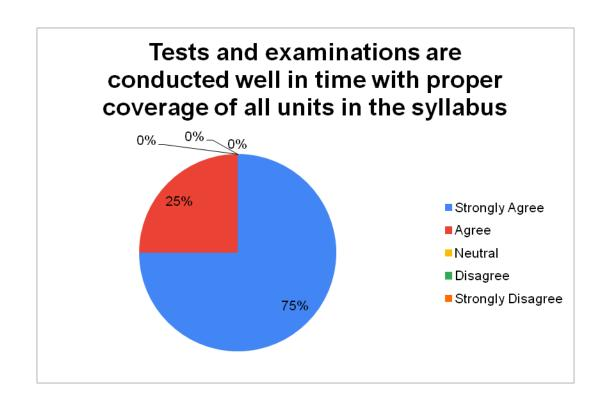


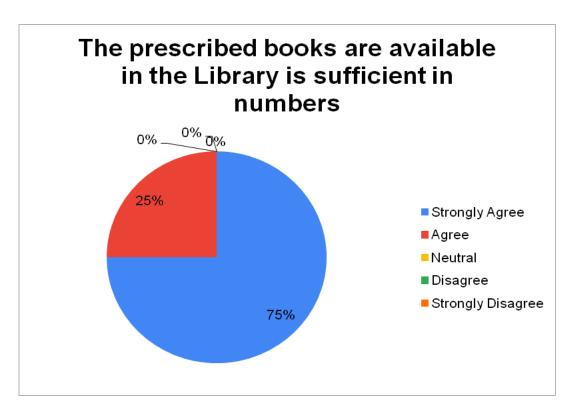


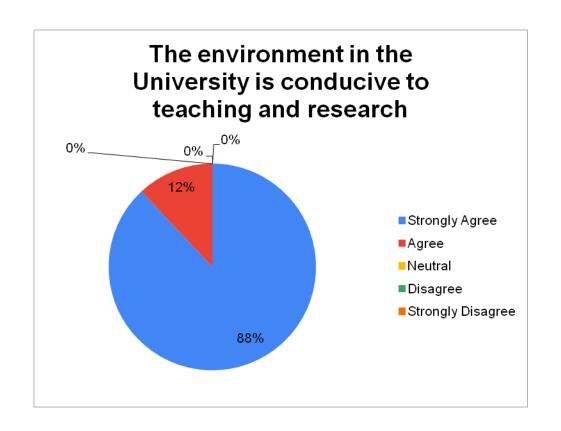


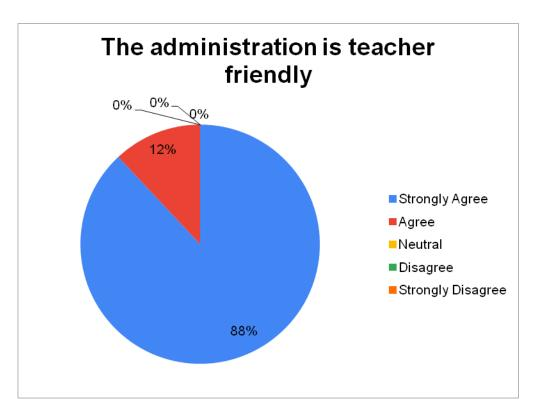


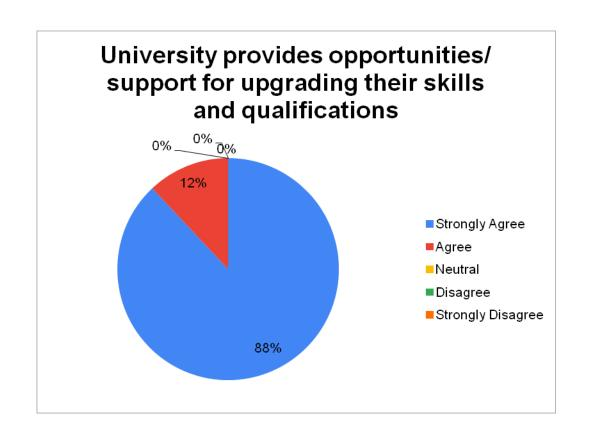


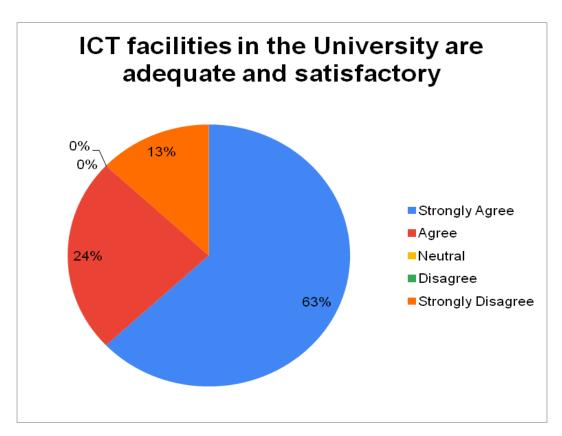


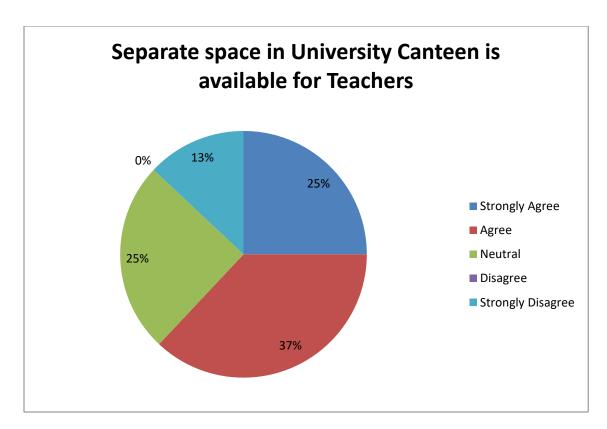


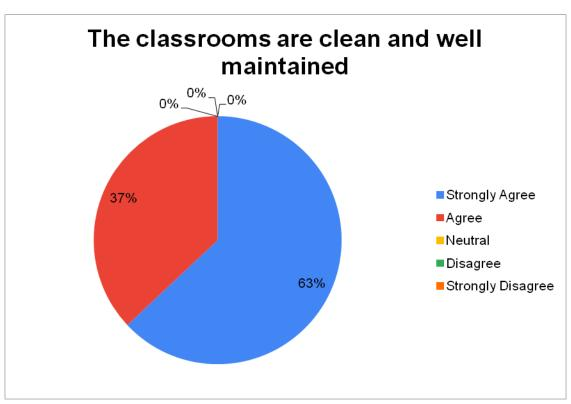


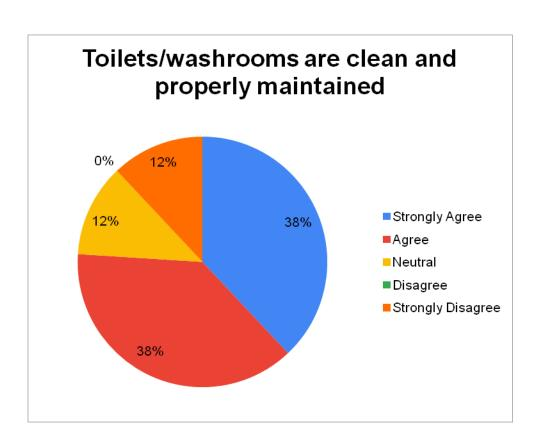




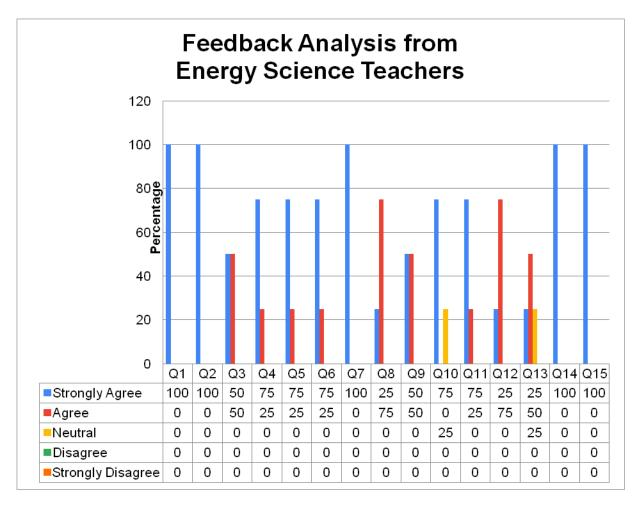


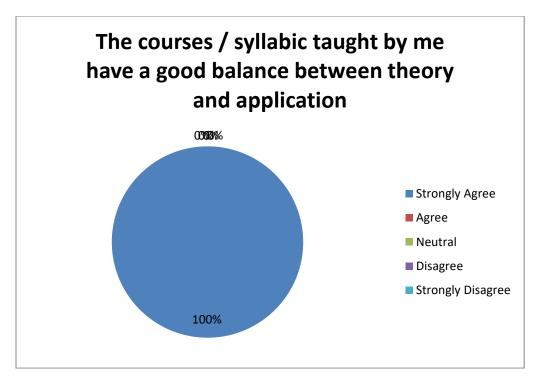


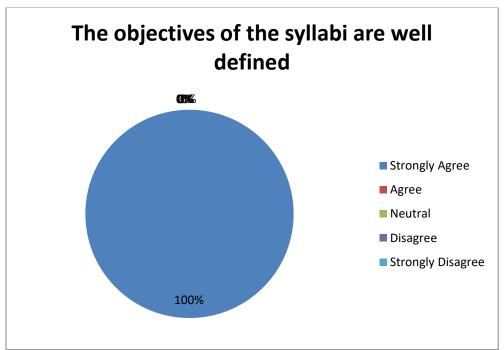


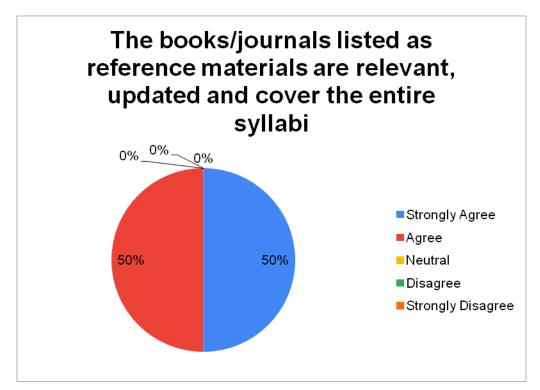


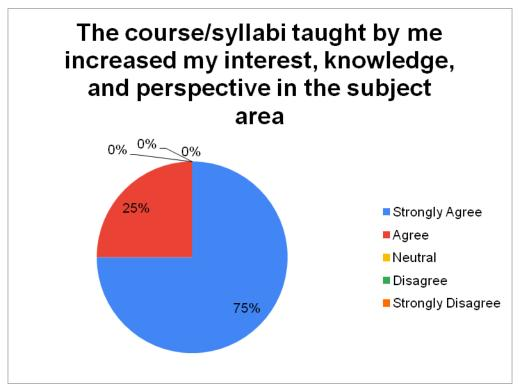
1.4.5 Teachers Feedback Form (Energy Science– year wise from (2019-2020)) Total Number of Teachers : 4

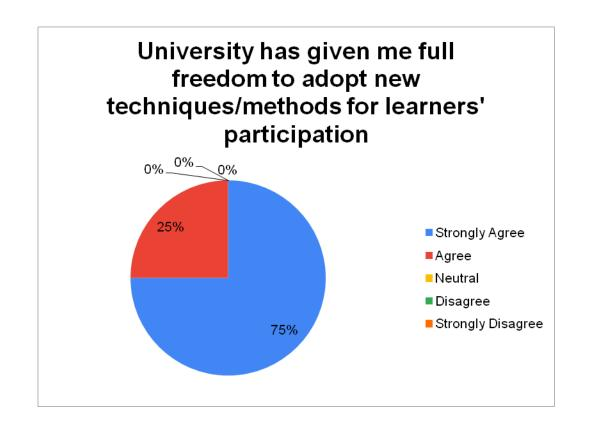


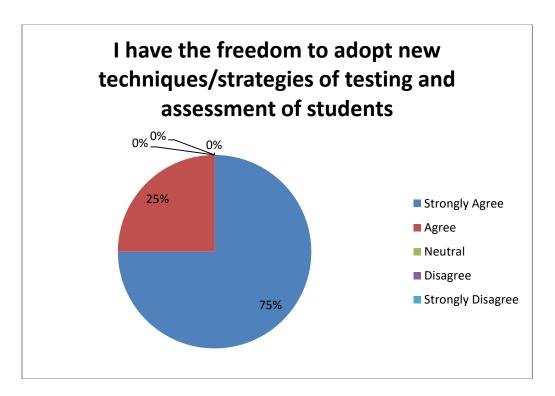


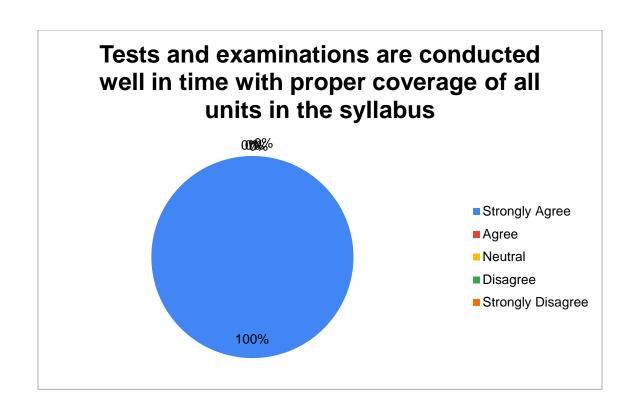


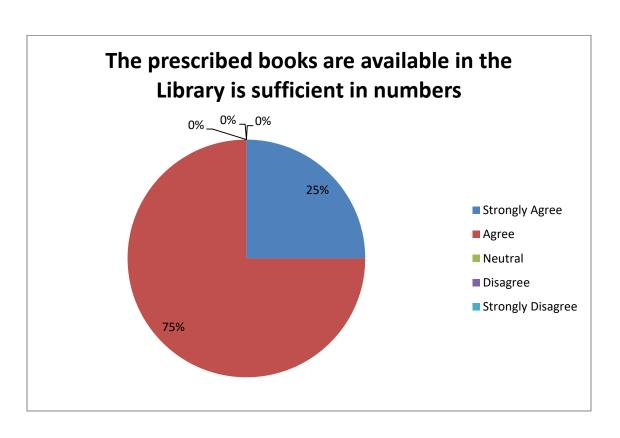


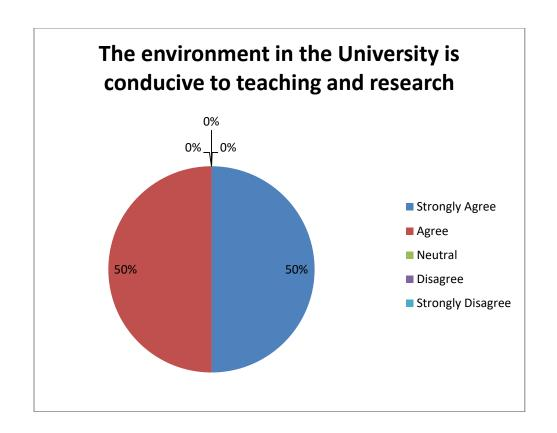


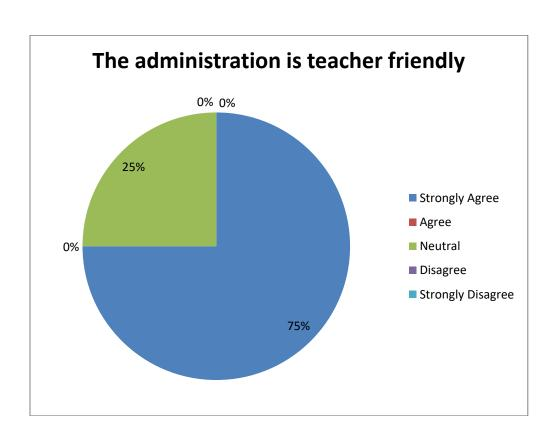


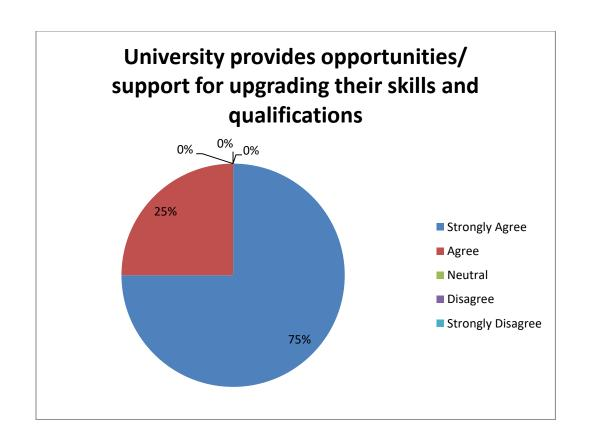


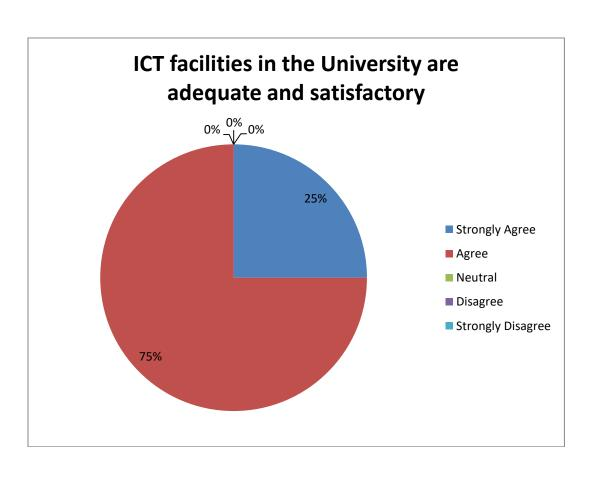


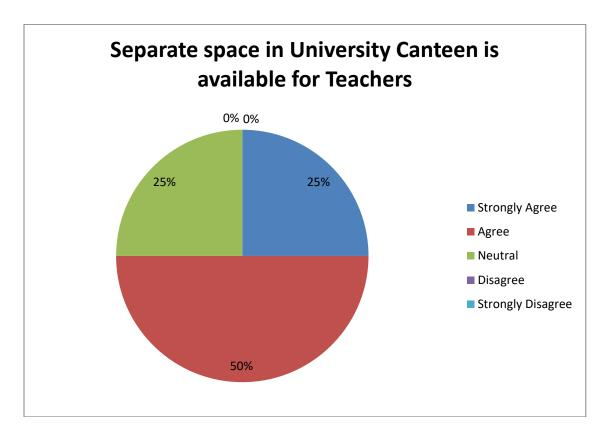


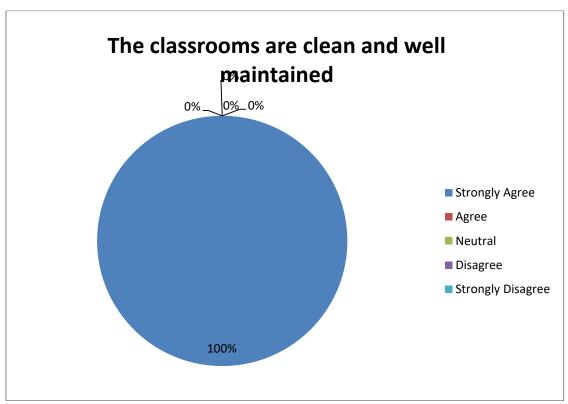







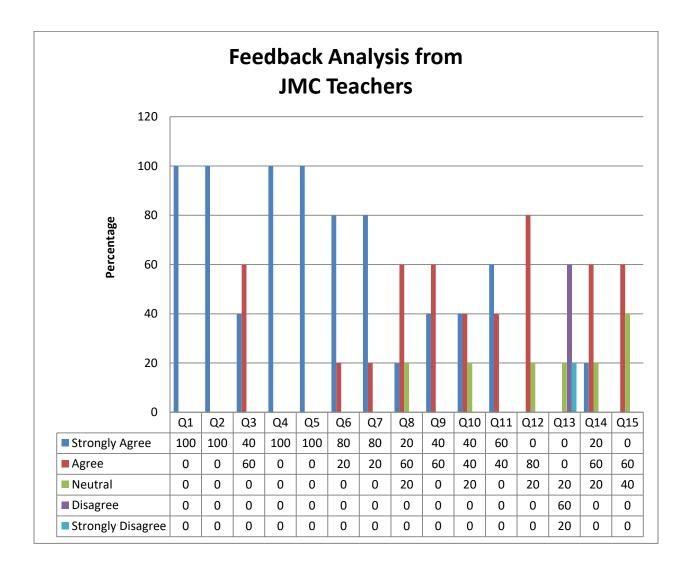


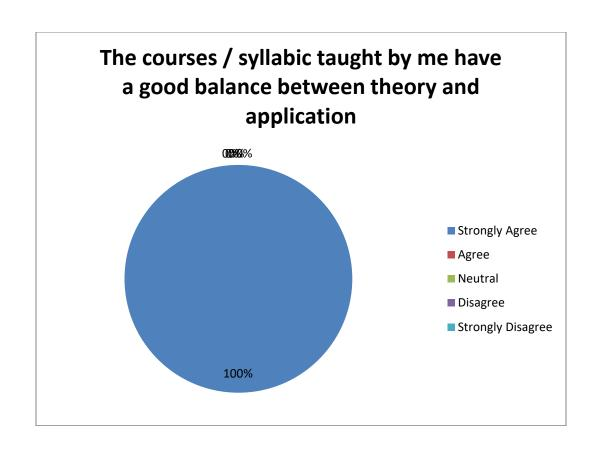


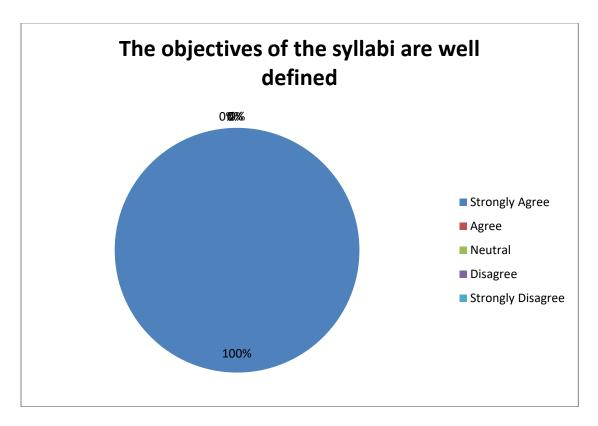


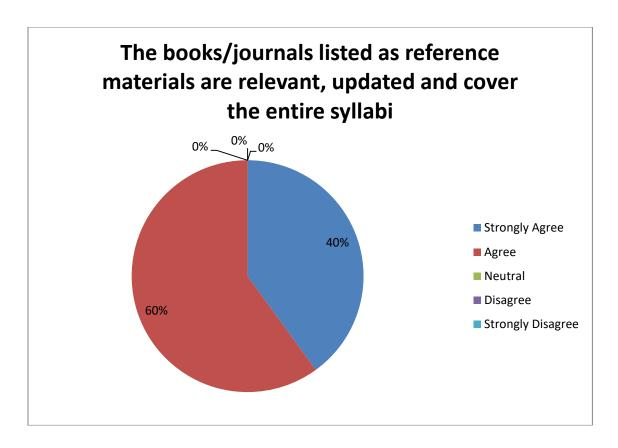


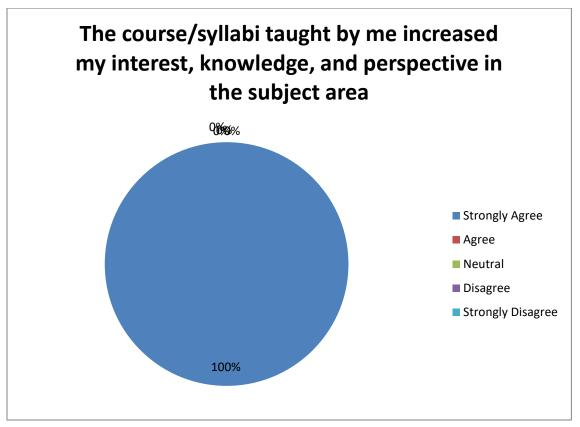
1.4.6 Teachers Feedback Form (Journalism and Mass Communication – year wise from (2019-2020)) Total Number of Teachers : 5

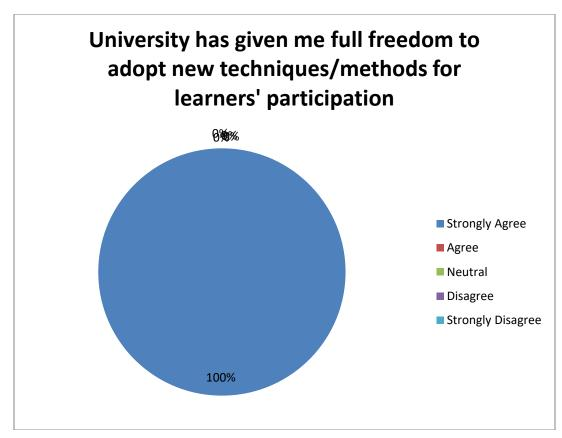


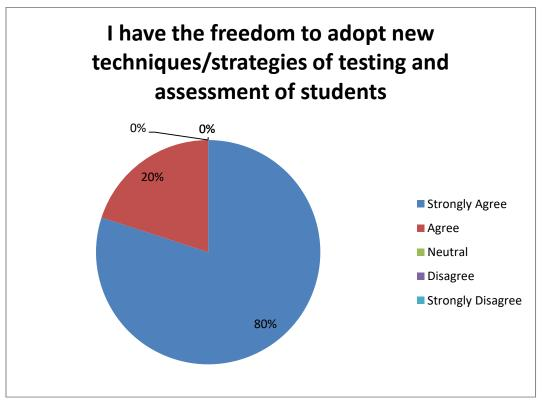


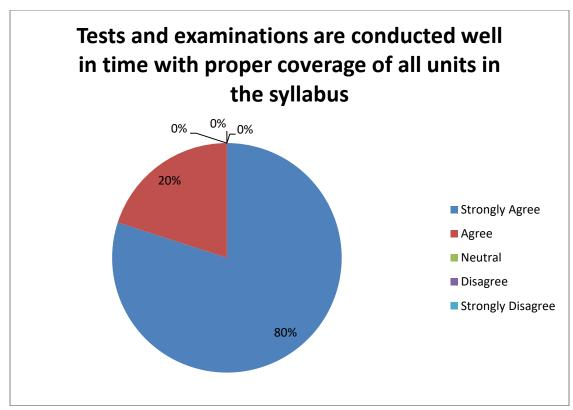


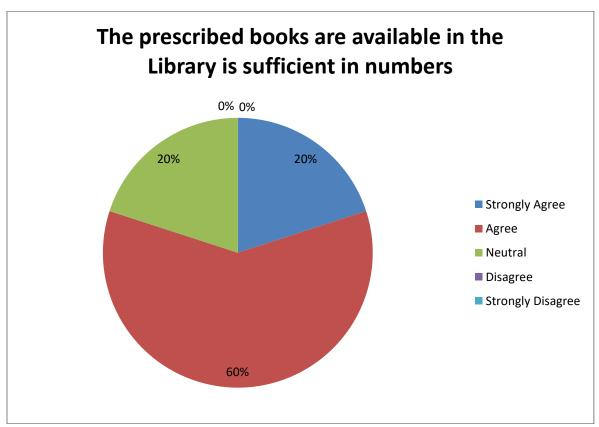


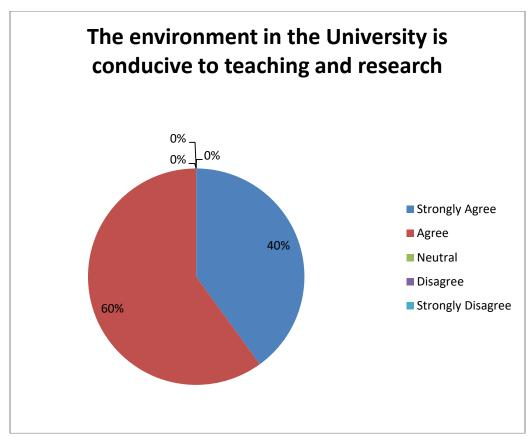


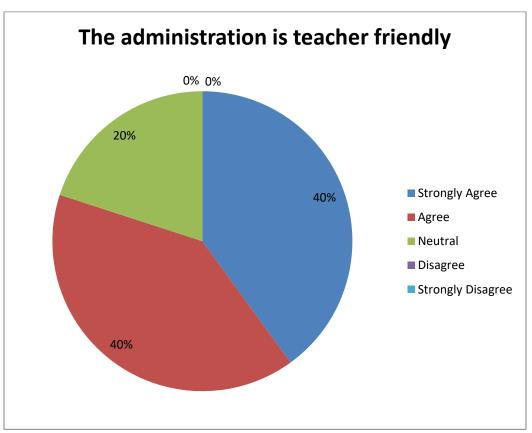


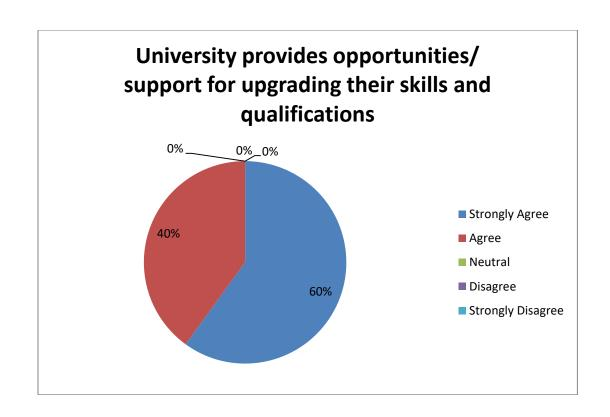


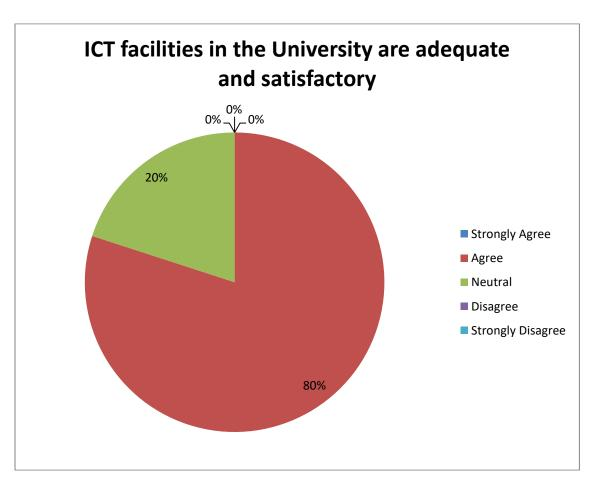


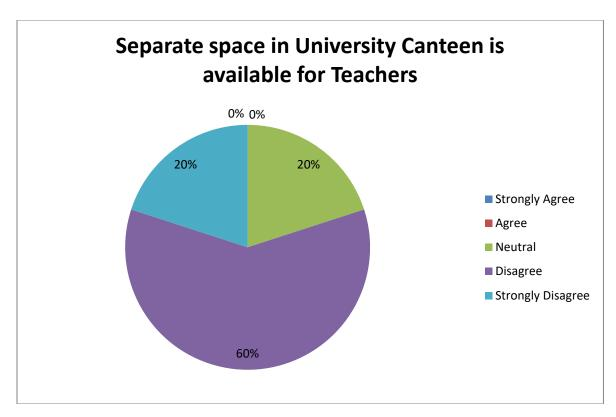


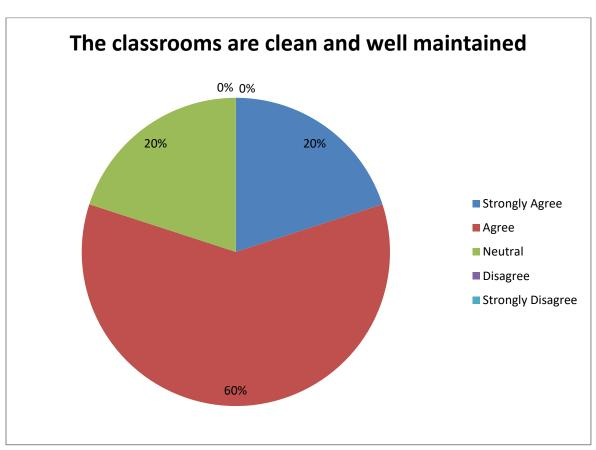


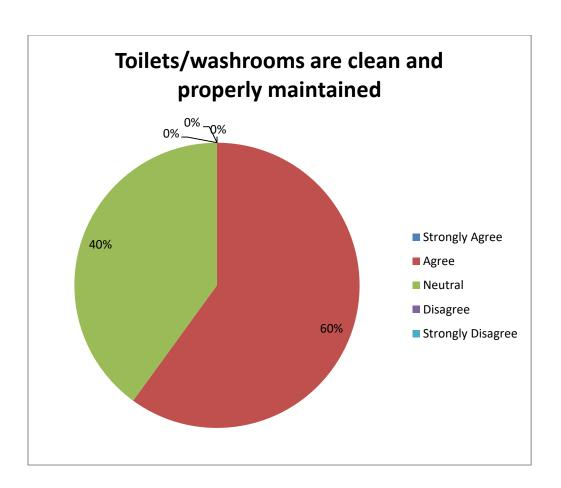




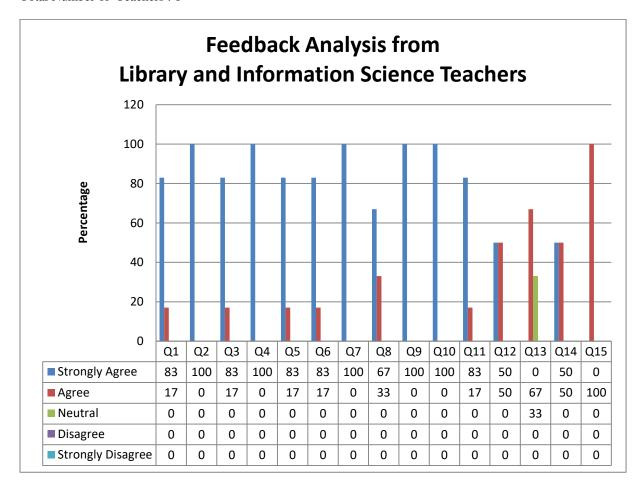


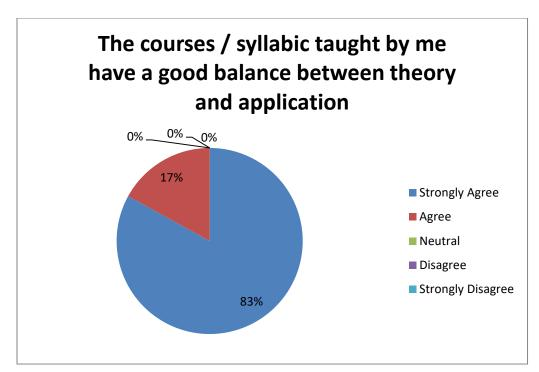


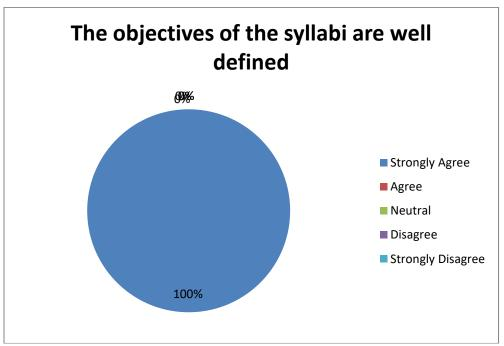


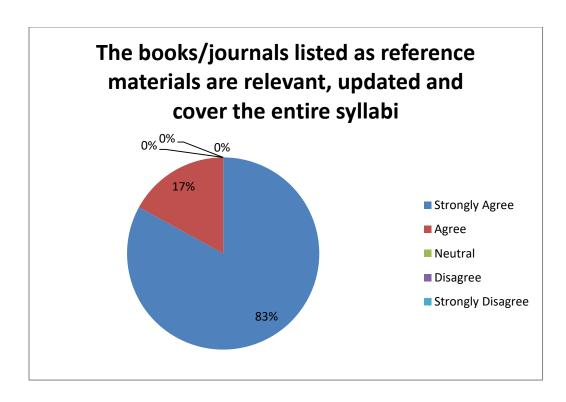


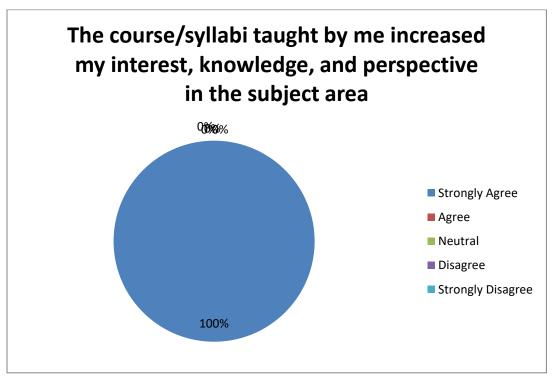
1.4.7 Teachers Feedback Form (Library and Information Science—year wise from (2019-2020)) Total Number of Teachers : 6

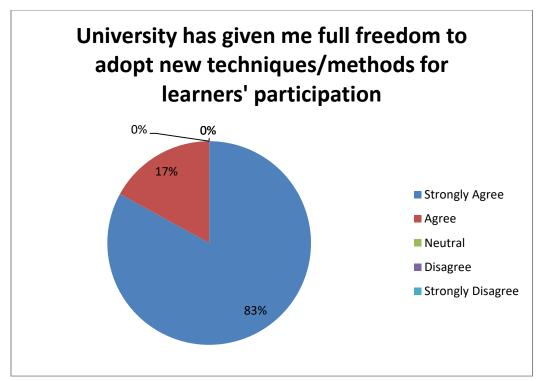


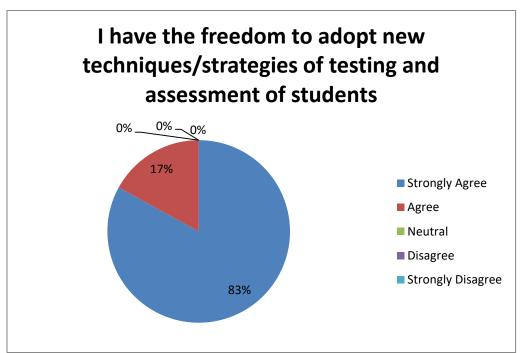


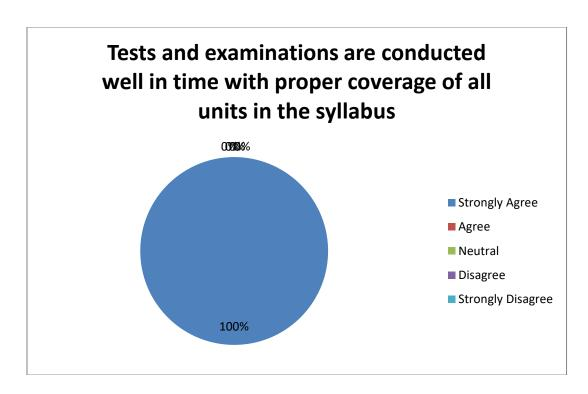


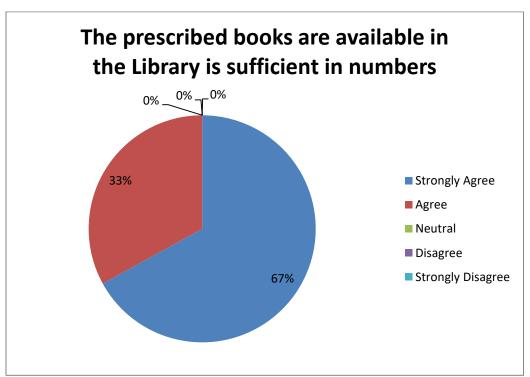


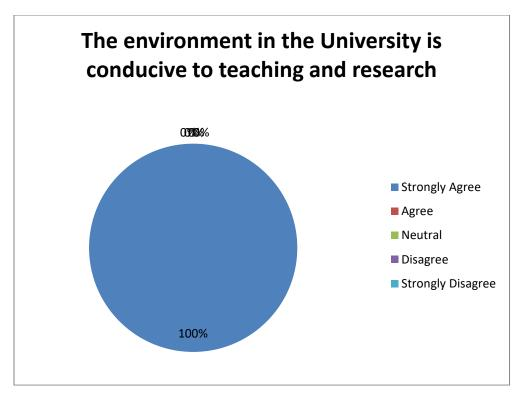


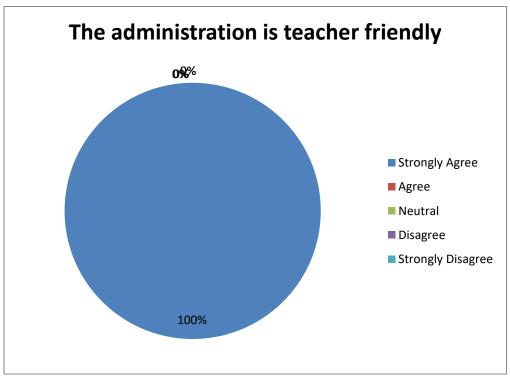


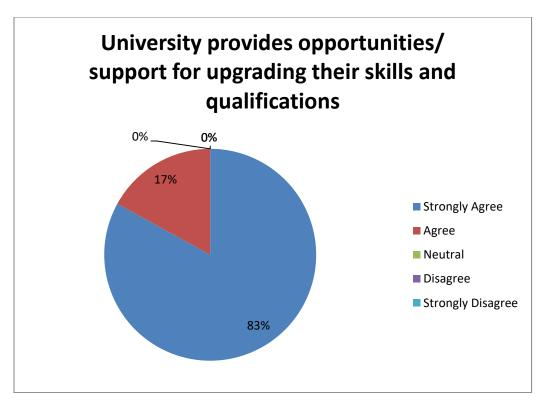


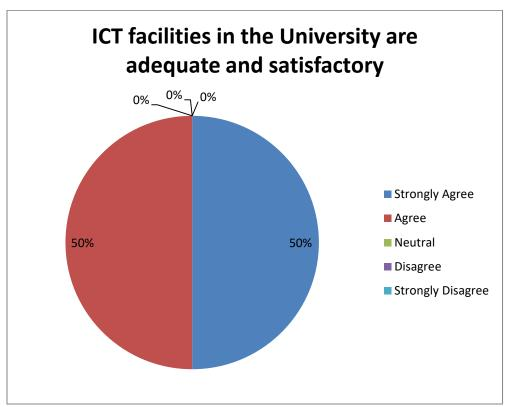


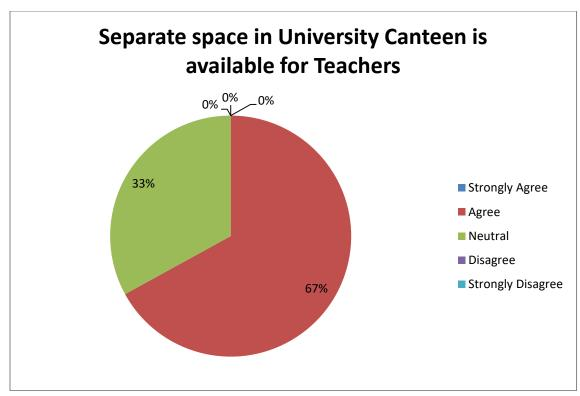


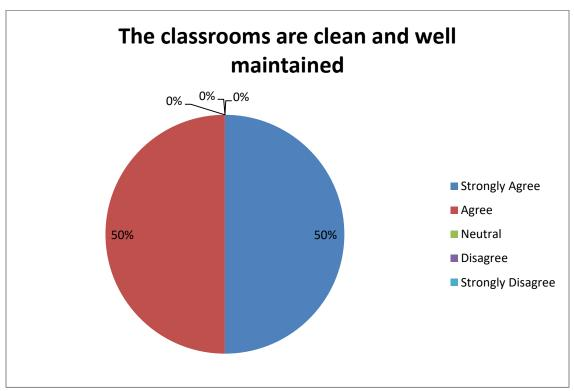


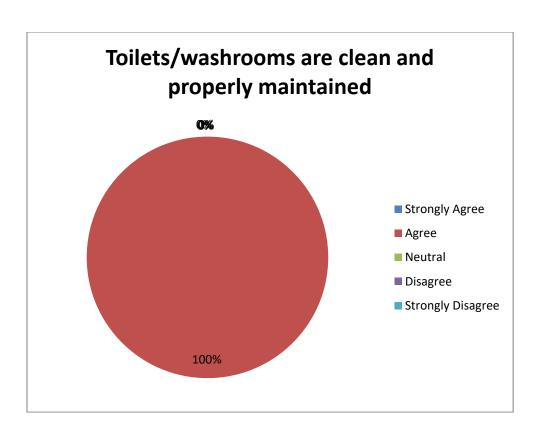




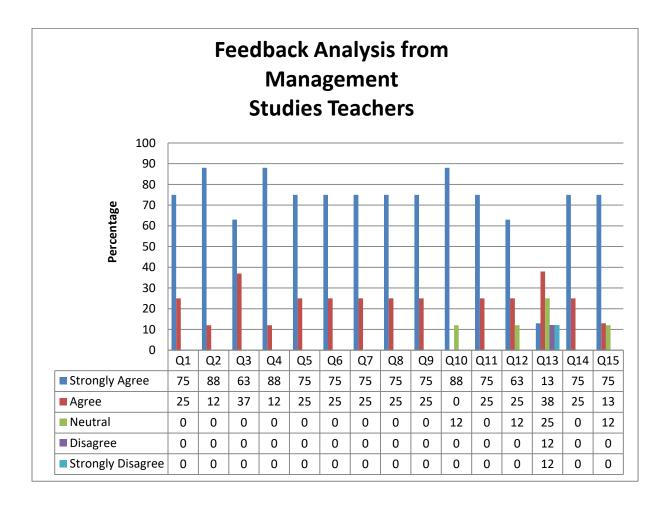


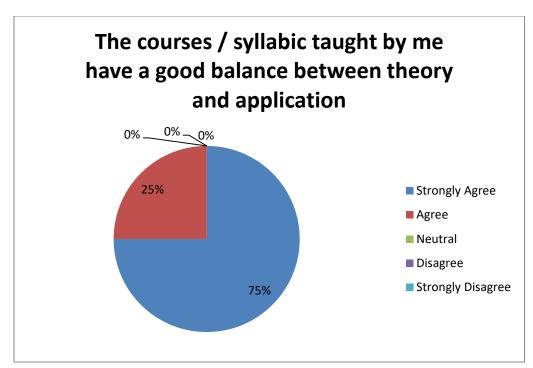


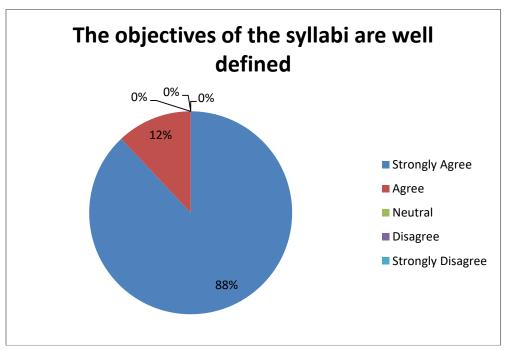


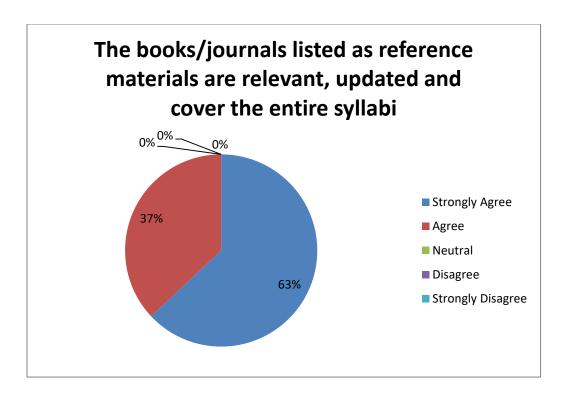


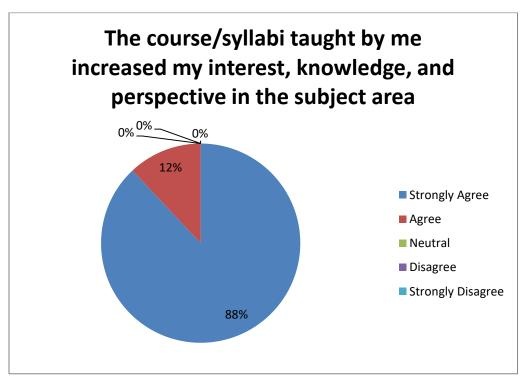
 $1.4.8\ Teachers\ Feedback\ Form\ (Management\ Studies-year\ wise\ from\ (2019-2020))$  Total Number of  $\ Teachers: 8$ 

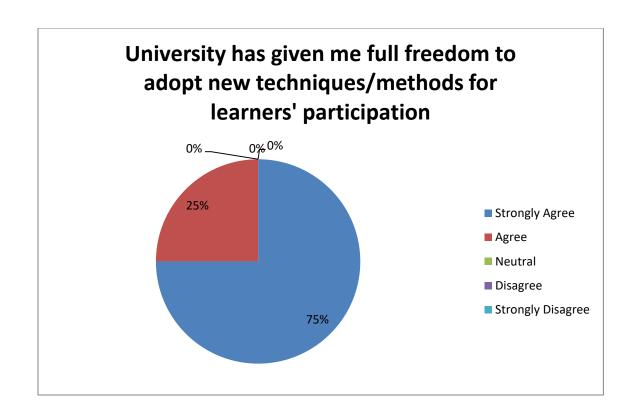


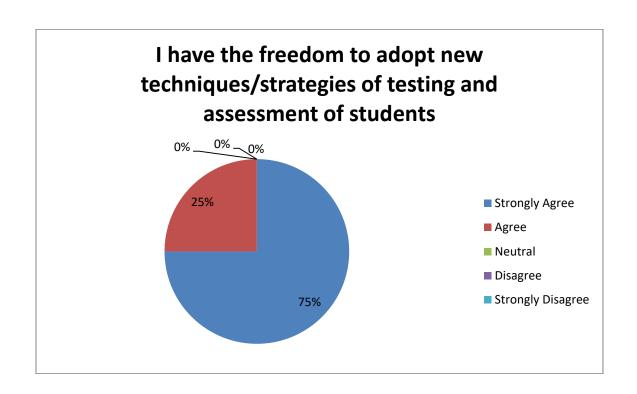


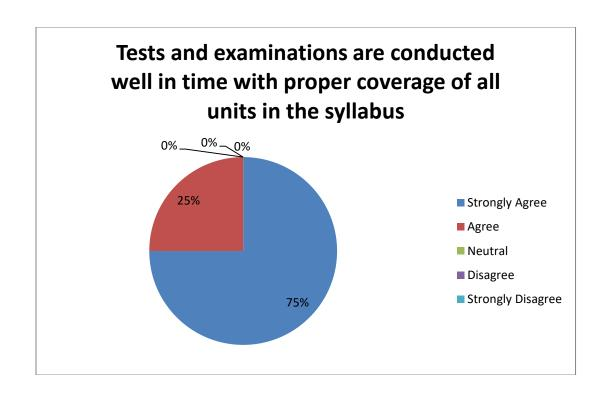


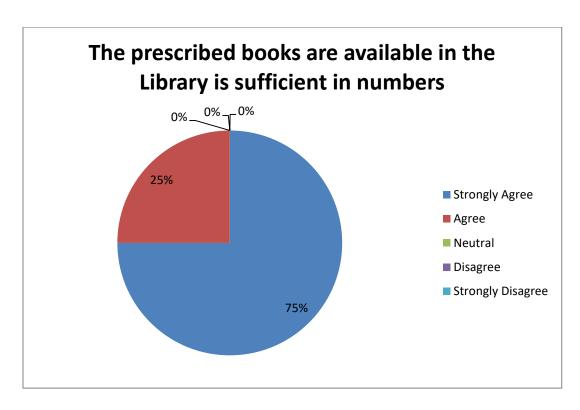


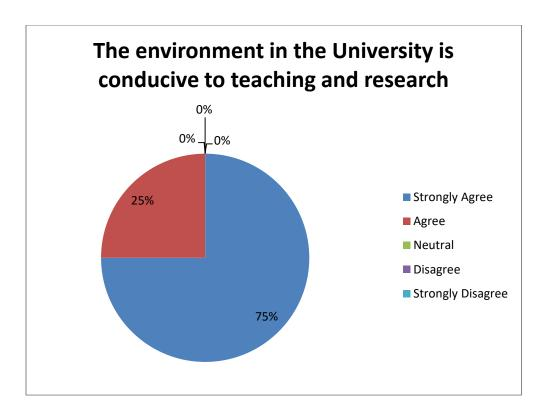


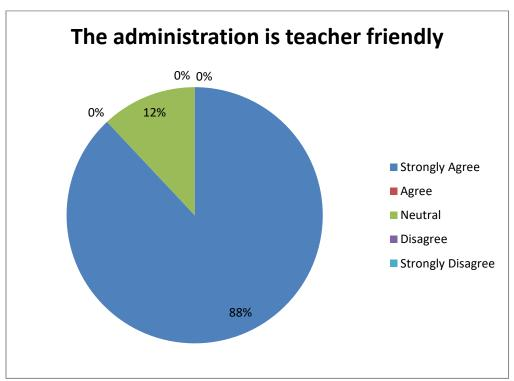


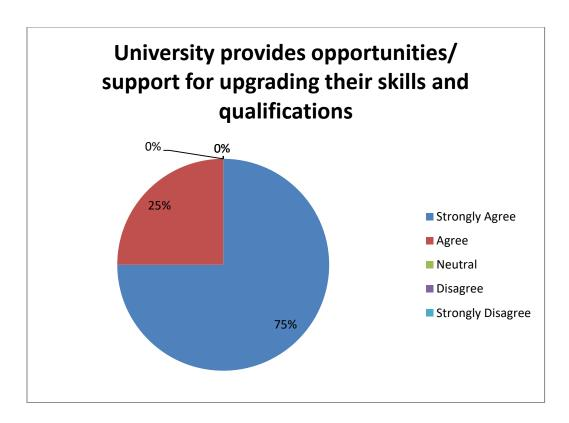


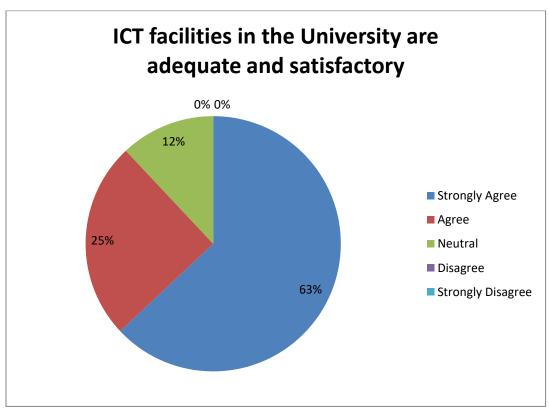


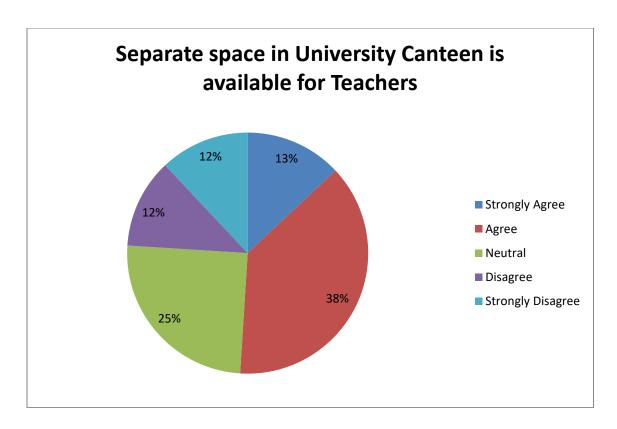


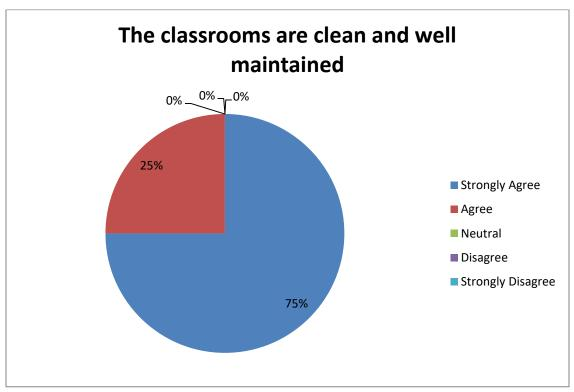


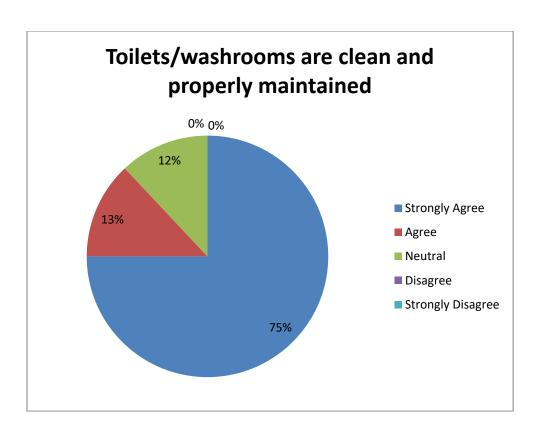




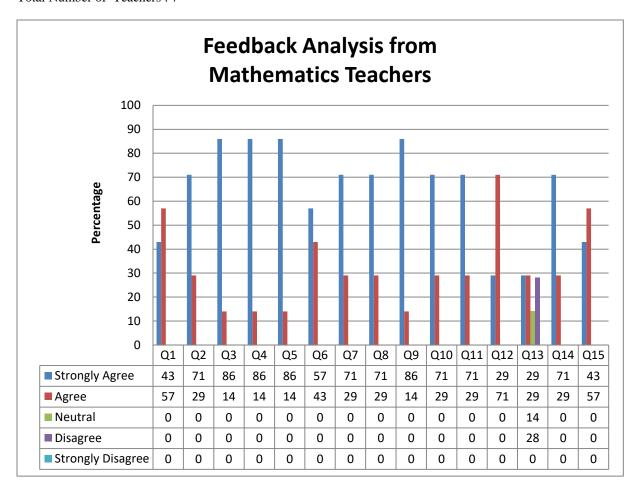


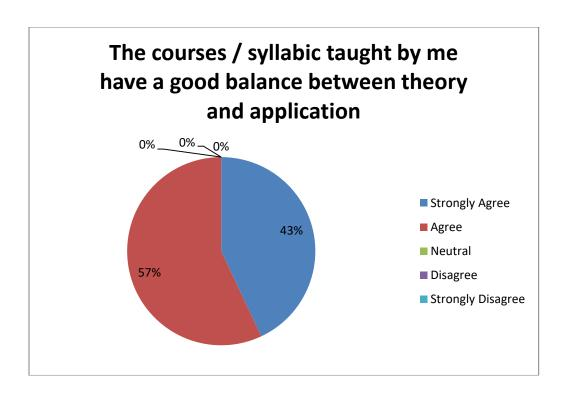


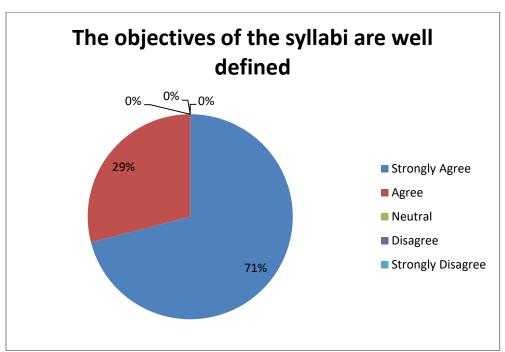


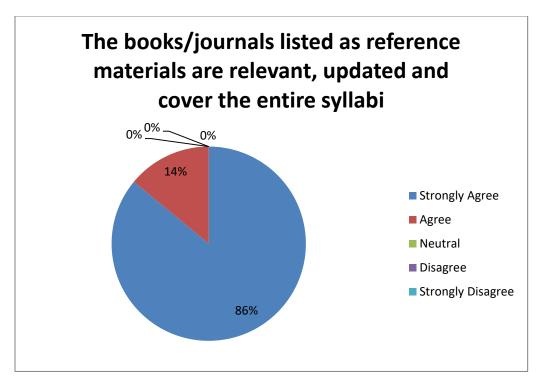


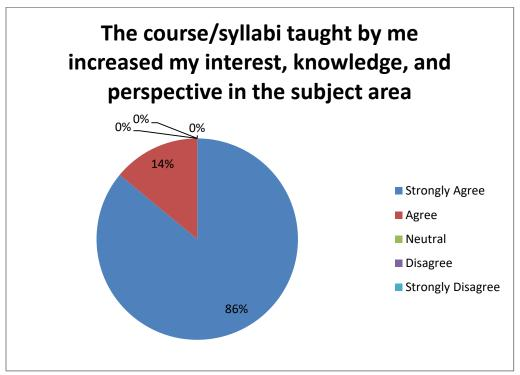
1.4.9 Teachers Feedback Form (Mathematics– year wise from (2019-2020)) Total Number of Teachers : 7

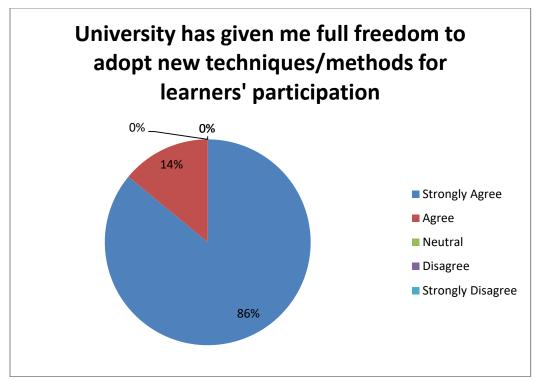


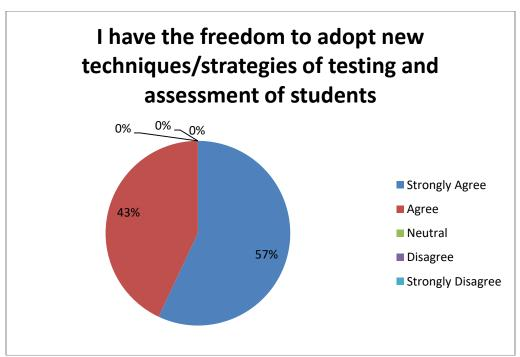


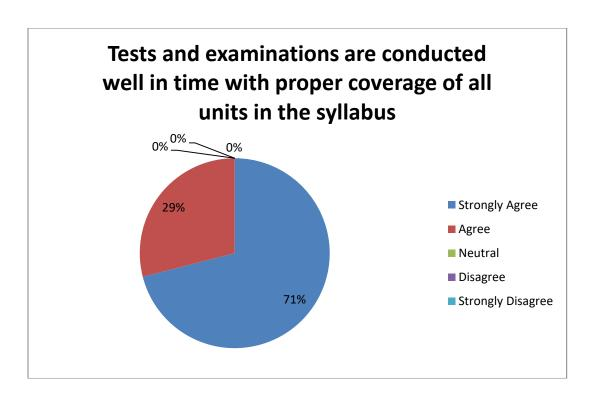


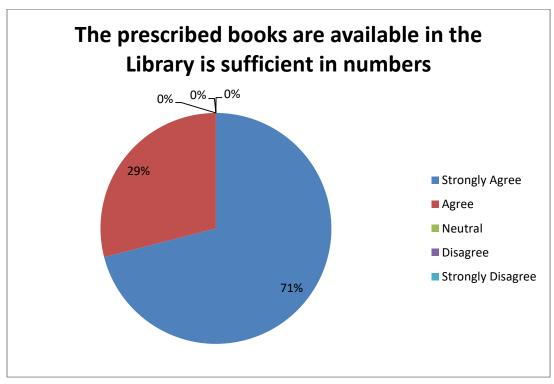


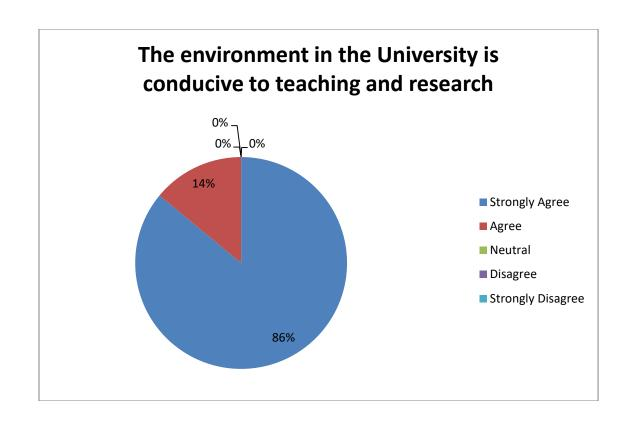


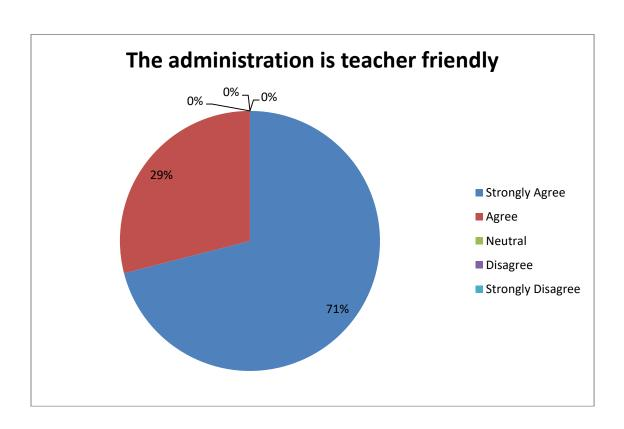


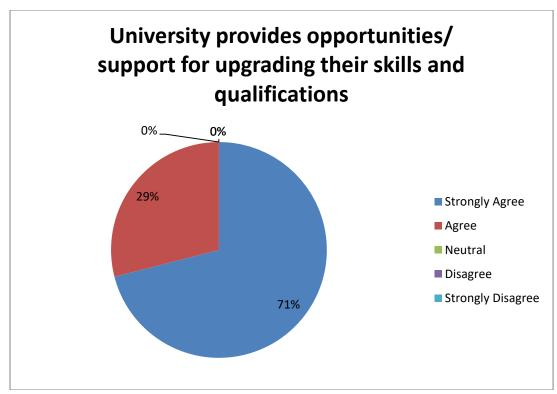


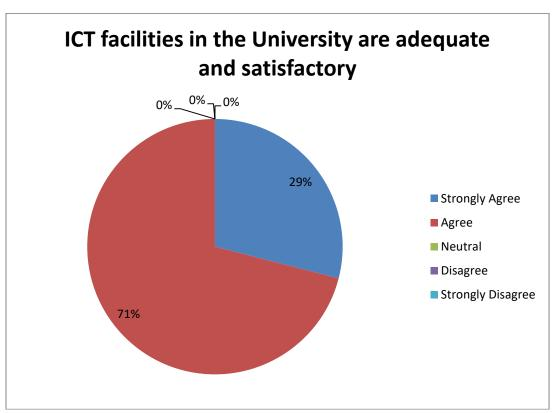


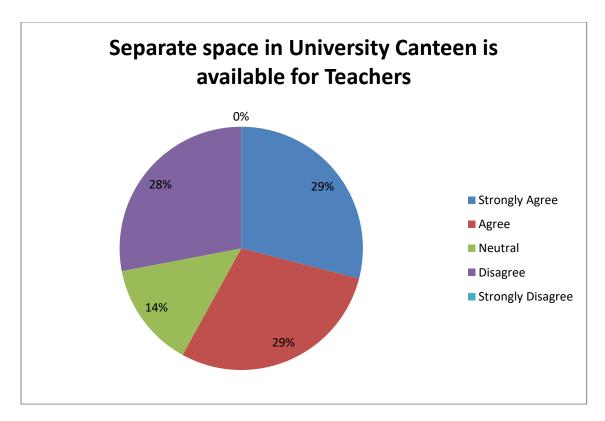


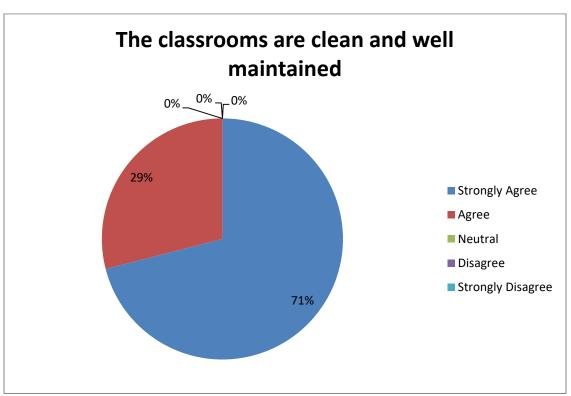


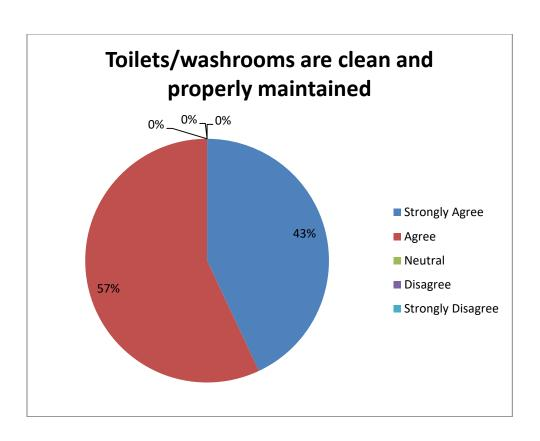




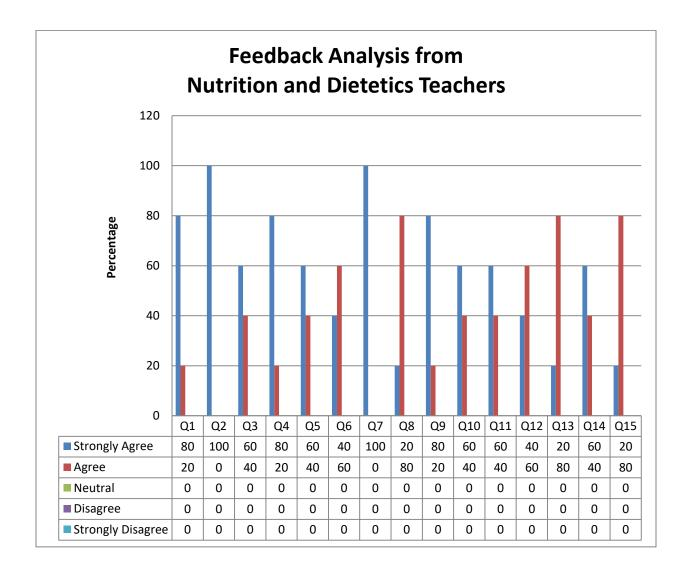


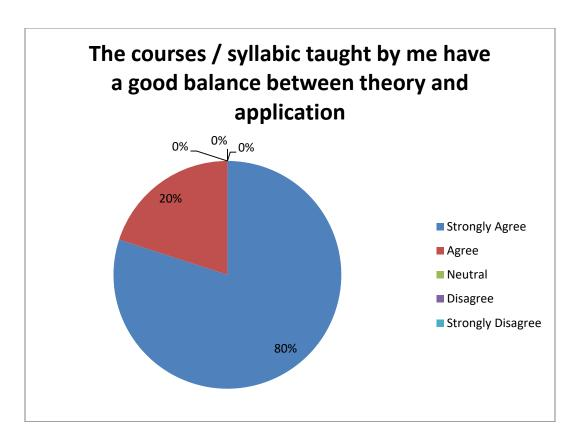


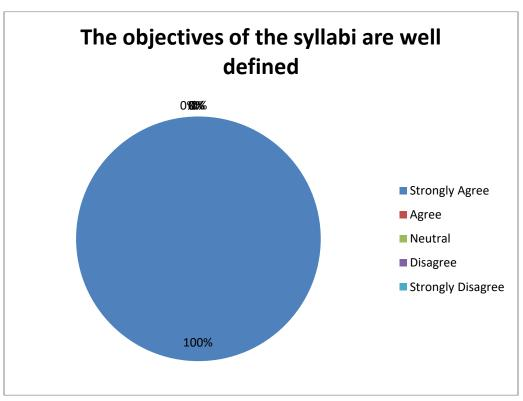


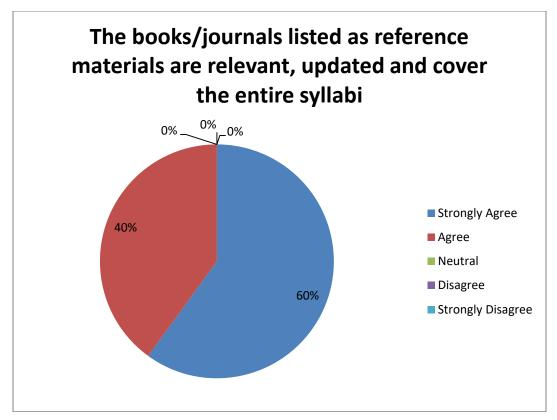


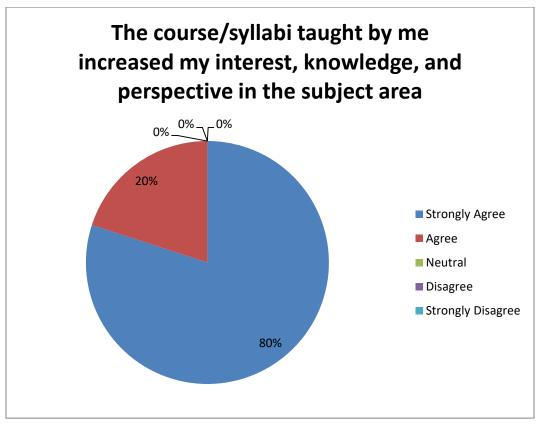
1.4.10 Teachers Feedback Form (Nutrition and Dietetics—year wise from (2019-2020)) Total Number of Teachers : 5

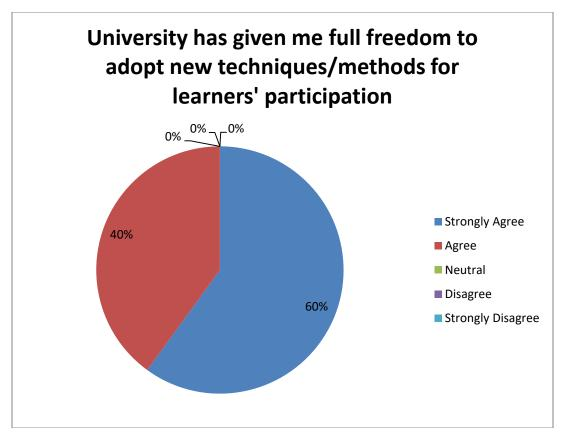


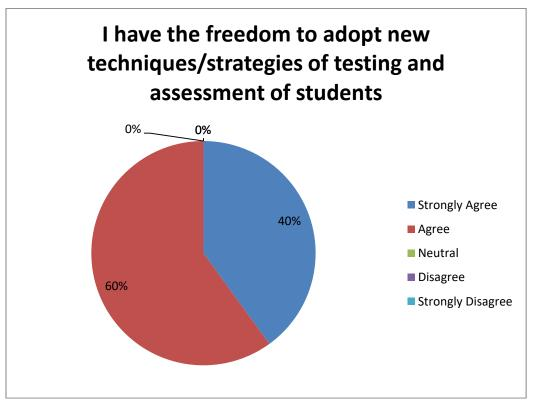


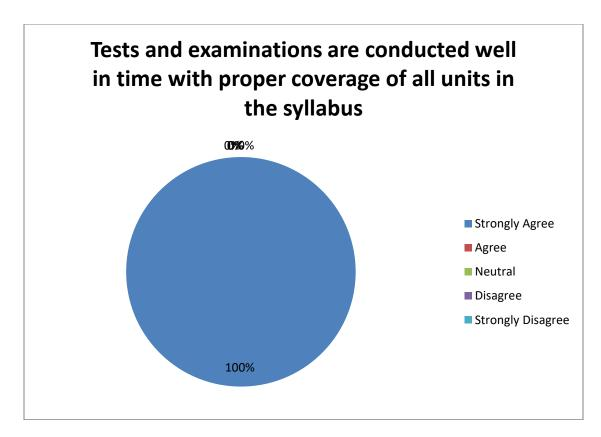


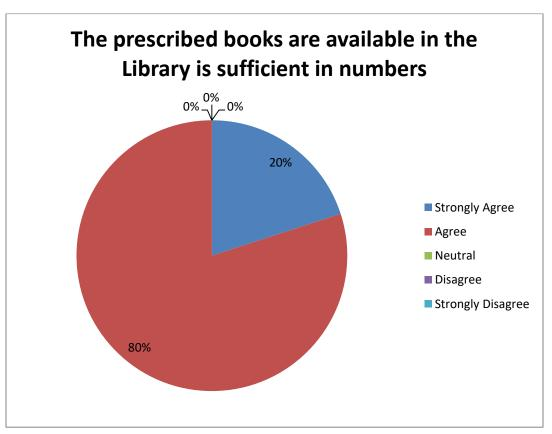


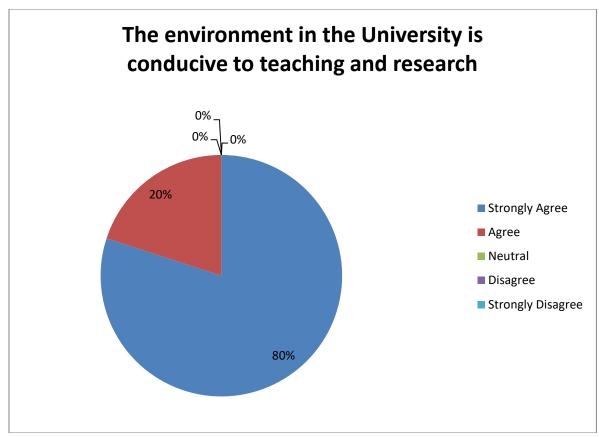


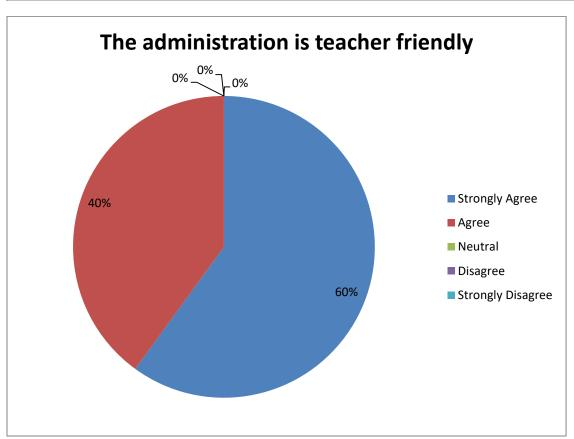


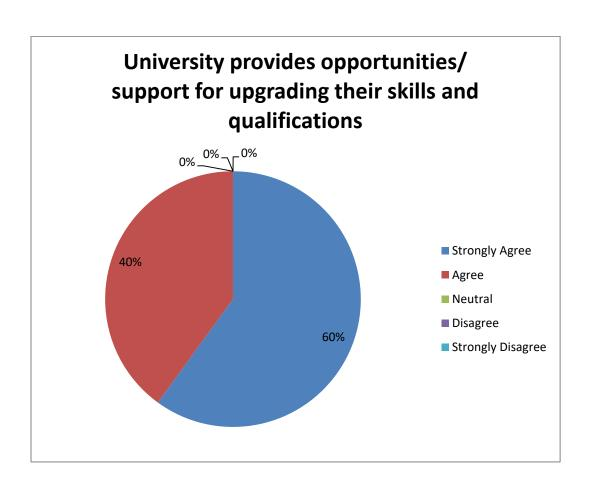


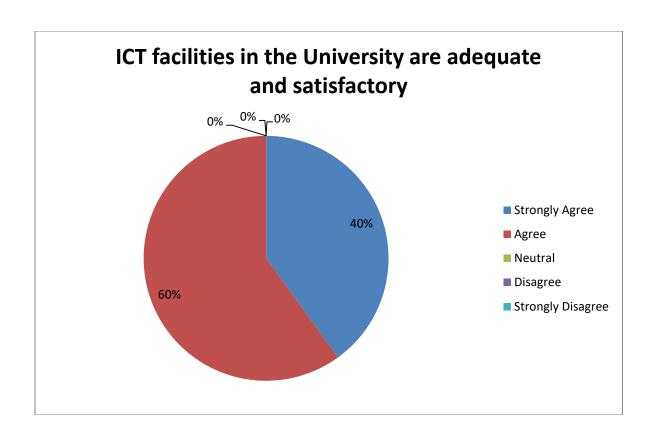


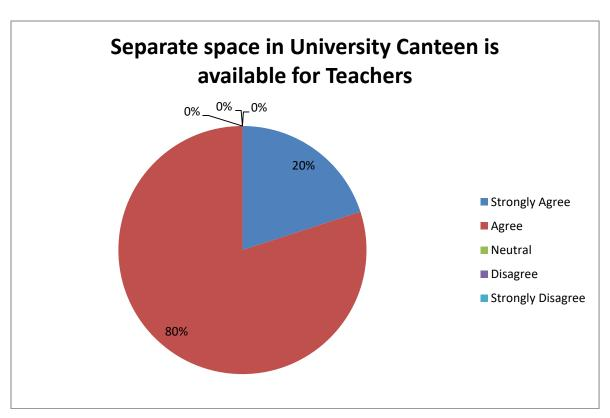


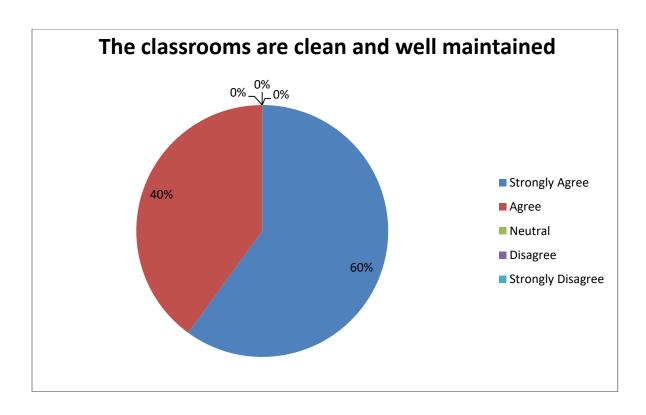


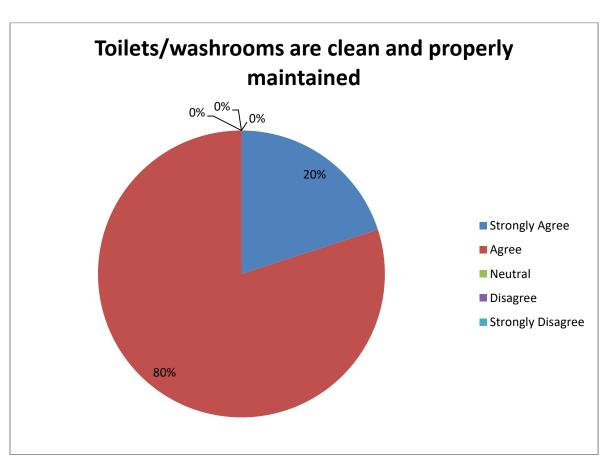




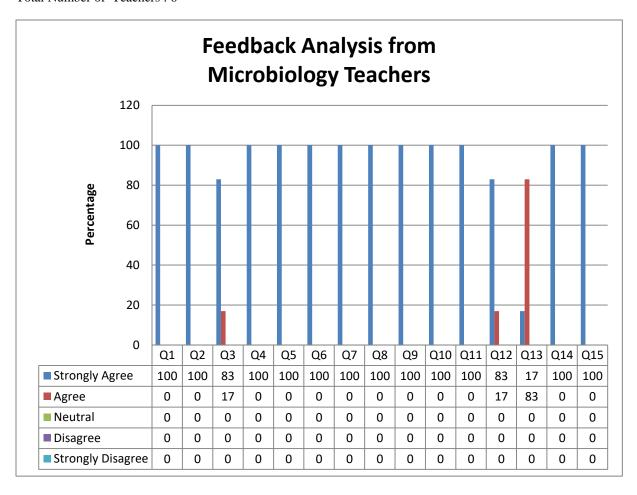


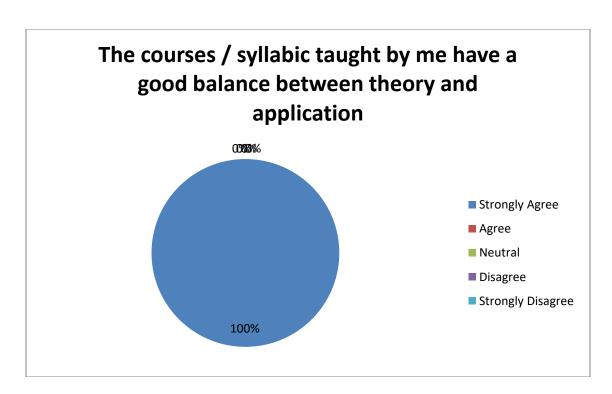


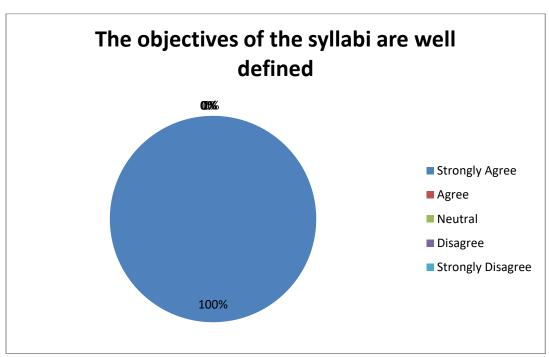


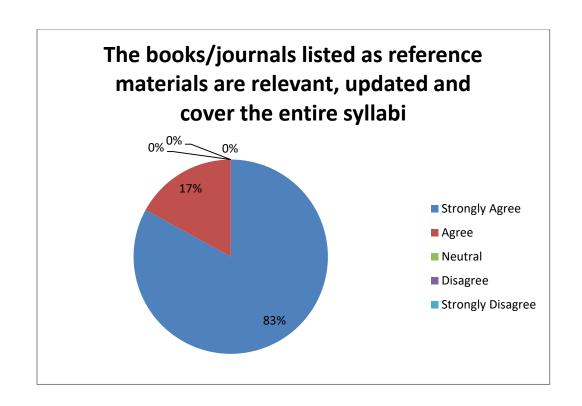


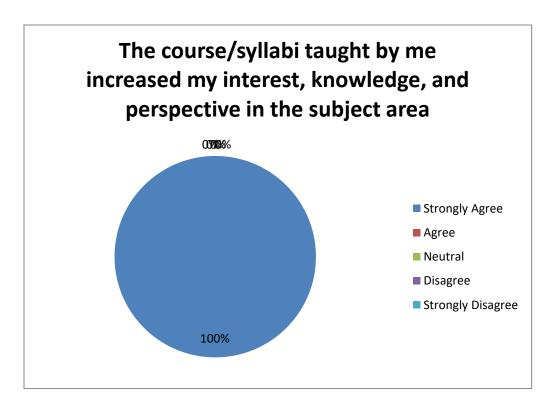
1.4.11 Teachers Feedback Form (Microbiology– year wise from (2019-2020)) Total Number of Teachers : 6

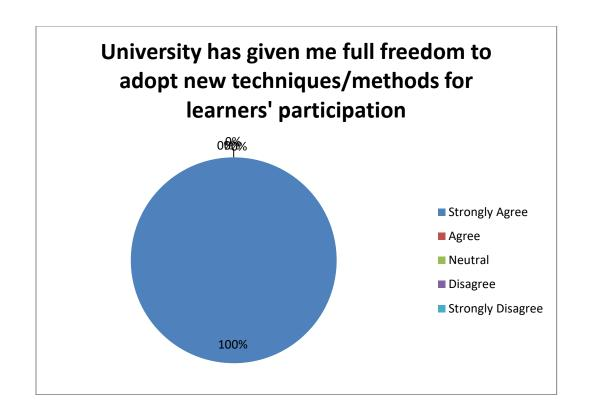


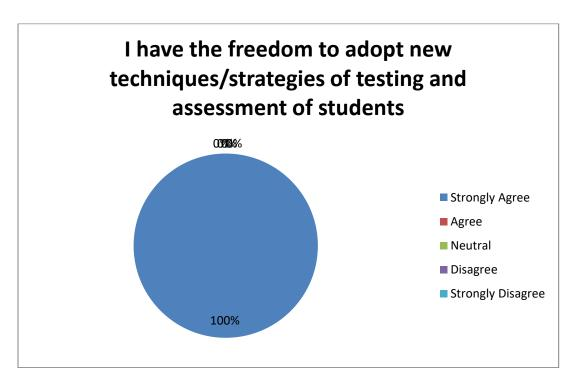


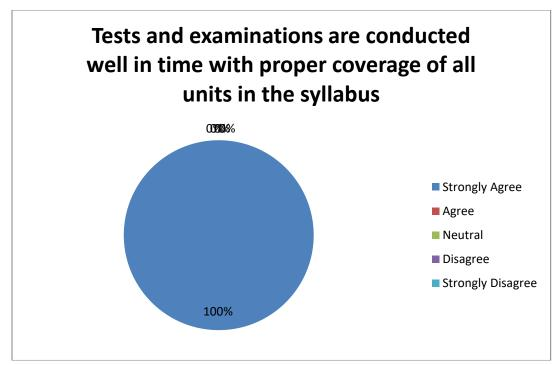


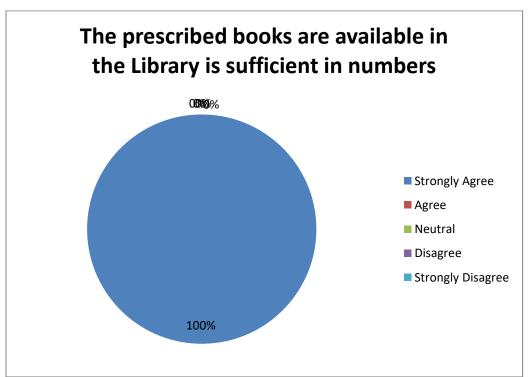


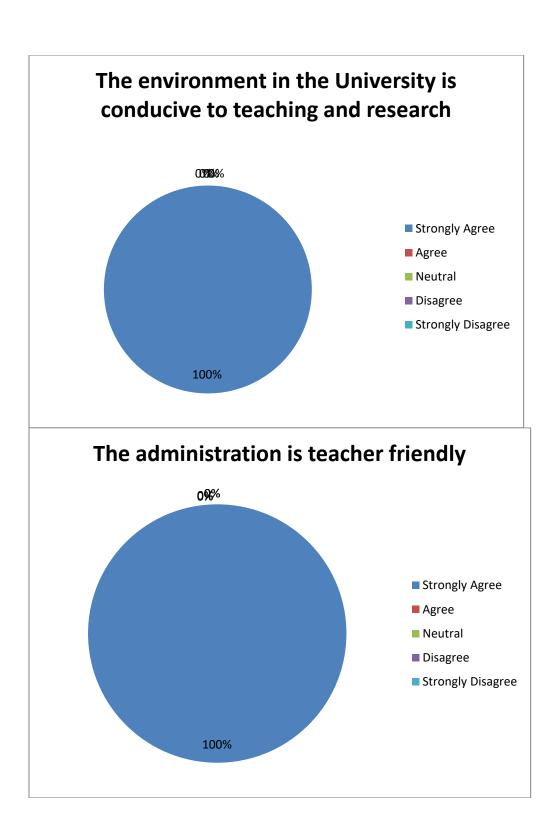


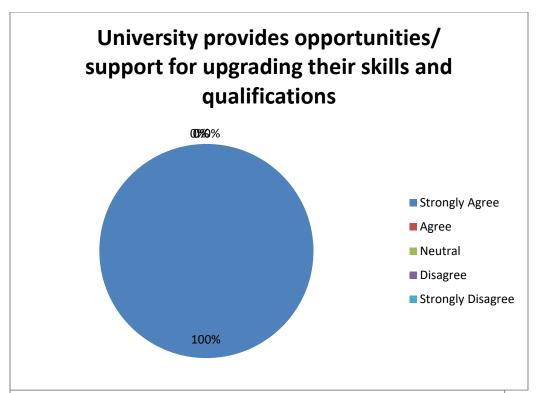


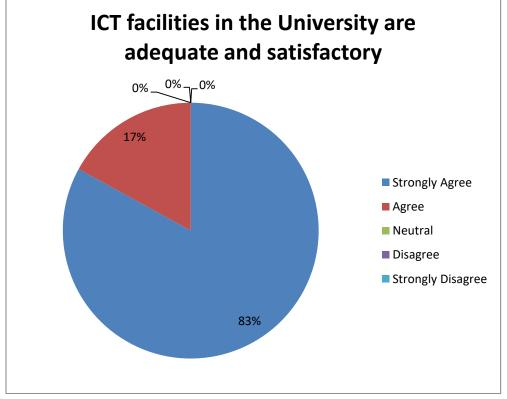


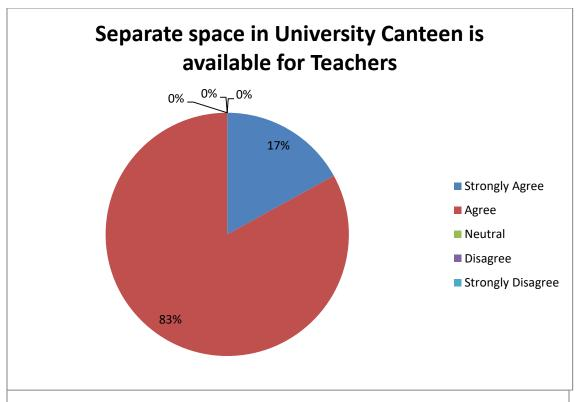


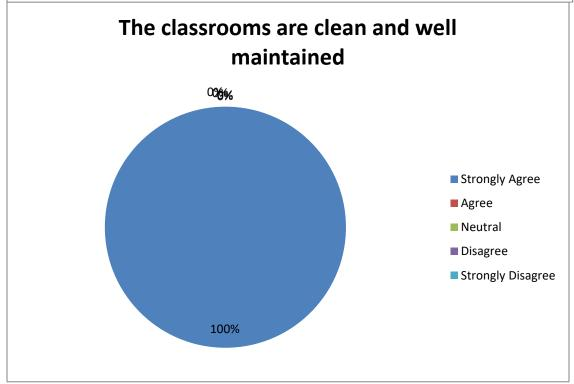


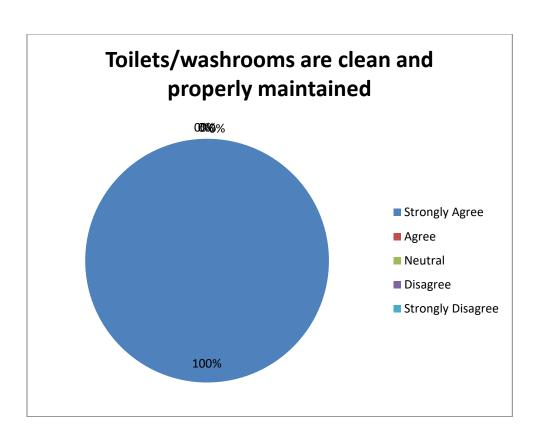




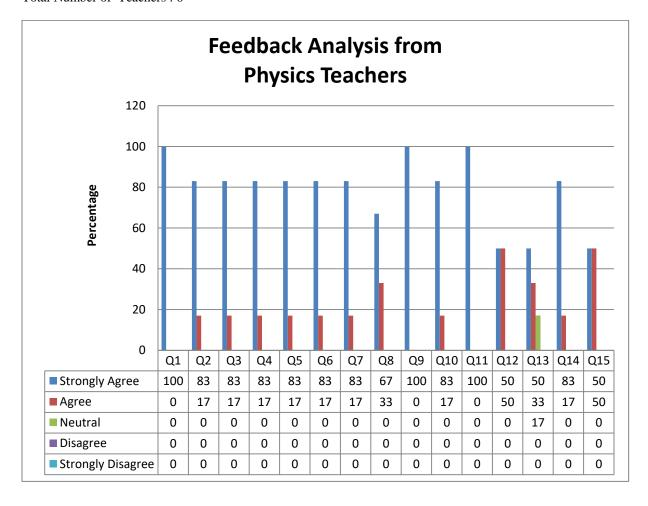


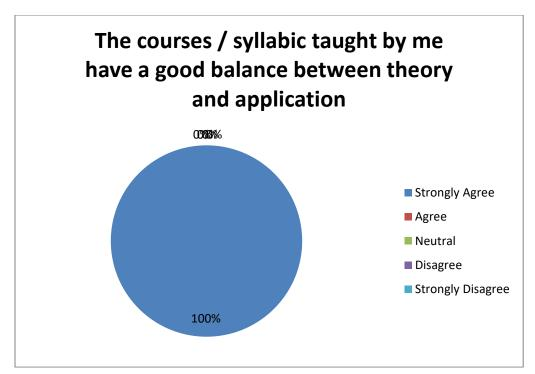


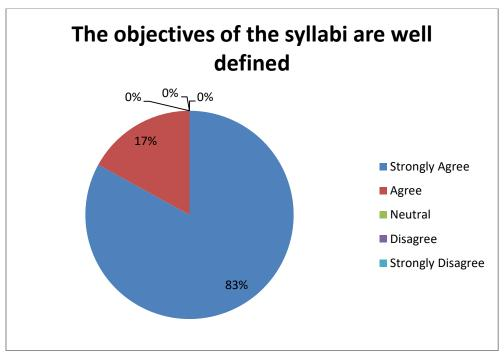


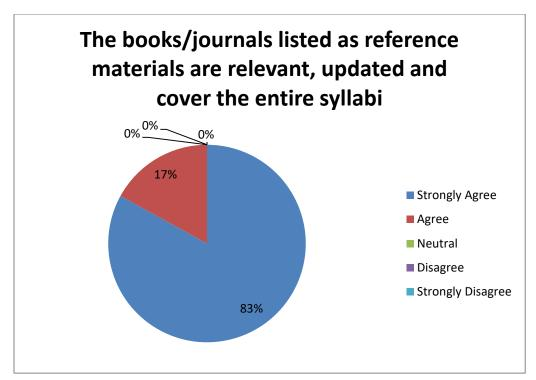


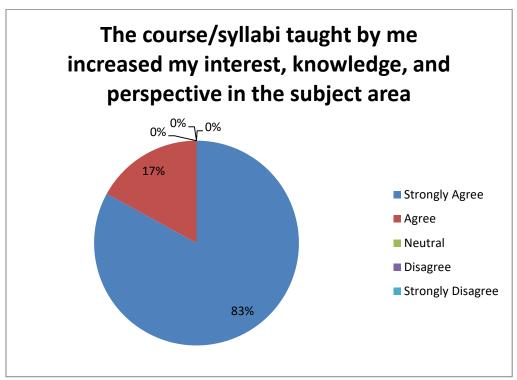
 $1.4.12\ Teachers\ Feedback\ Form\ (Physics-year\ wise\ from\ (2019-2020))$  Total Number of Teachers : 6

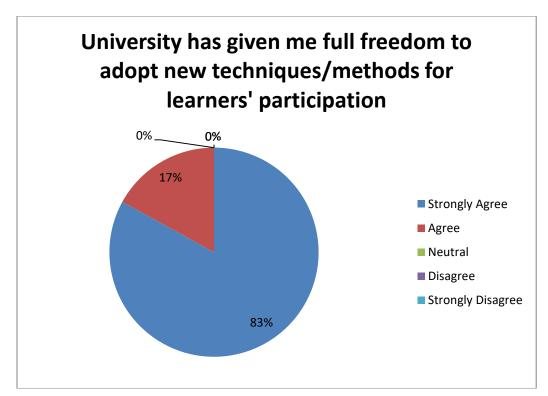


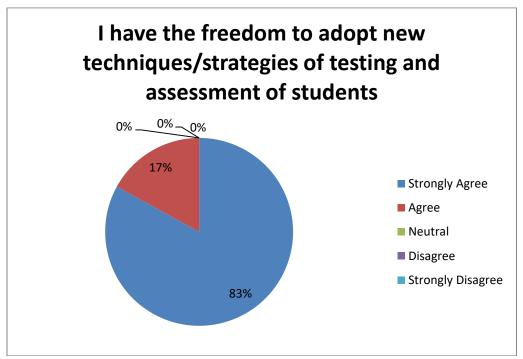


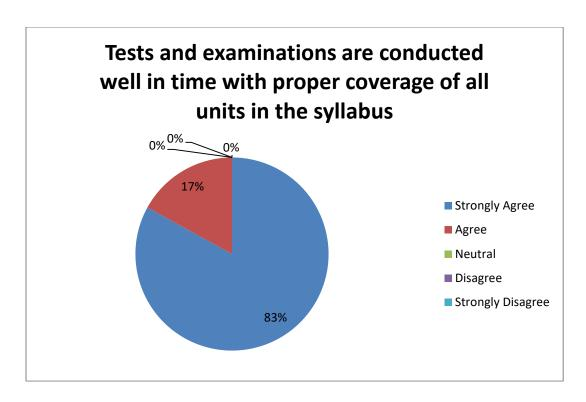


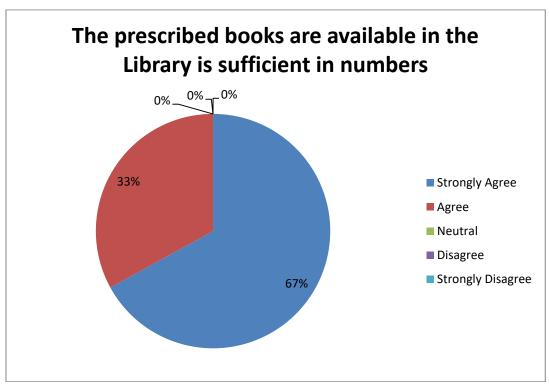


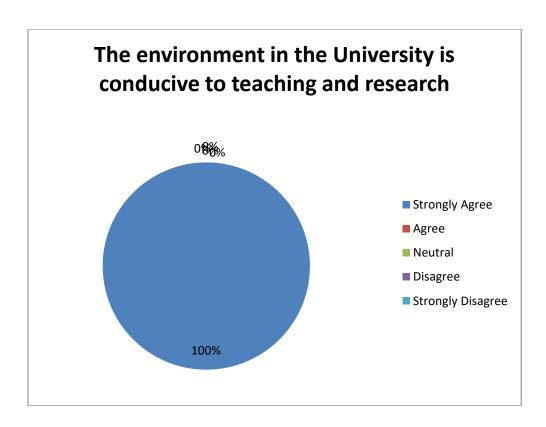


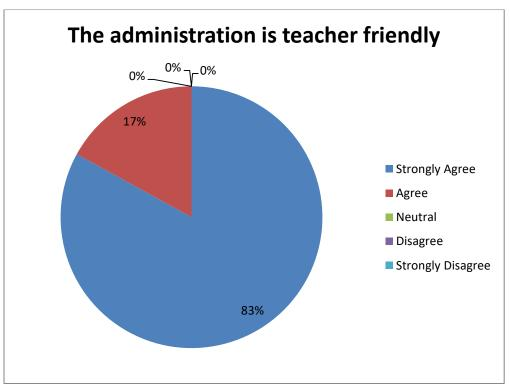


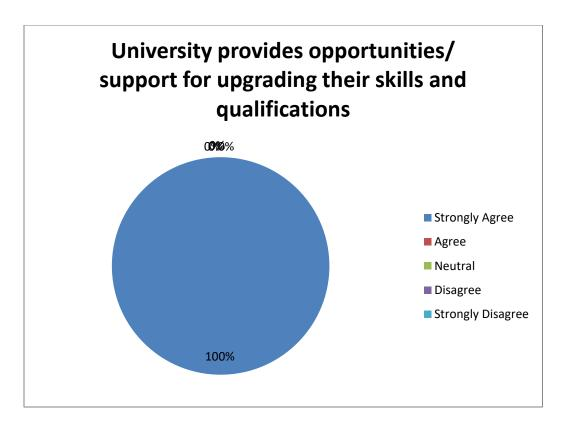


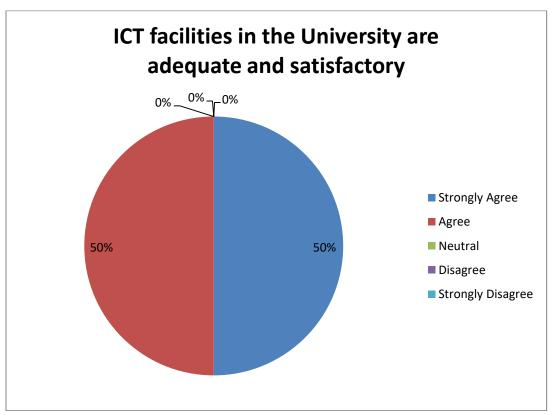


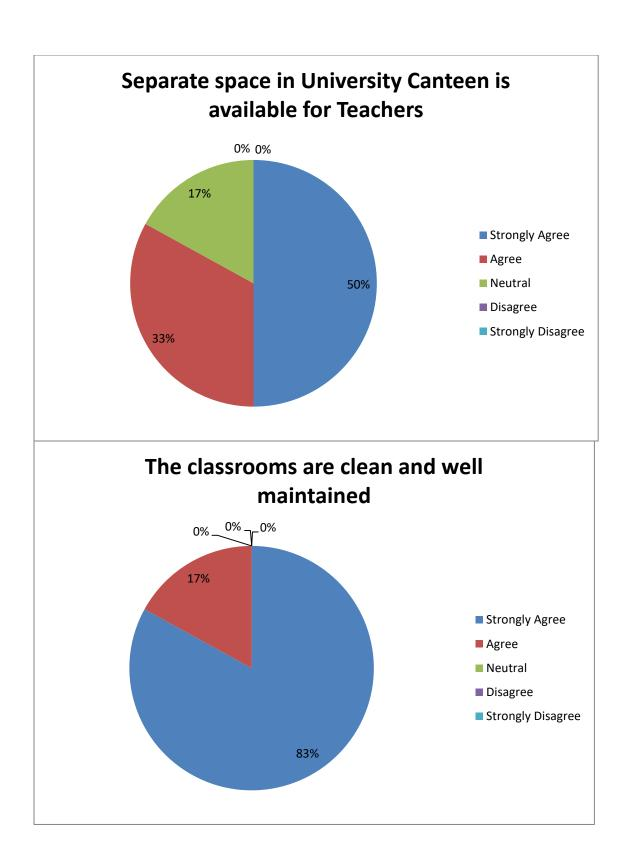







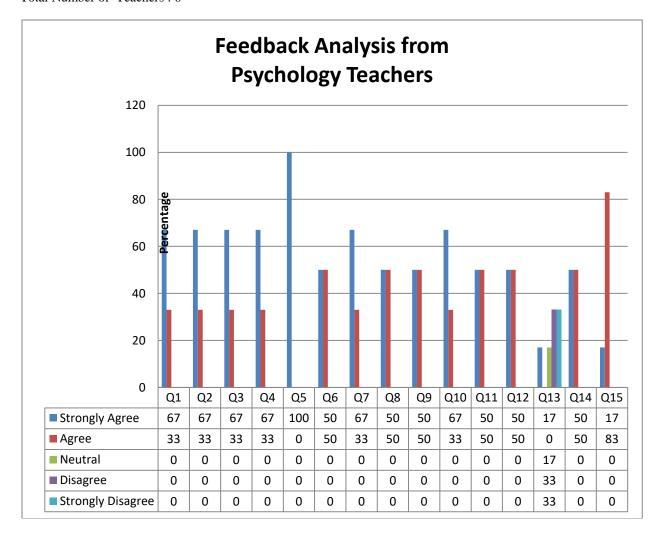


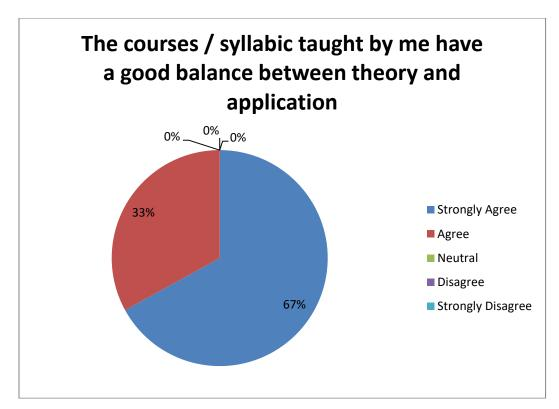


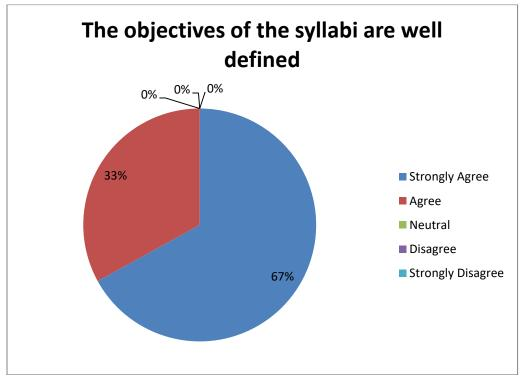


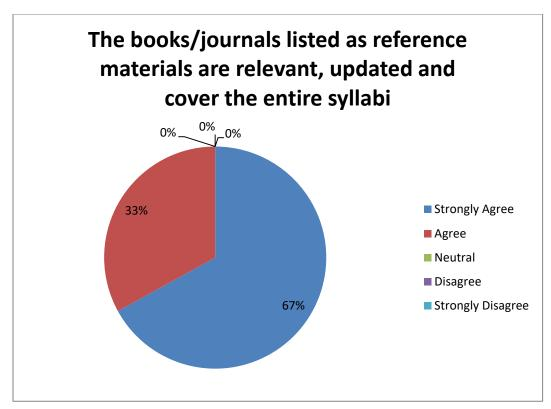


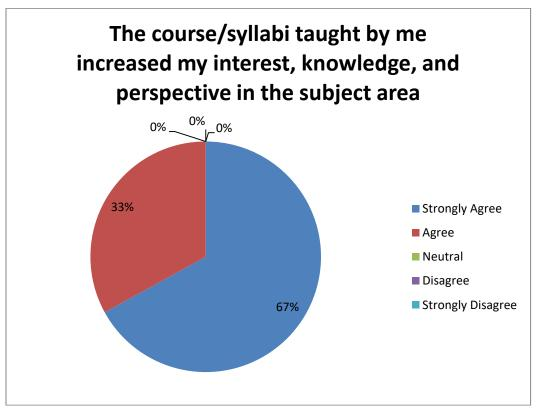
1.4.13 Teachers Feedback Form (Psychology– year wise from (2019-2020)) Total Number of Teachers : 6

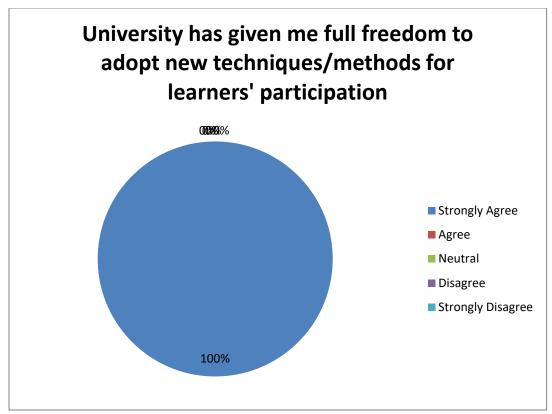


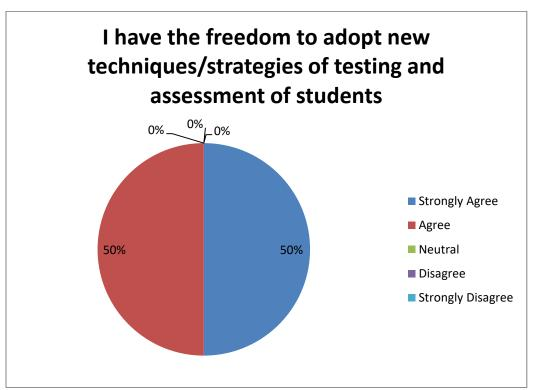


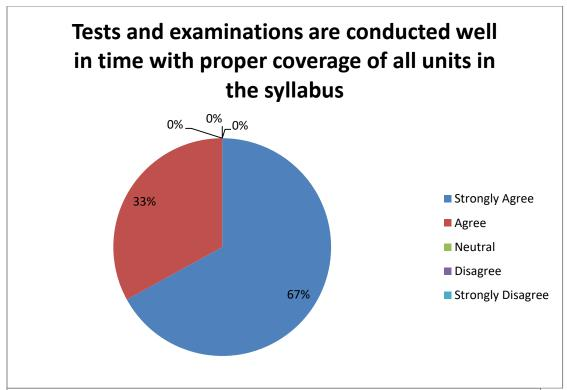


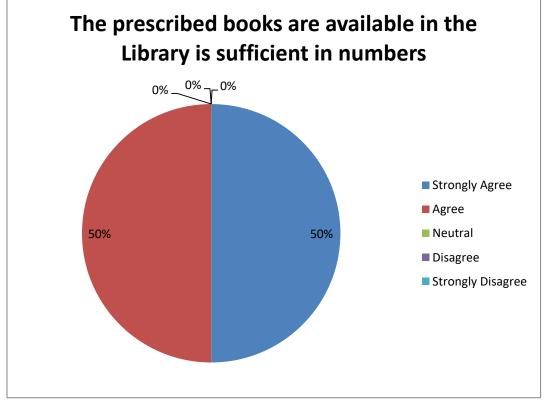


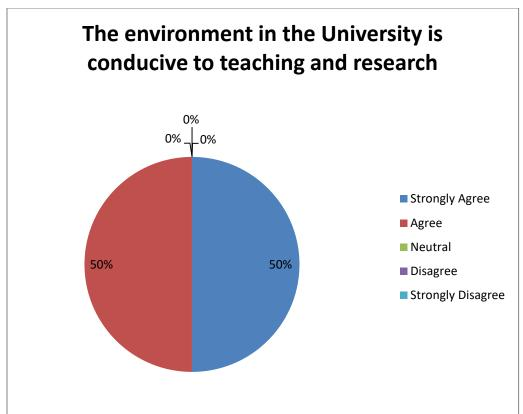


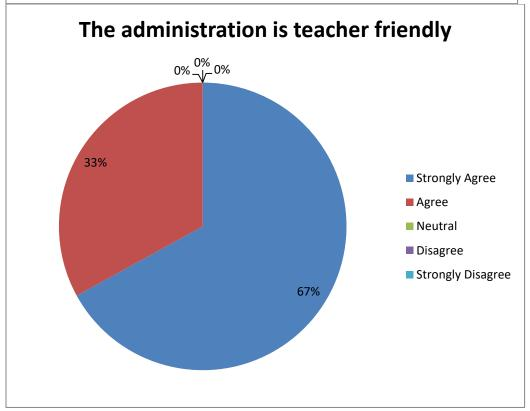


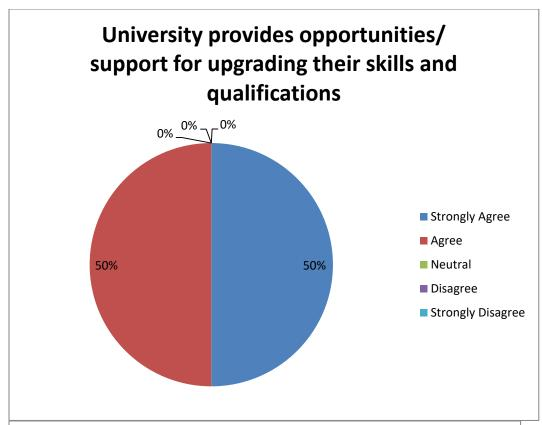


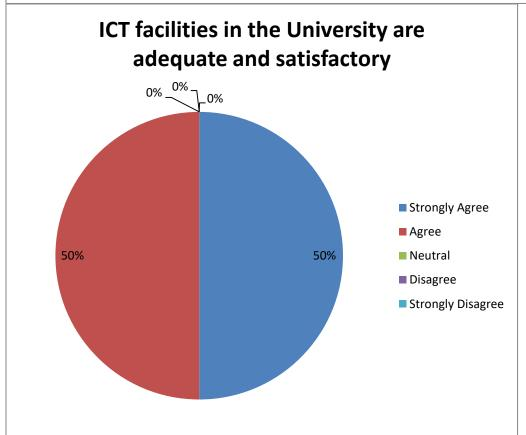


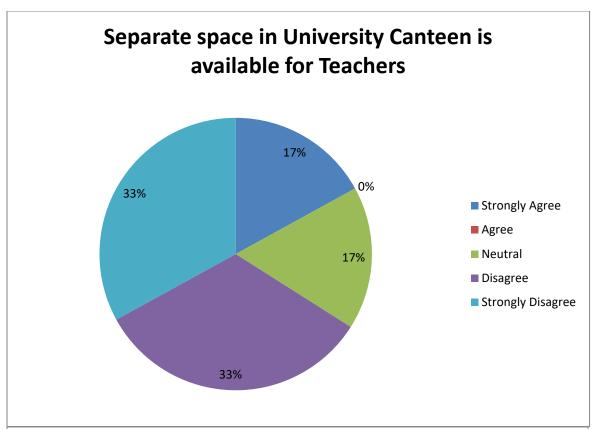


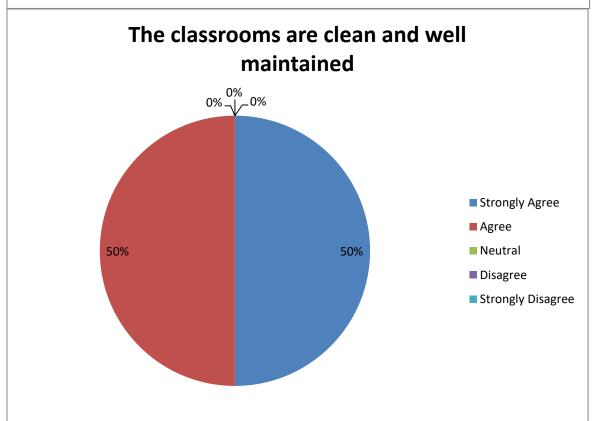


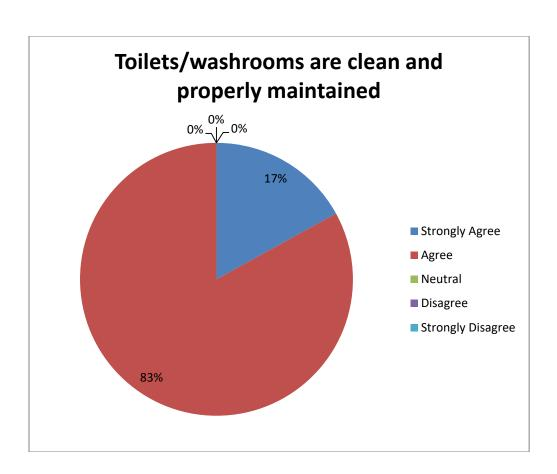




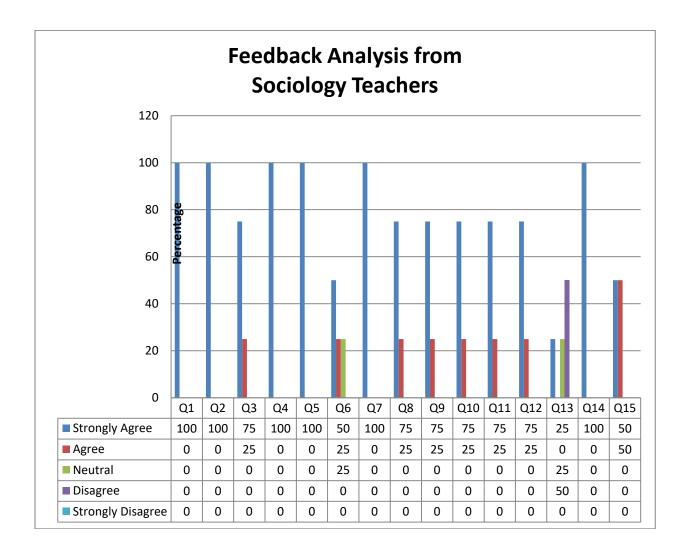


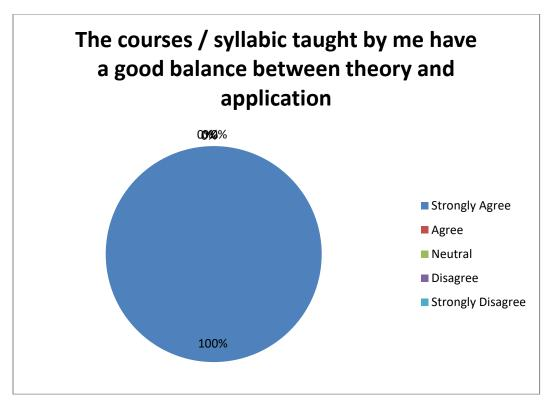


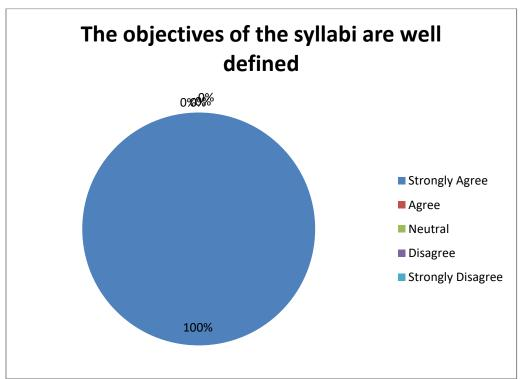


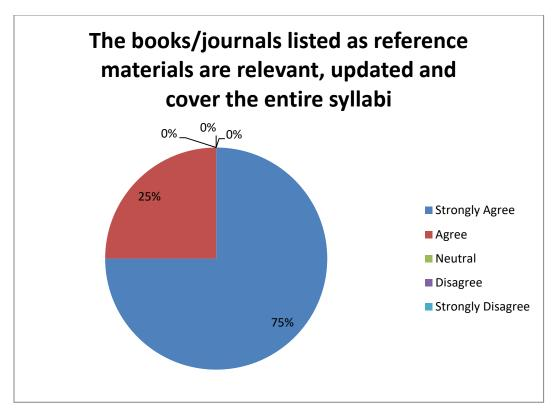


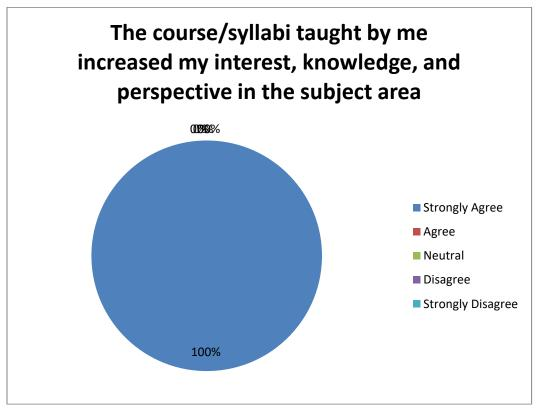
1.4.14Teachers Feedback Form (Sociology– year wise from (2019-2020)) Total Number of Teachers : 4

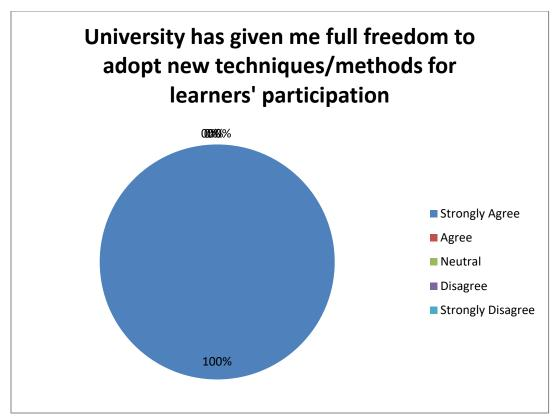


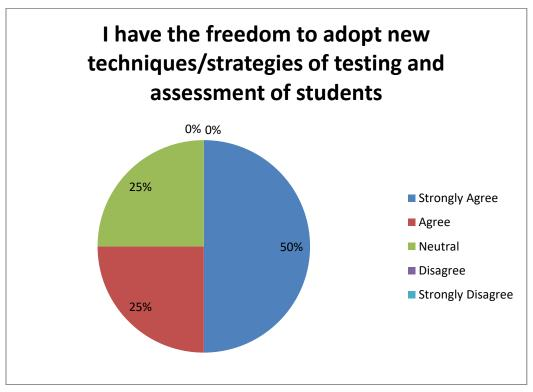


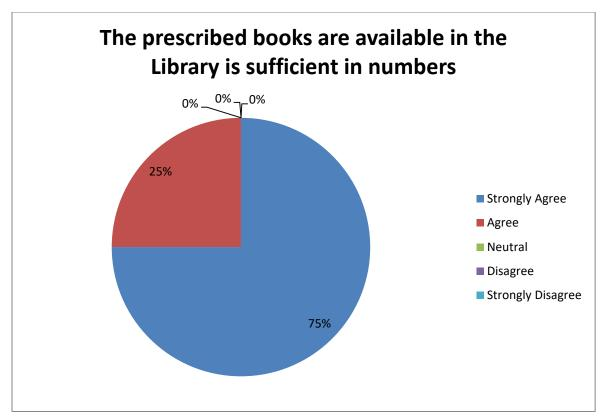


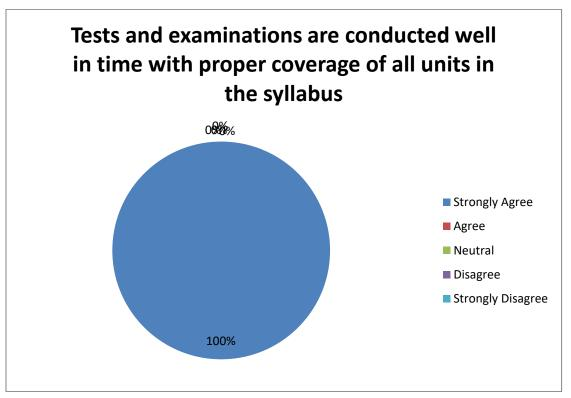


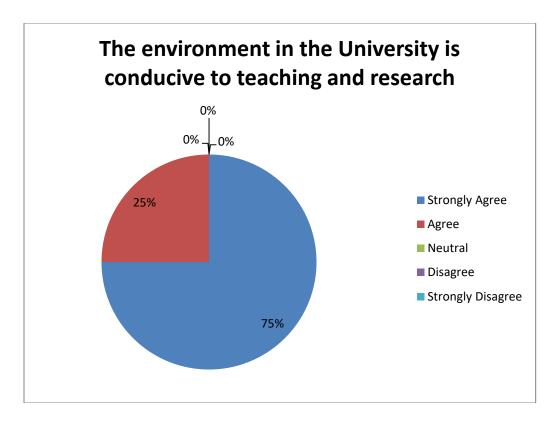


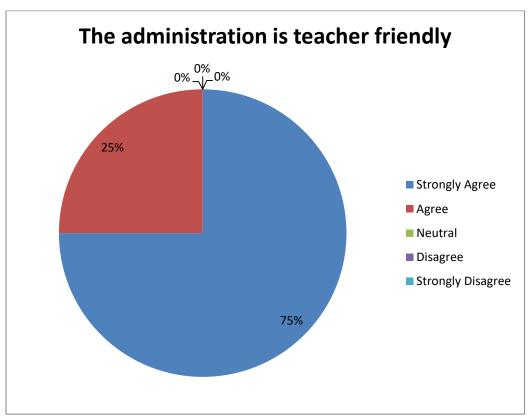


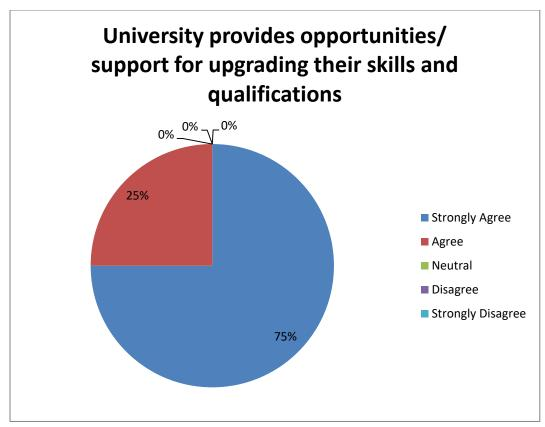


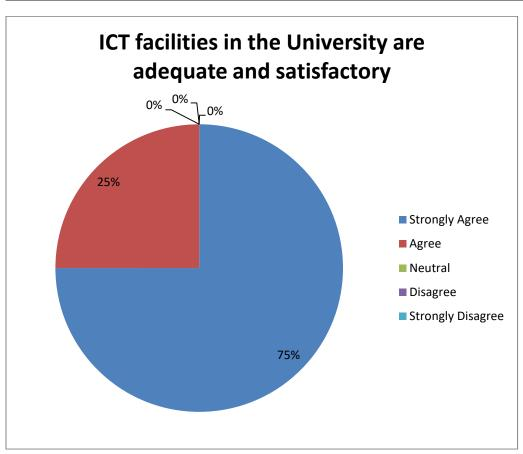


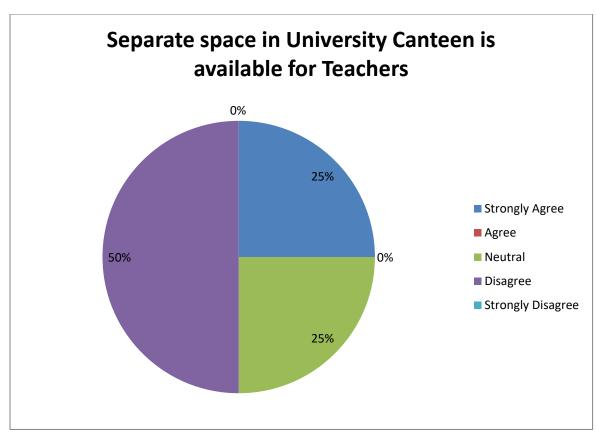


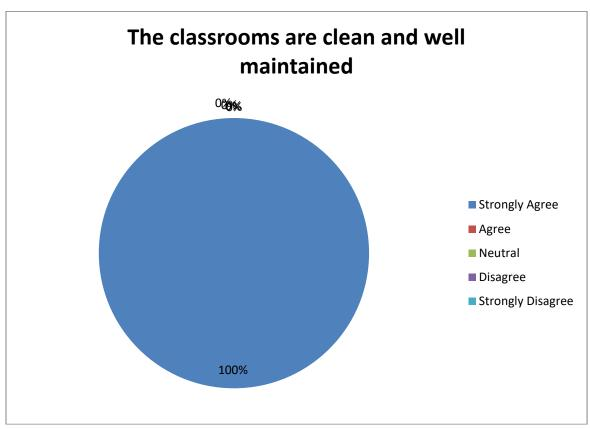







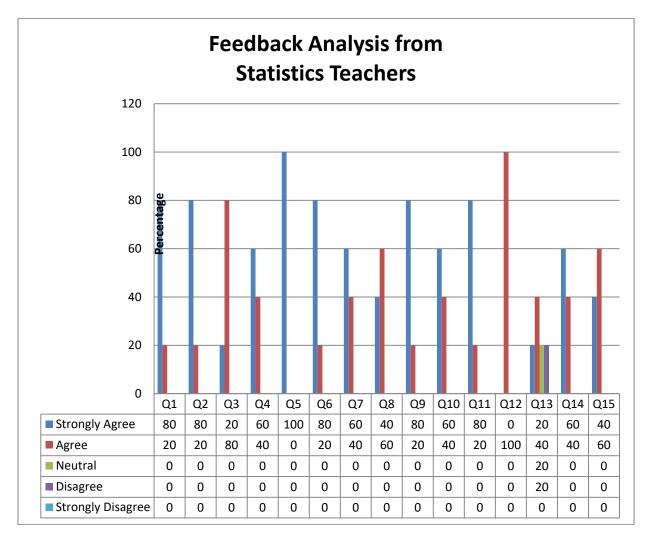


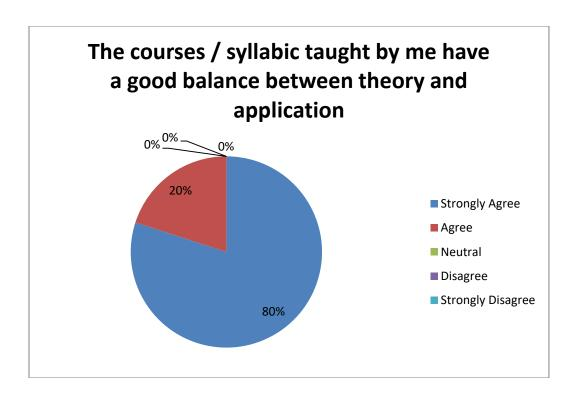


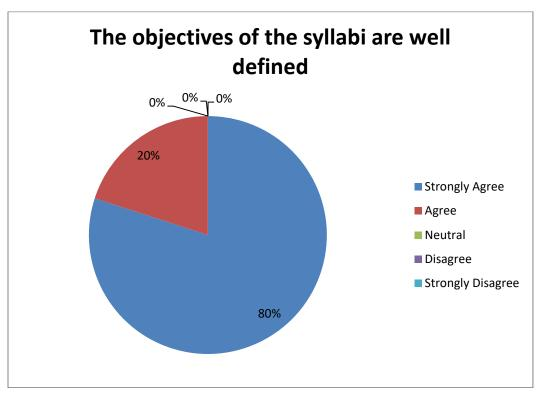


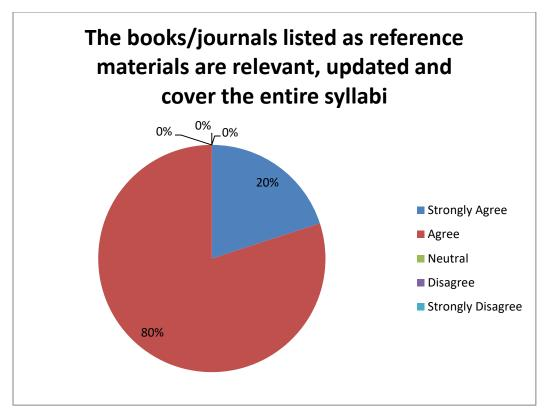


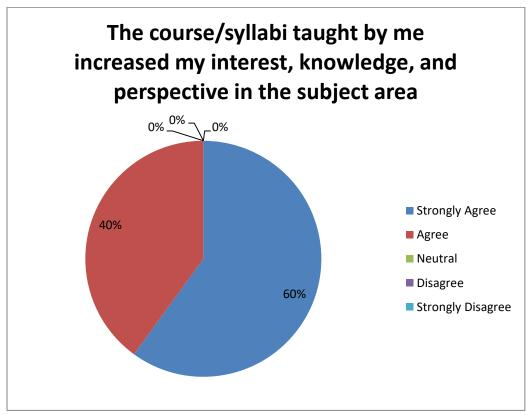
1.4.15 Teachers Feedback Form (Statistics—year wise from (2019-2020)) Total Number of Teachers : 5

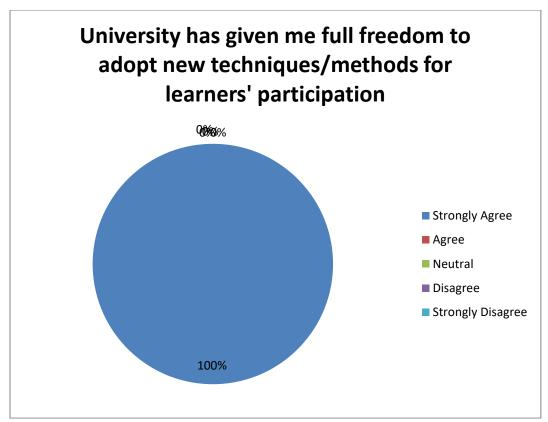


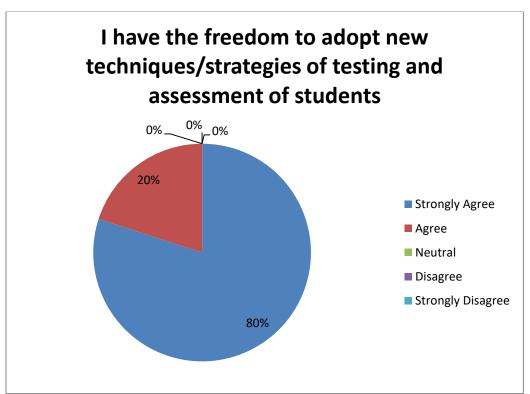


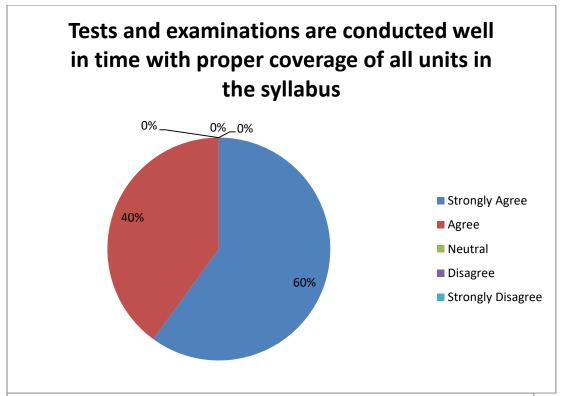


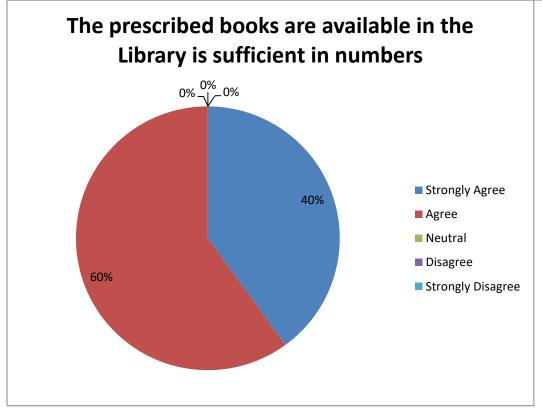


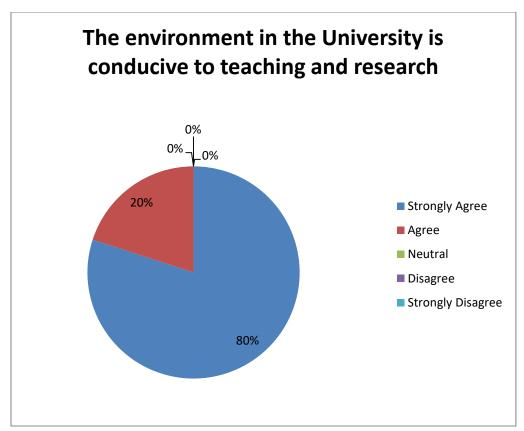


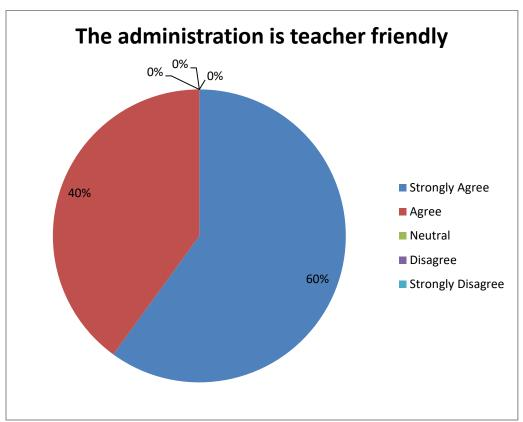


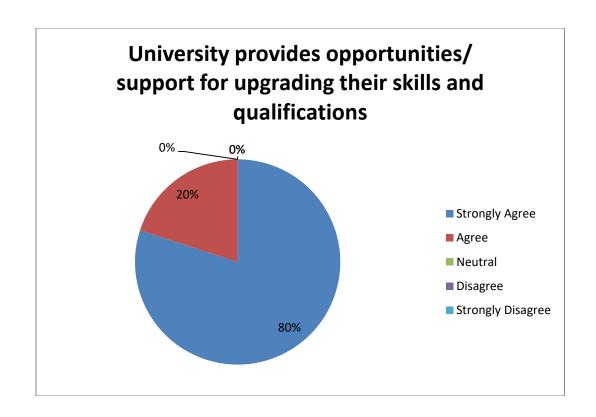


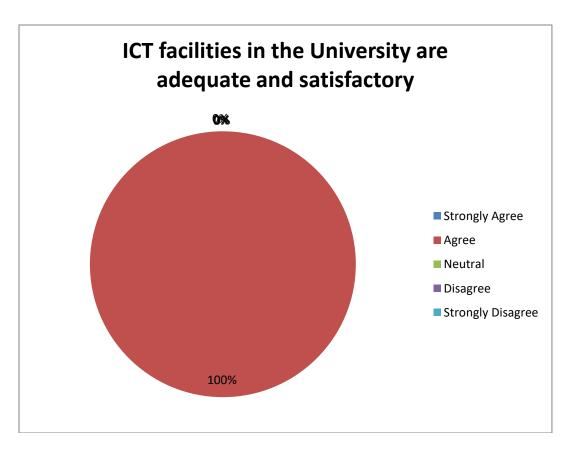


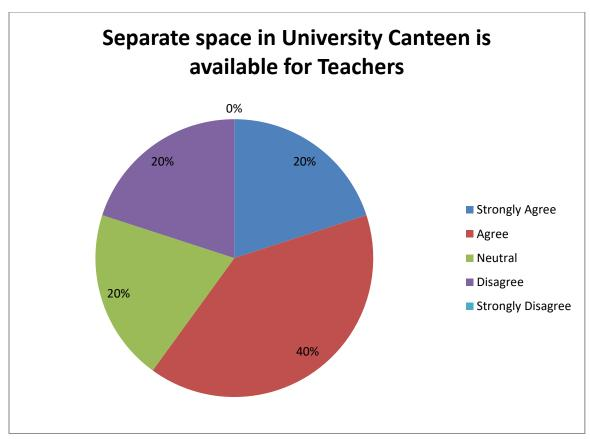


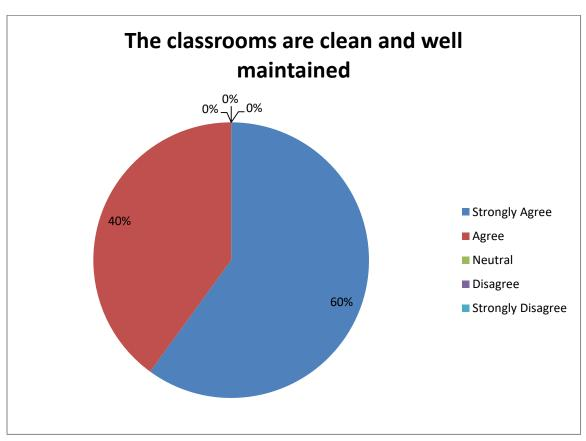


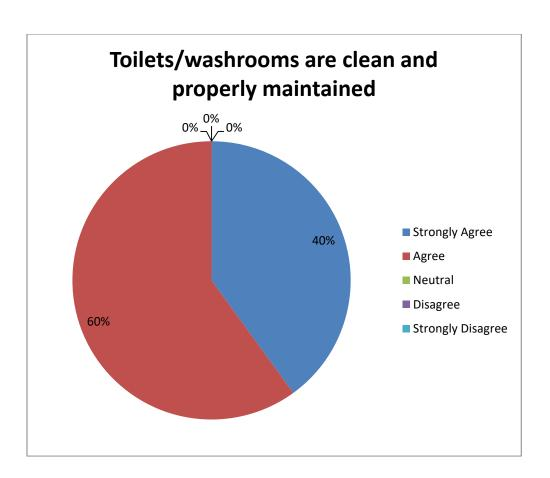




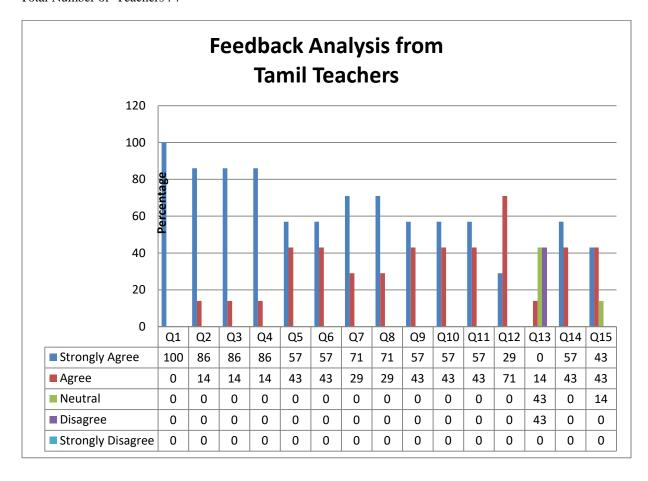


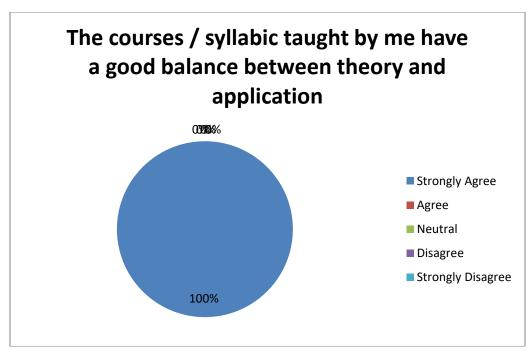


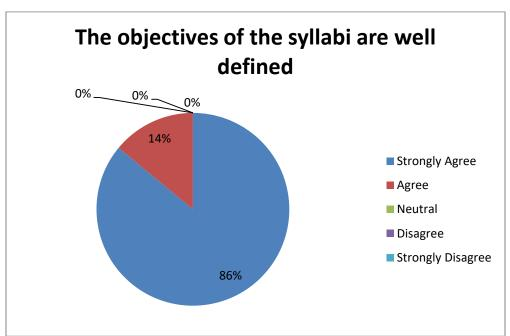


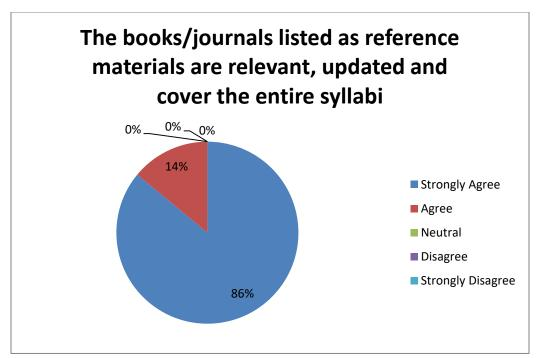


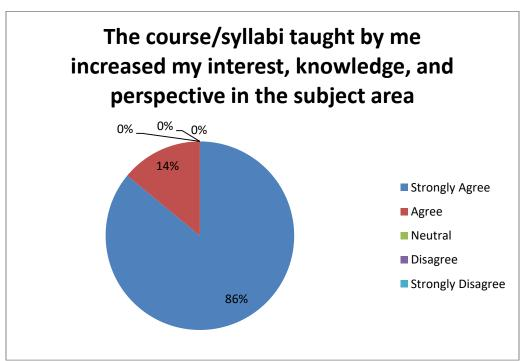
 $1.4.16\, Teachers\;$  Feedback Form (Tamil– year wise from (2019-2020)) Total Number of Teachers : 7

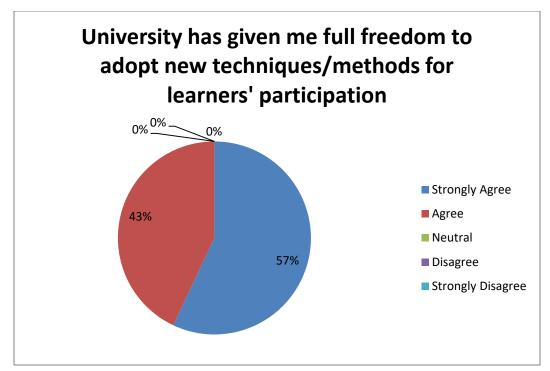


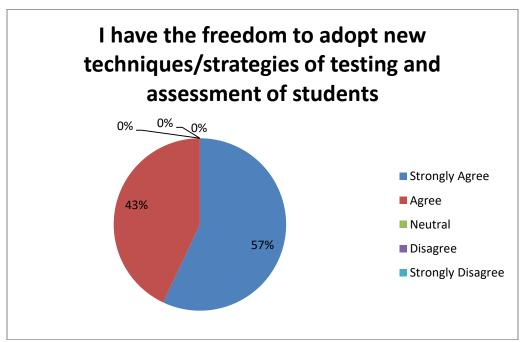


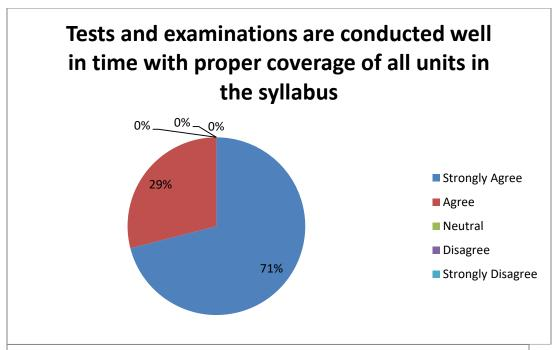


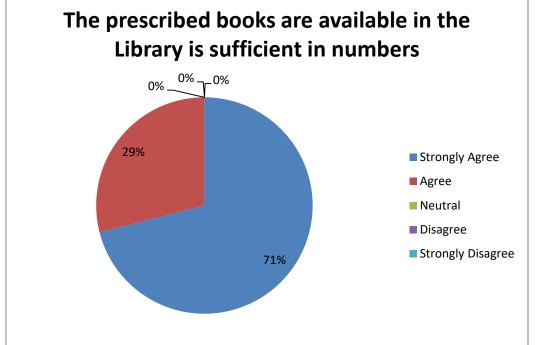


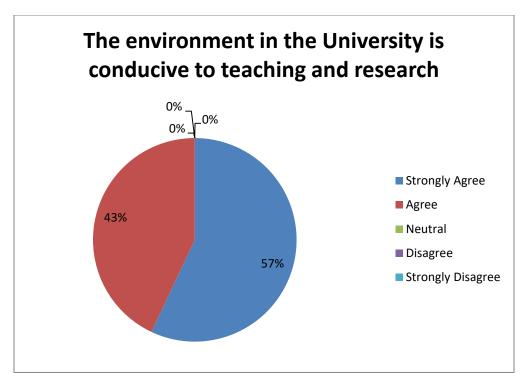


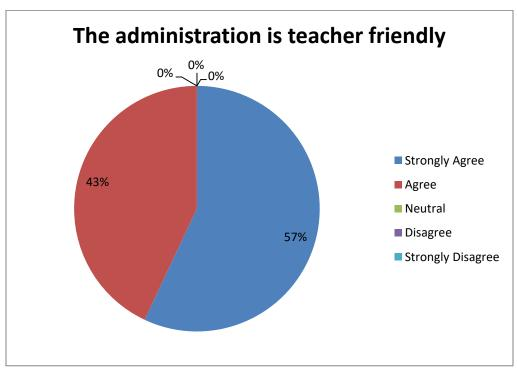


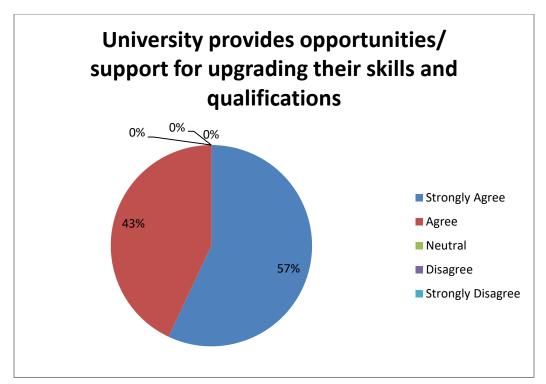


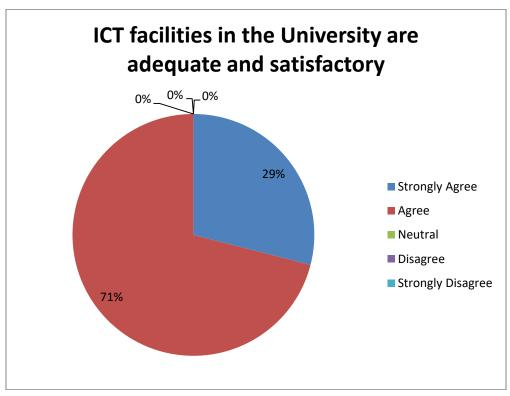


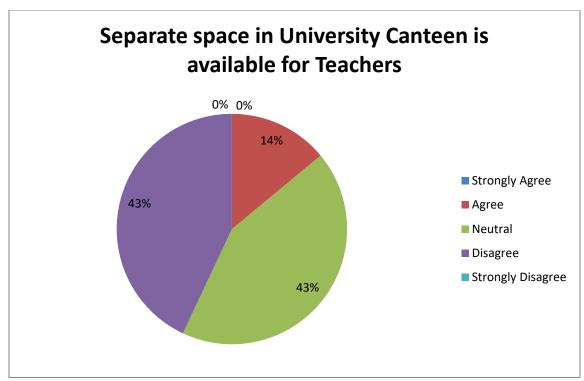


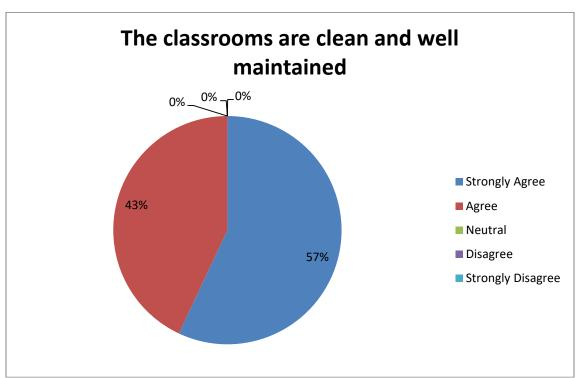


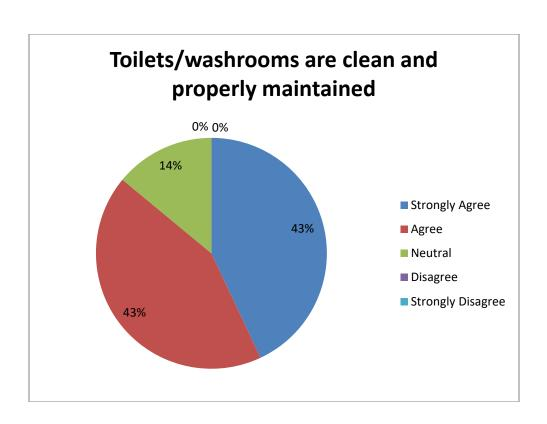




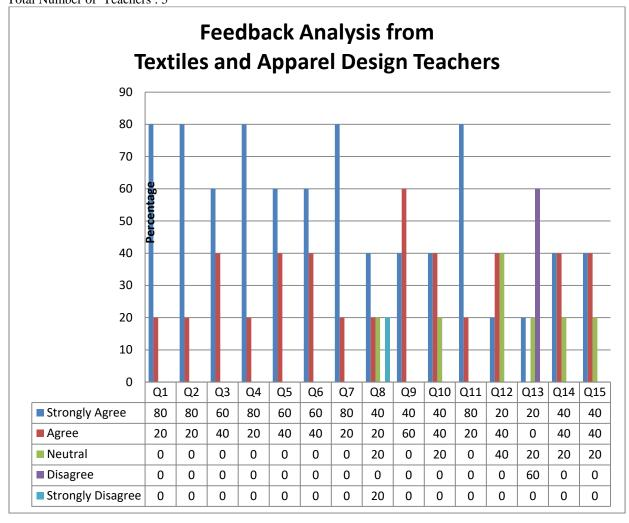


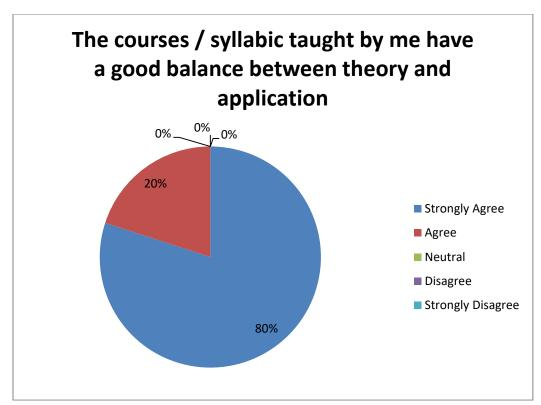


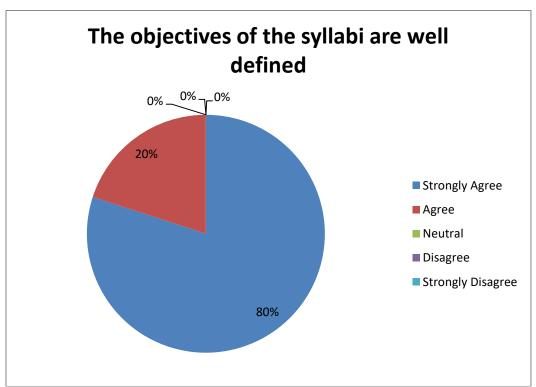


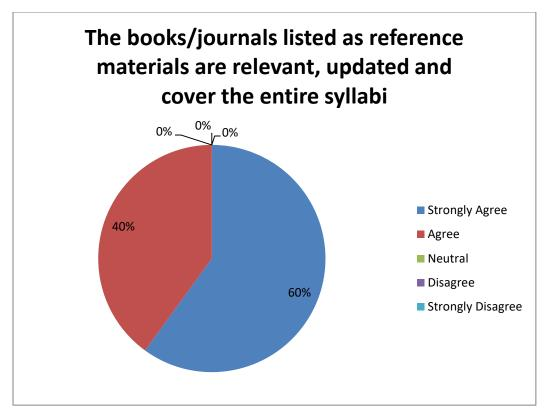


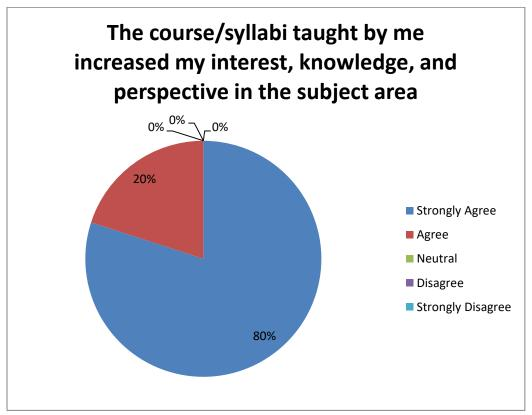
1.4.17 Teachers Feedback Form (Textiles and Apparel Design—year wise from (2019-2020)) Total Number of Teachers : 5

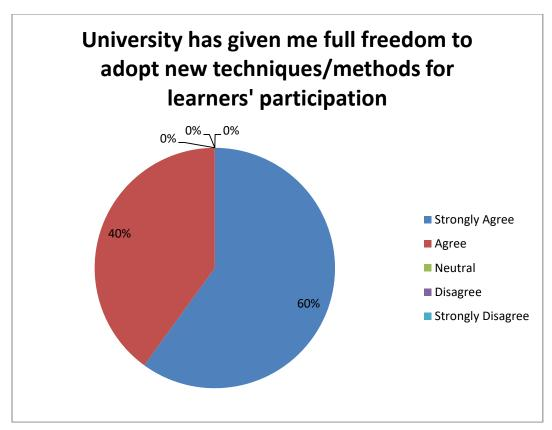


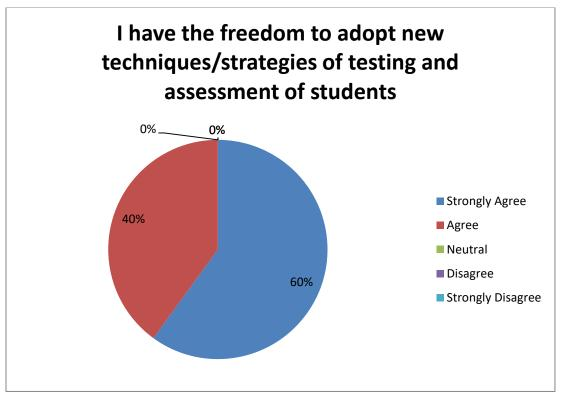


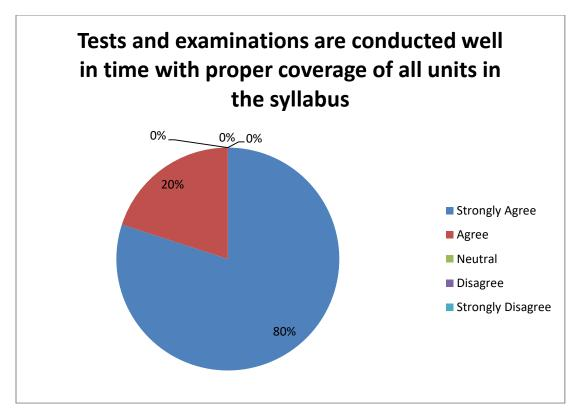


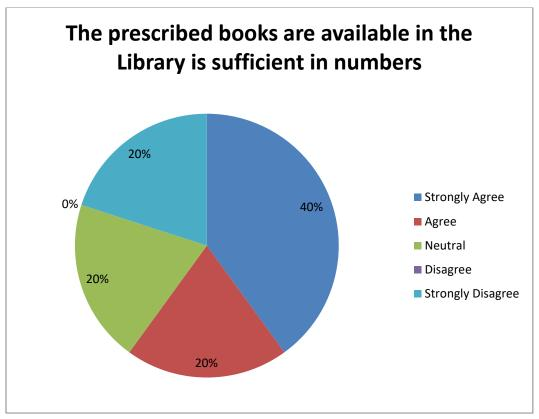


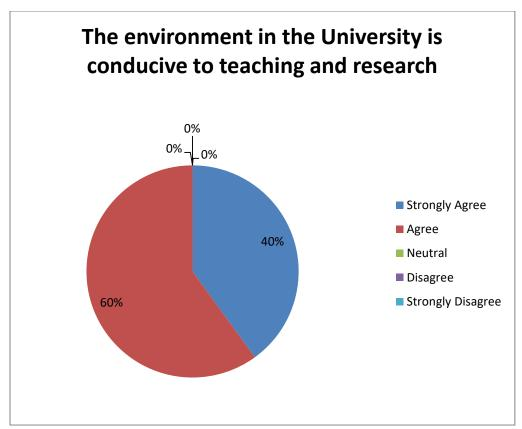


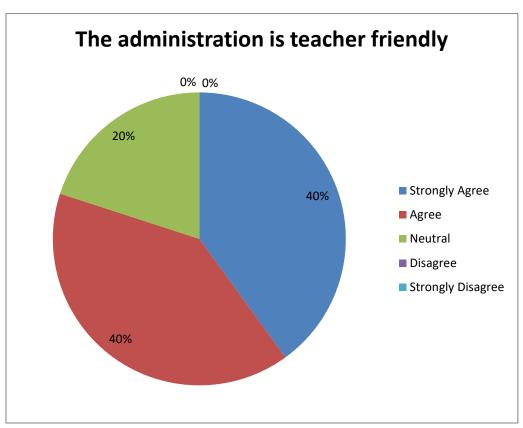


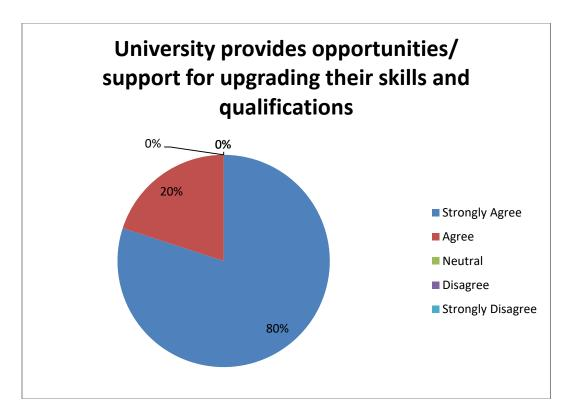


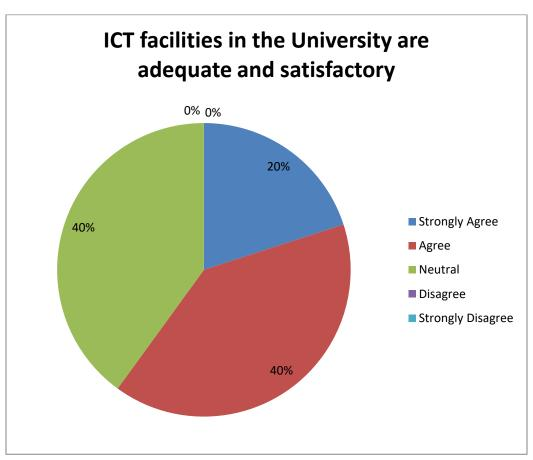


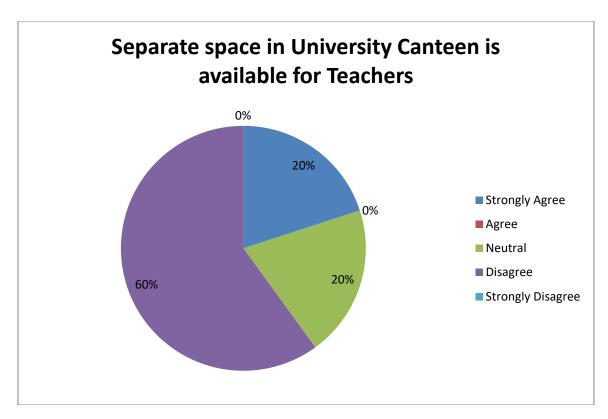


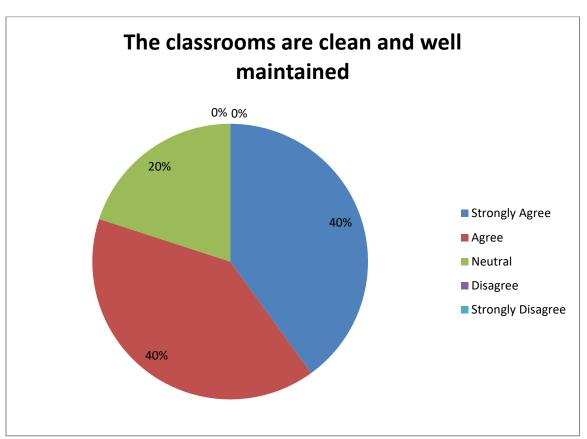







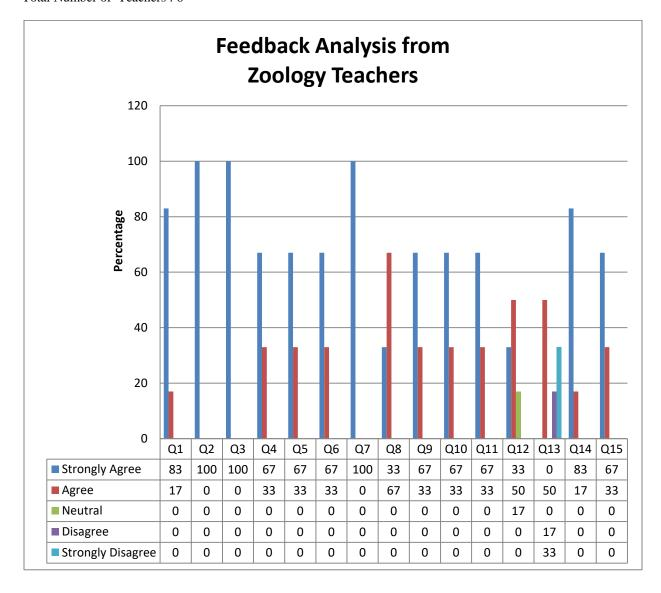


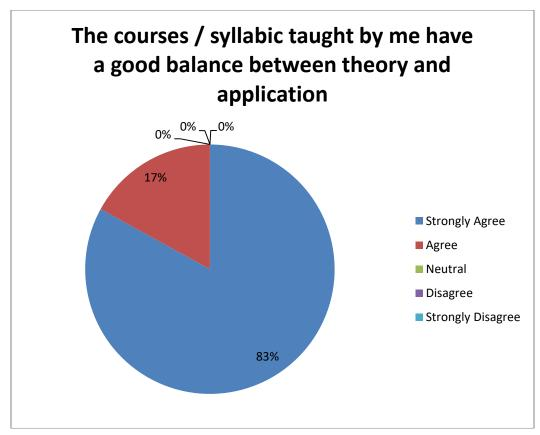


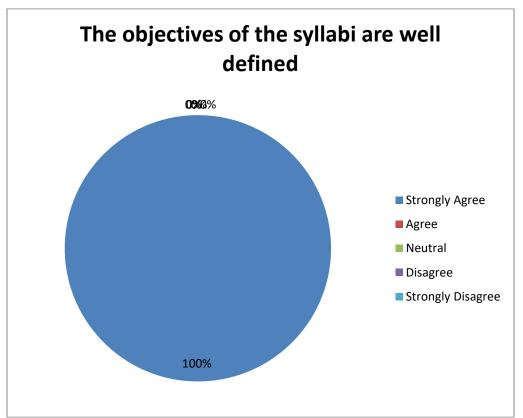


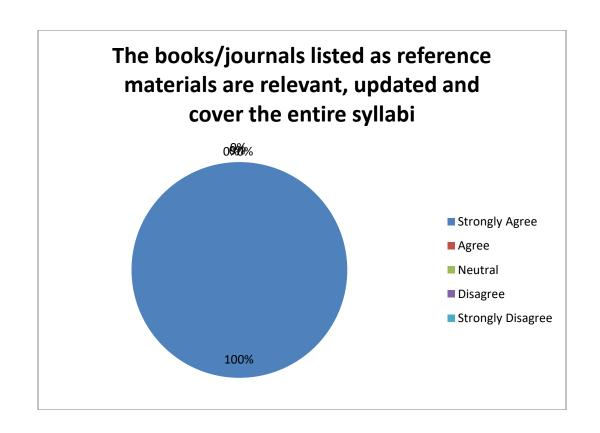


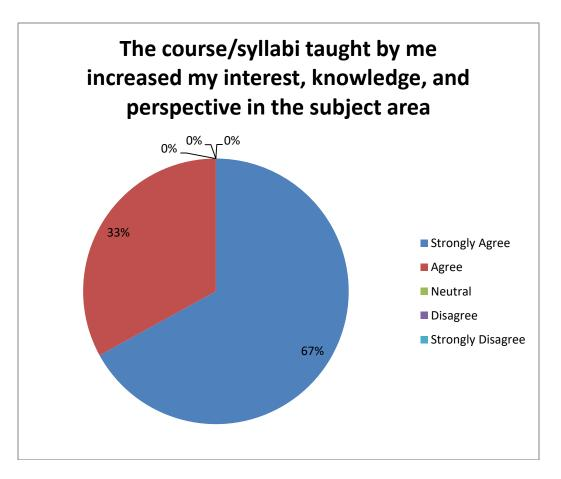
 $1.4.18 Teachers \ \ Feedback\ Form\ (Zoology-\ year\ wise\ from\ (2019-2020))$  Total Number of  $\ \ Teachers: 6$ 

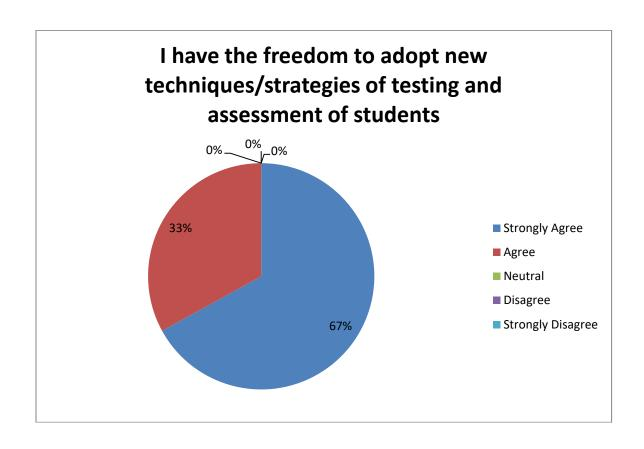


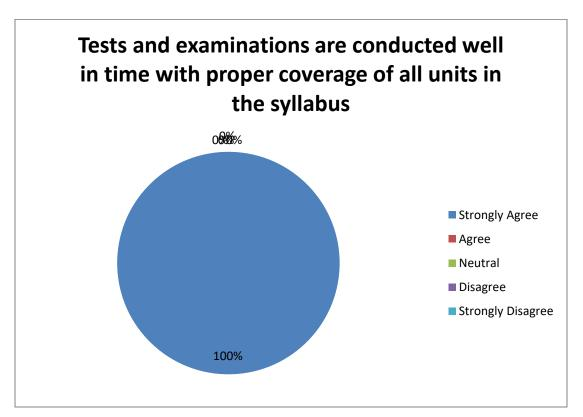


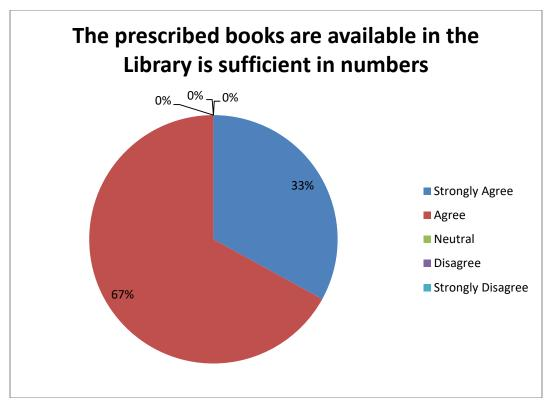


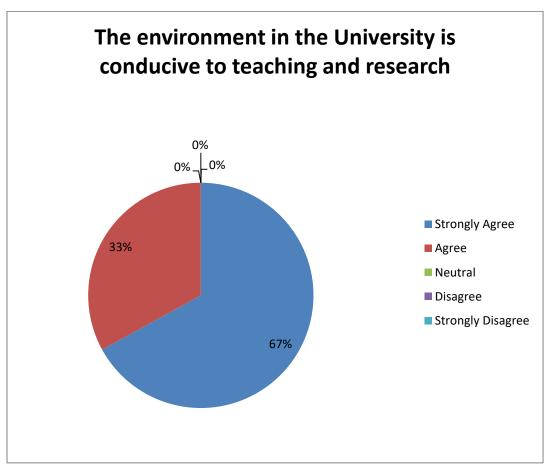


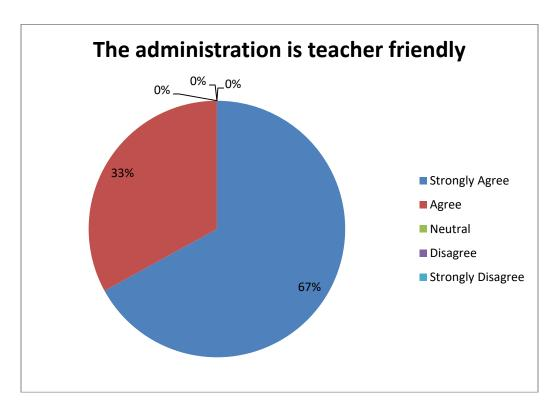


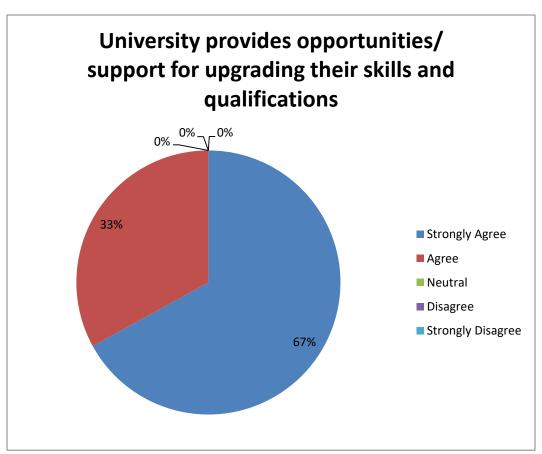


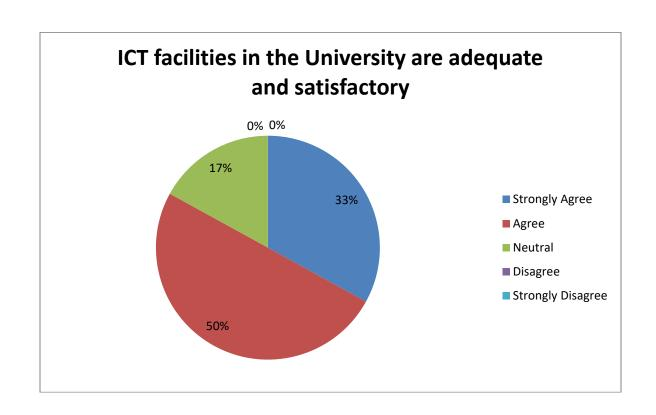


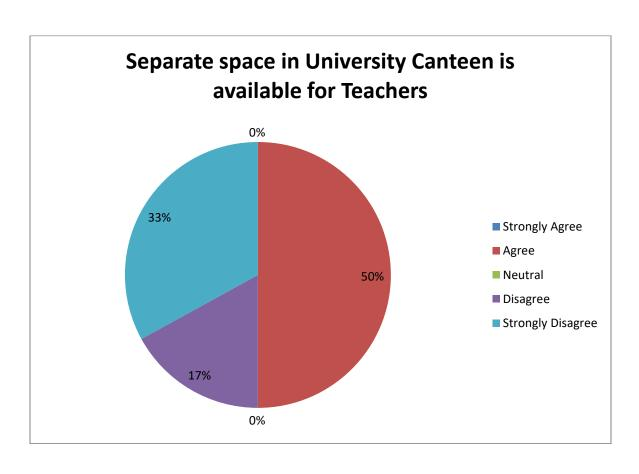


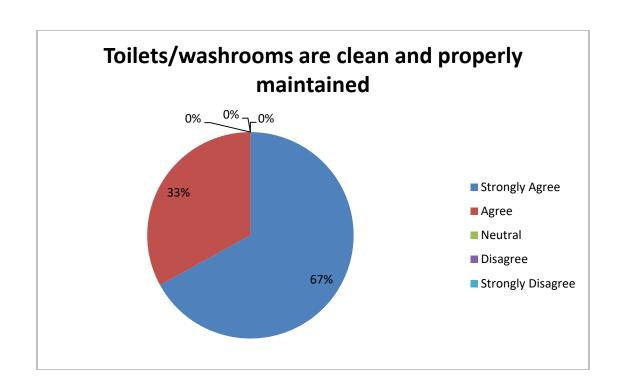


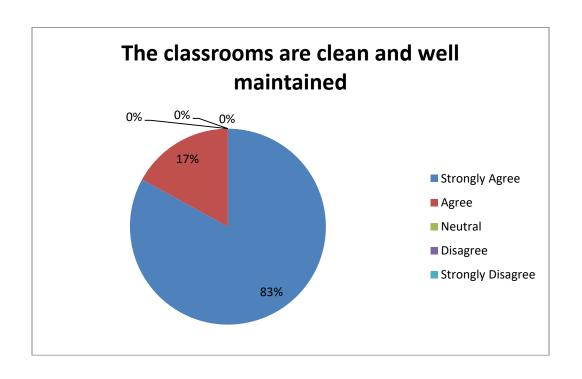


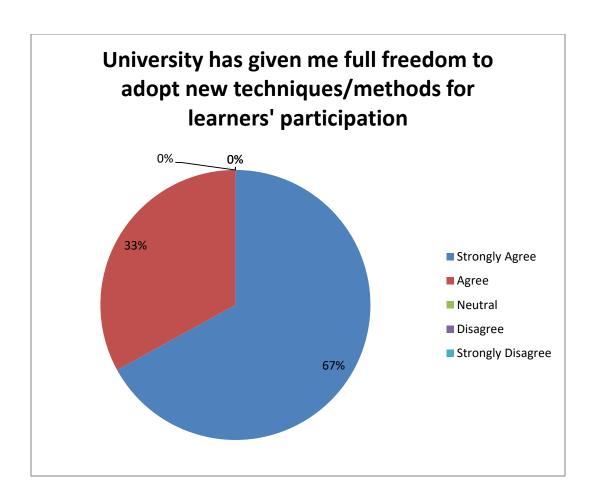












#### 3. FEEDBACK FROM EMPLOYEERS

Employers are one of the important stakeholders in the student development. The institution takes the inputs from employers' feedback, while designing of new Curriculum and also during updating of Curriculum in Board of Studies. The inputs from employers are taken very seriously. Employers' feedback is analysed by IQAC cell and action taken report is circulated to respective heads of departments.

### A) Number of feedbacks received = 268

#### B) Questions Asked

Q.NO	Questions
Q.1.	Ability to contribute to the goal of the organization
Q.2.	Planning and organization skills
Q.3.	Communication skills and Soft skills
Q.4.	Obedience and relationship with seniors
Q.5.	Leadership, Team spirit and Initiative
Q.6.	Relationship with peers / subordinates
Q.7.	Willingness to learn new techniques, adopt new ideas etc.
Q.8.	Ability to use workplace etiquette
Q.9.	Ability to solve workplace problems
Q.10.	Innovation and creativity
Q.11.	Involvement in social activities
Q.12.	Simplicity and sense of belongingness
Q.13.	Respect for values in life

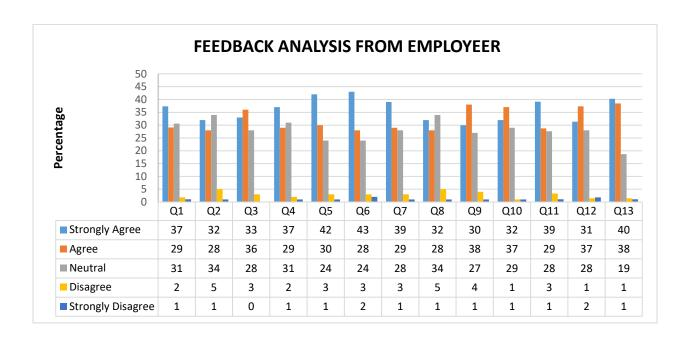
	Number of Respondents													
Rating	Q1	Q2	Q3	Q4	Q5	Q6	Q7	Q8	Q9	Q10	Q11	Q12	Q13	
5	100	86	88	99	113	115	105	86	80	86	105	84	108	
4	78	75	96	78	80	75	78	75	102	99	77	100	103	
3	82	91	75	83	64	64	75	91	72	78	74	75	50	
2	5	13	8	5	8	8	8	13	11	3	9	4	4	
1	3	3	0	3	3	5	3	3	3	3	3	5	3	

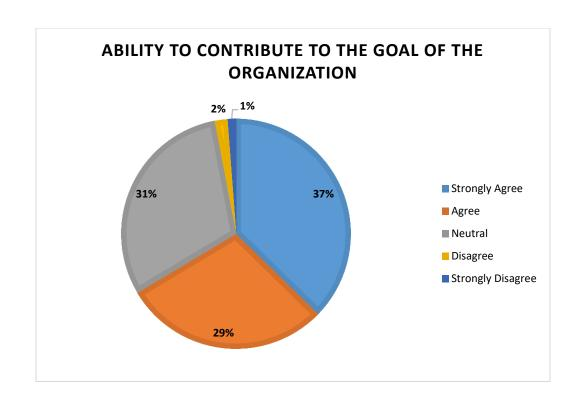
# C) Analysis in terms of Count and percentage

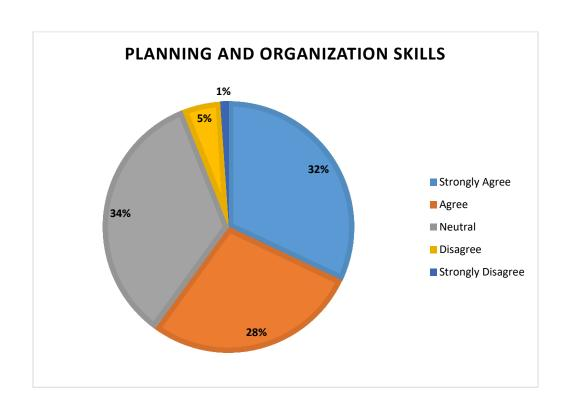
	Percentage of Rating														
R	Q1	Q2	Q3	Q4	Q5	Q6	Q7	Q8	Q9	Q10	Q11	Q12	Q13		
5	37	32	33	37	42	43	39	32	30	32	39	31	40		
4	29	28	36	29	30	28	29	28	38	37	29	37	38		
3	31	34	28	31	24	24	28	34	27	29	28	28	19		
2	2	5	3	2	3	3	3	5	4	1	3	1	1		
1	1	1	0	1	1	2	1	1	1	1	1	2	1		

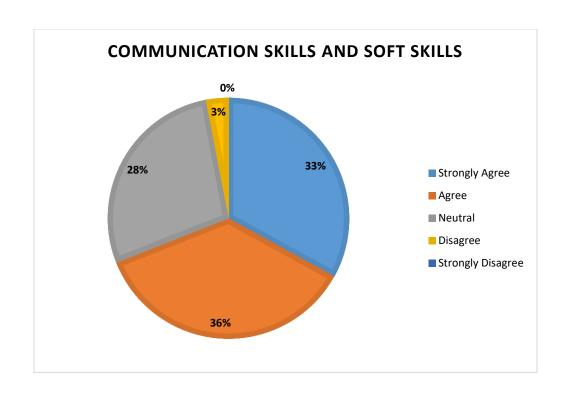
Note: 5 denotes 'Strongly Agree, 4 denotes 'Agree', 3 denotes 'Neutral', 2 denotes 'Disagree' and 1 denotes 'Strongly Disagree', R denotes 'Rating'

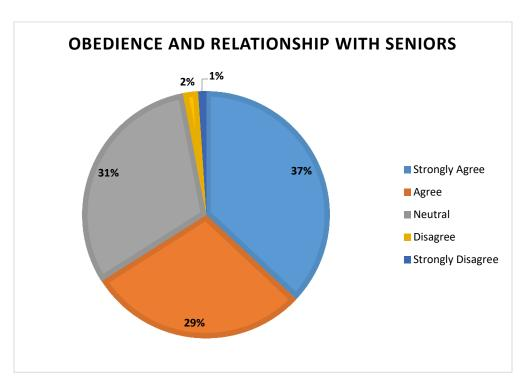
### D) Graphical presentation of Employers feedback

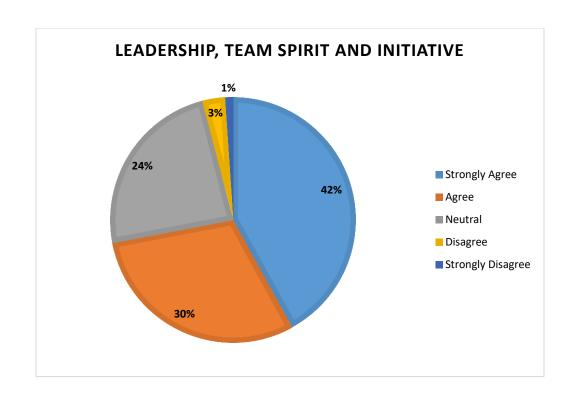


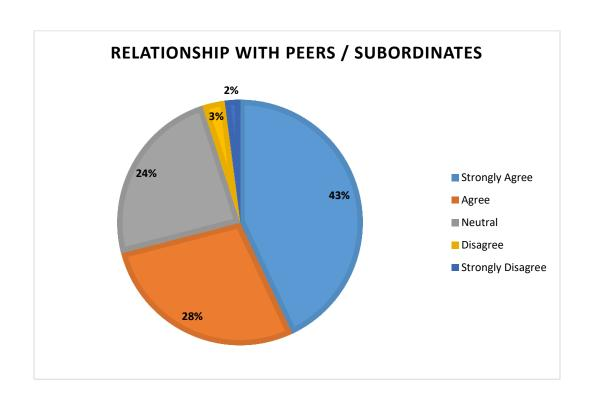


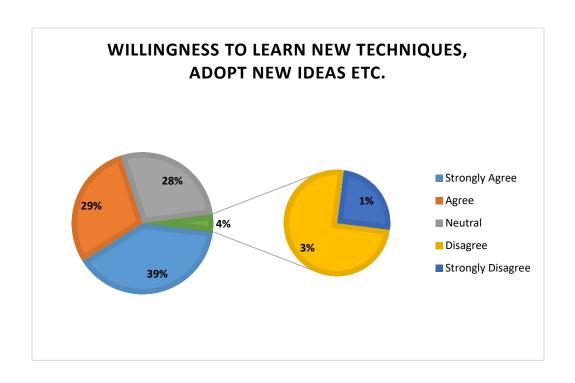


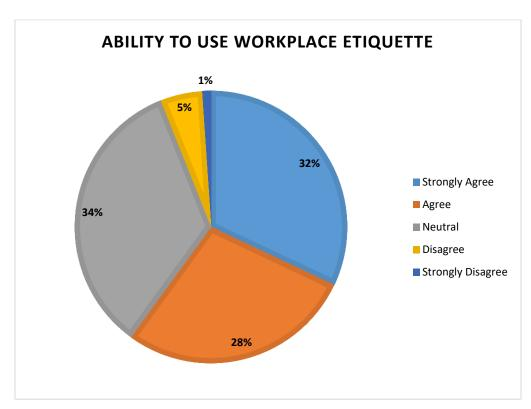


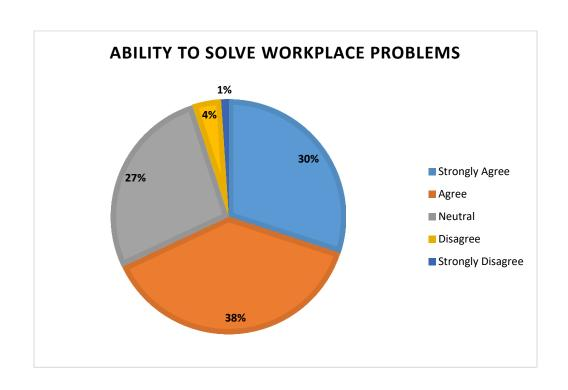


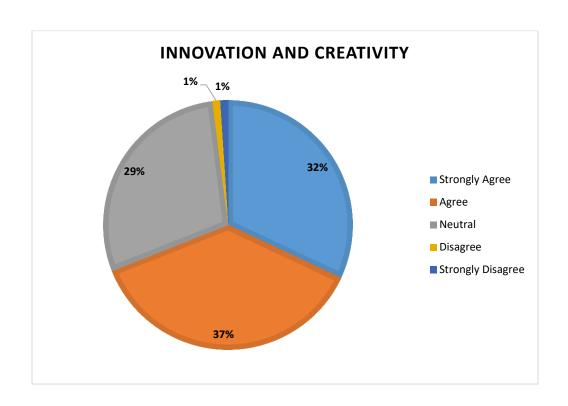


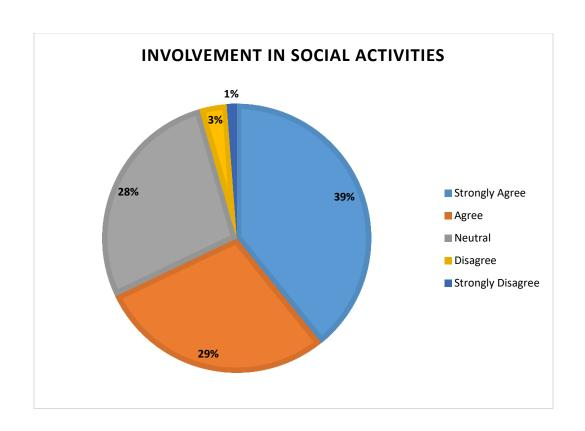


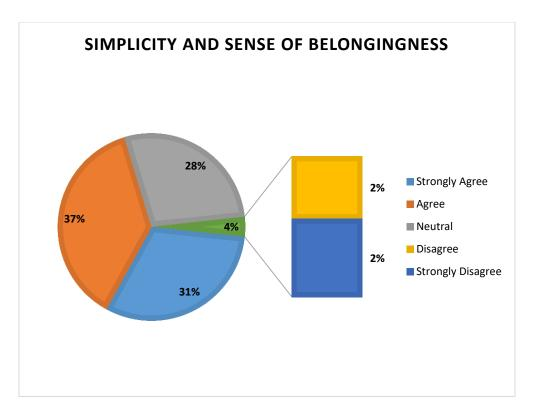


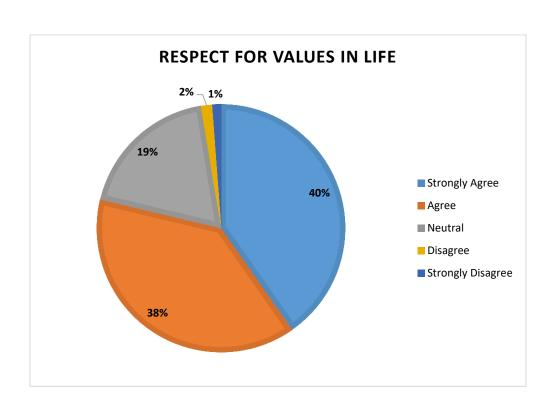












### 4. FEEDBACK FROM ALUMINI

Alumni form an essential part, in designing and Reviewing of Curriculum. The feedbacks from alumni are taken during Board of Studies meeting and during alumni meets held annually. Their views on Curriculum, employability and visibility of institutions are taken by Head of Departments and Alumni Association and sent to IQAC.

### A) Number of feedback received = 1765

## B) Questions Asked

Q.NO	Questions
Q.1.	Your opinion, please rate [Admission Procedure]
Q.2.	Your opinion, please rate [Fee Structure]
Q.3.	Your opinion, please rate [Campus Environment]
Q.4.	Your opinion, please rate [Infrastructure and Lab facilities]
Q.5.	Your opinion, please rate [Faculty]
Q.6.	Your opinion, please rate [Quality of Teaching and Learning Process]
Q.7.	Your opinion, please rate [Standards of Curriculum and Syllabi]
Q.8.	Your opinion, please rate [Project Guidance]
Q.9.	Your opinion, please rate [Examination System]
Q.10.	Your opinion, please rate [Library Facilities]
Q.11.	Your opinion, please rate [Training and Placement]
Q.12.	Your opinion, please rate [Canteen Facilities]
Q.13.	Your opinion, please rate [Hostel Facilities]
Q.14.	Your opinion, please rate [Alumni Interaction]
Q.15.	Your opinion, please rate [Relevance of Curriculum to the Job]

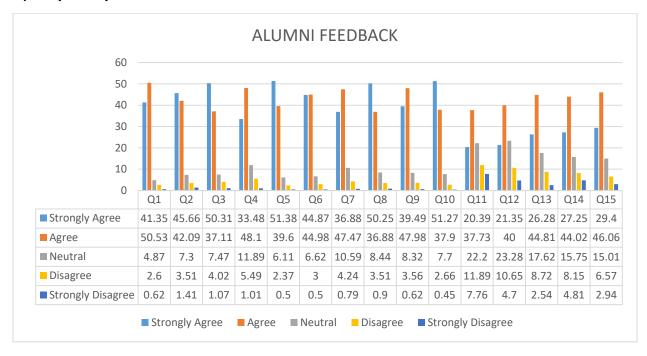
		Number of Respondents													
Rating	Q1	Q2	Q3	Q4	Q5	Q6	Q7	Q8	Q9	Q10	Q11	Q12	Q13	Q14	Q15
5	730	806	888	591	907	792	651	887	697	905	360	377	464	481	519
4	892	743	655	849	699	794	838	651	847	669	666	706	791	777	813
3	86	129	132	210	108	117	187	149	147	136	392	411	311	278	265
2	46	62	71	97	42	53	75	62	63	47	210	188	154	144	116
1	11	25	19	18	9	9	14	16	11	8	137	83	45	85	52

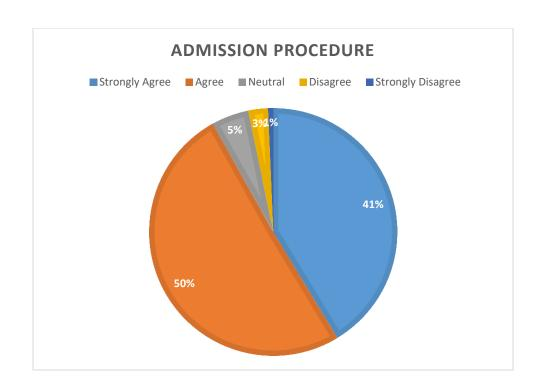
	Percentage of Rating														
Rating	Q1	Q2	Q3	Q4	Q5	Q6	Q7	Q8	Q9	Q10	Q11	Q12	Q13	Q14	Q15
5	41	46	50	34	51	45	37	50	39	51	20	21	26	27	9
4	51	42	37	48	40	45	47	37	48	38	38	40	45	44	46
3	5	7	8	12	6	7	11	8	8	8	22	23	18	16	15
2	2	4	4	5	2	3	4	4	4	3	12	11	9	8	7
1	1	1	1	1	1	0	1	1	1	0	8	5	2	5	3

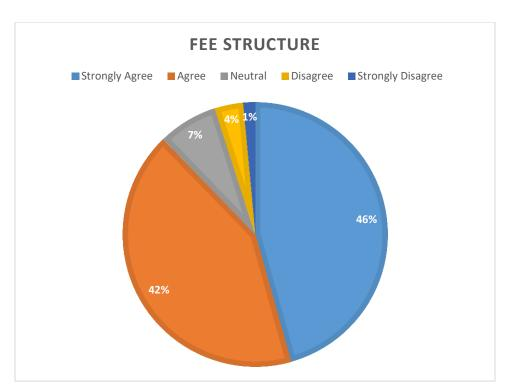
C) Analysis in terms of Count and percentage

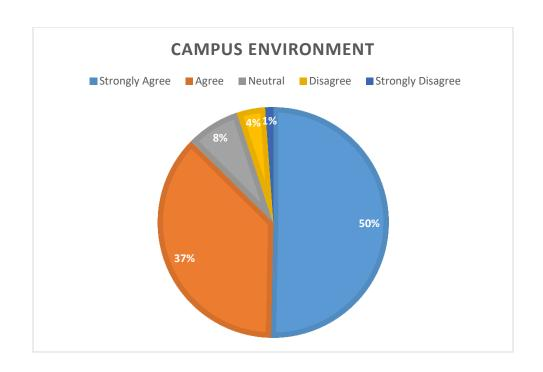
Note: 5 denotes 'Excellent, 4 denotes 'Good', 3 denotes 'Fair, 2 denotes 'Satisfactory' and 1 denotes 'Unsatisfactory'

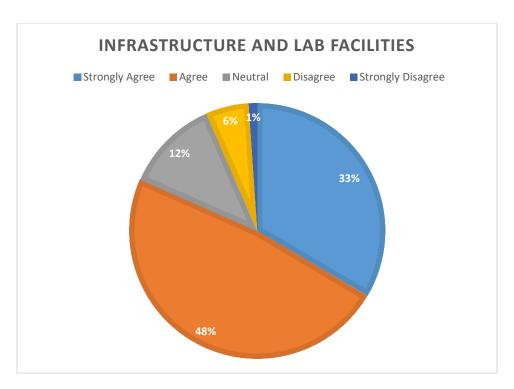
### D) Graphical presentation of Alumni feedback on curriculum

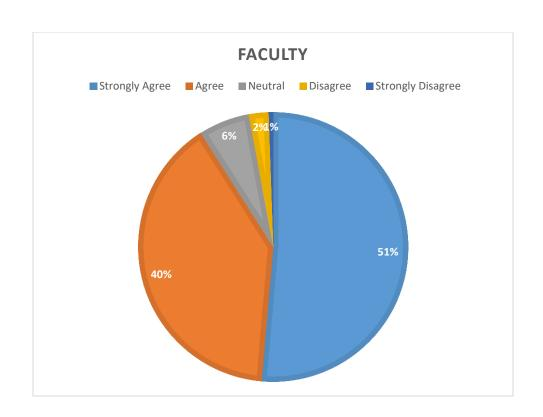


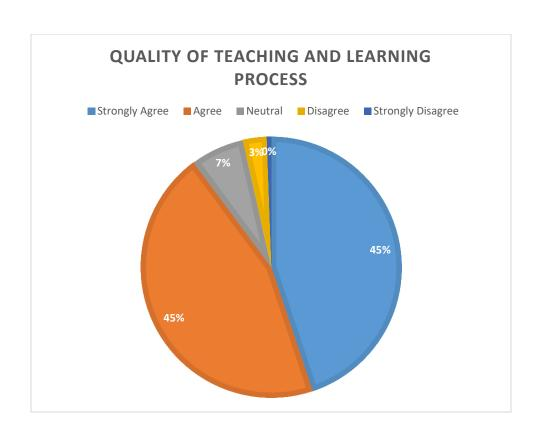


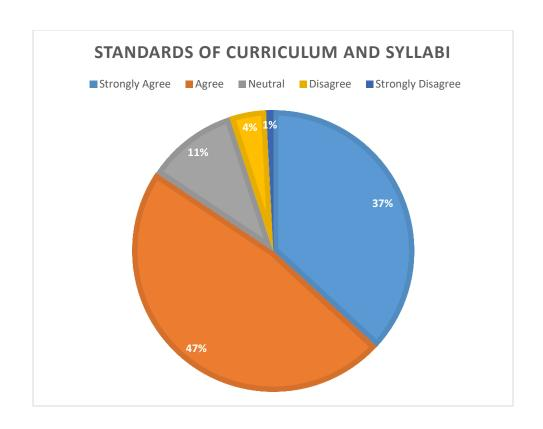


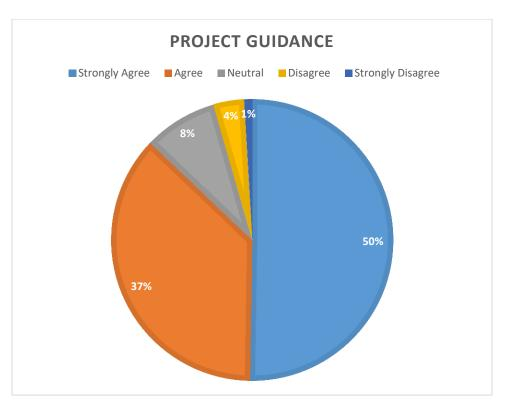


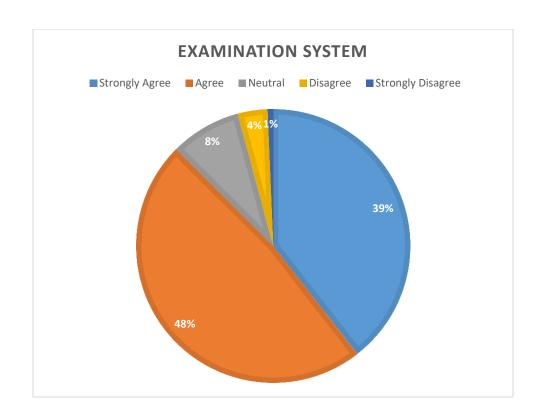


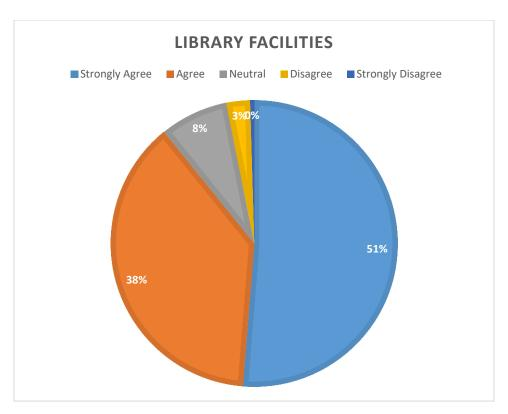


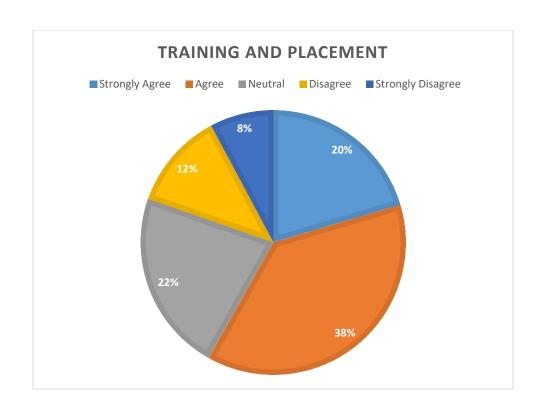


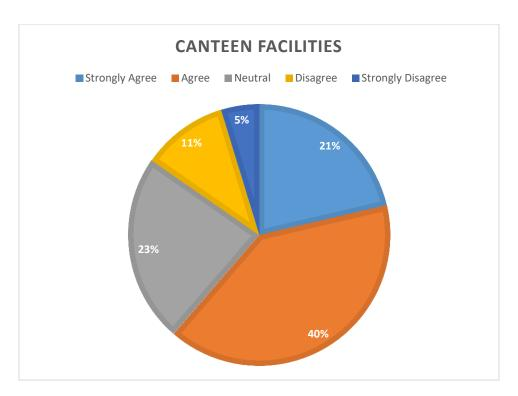


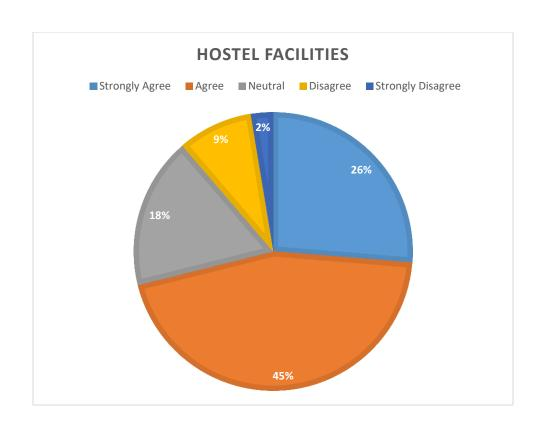


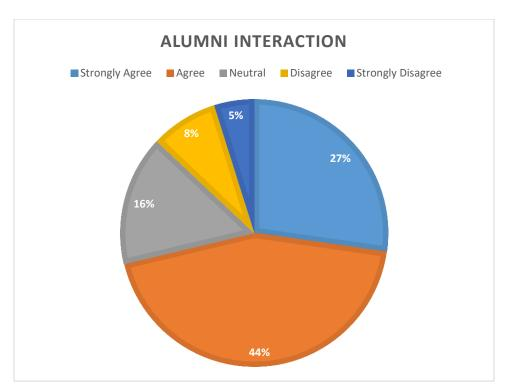


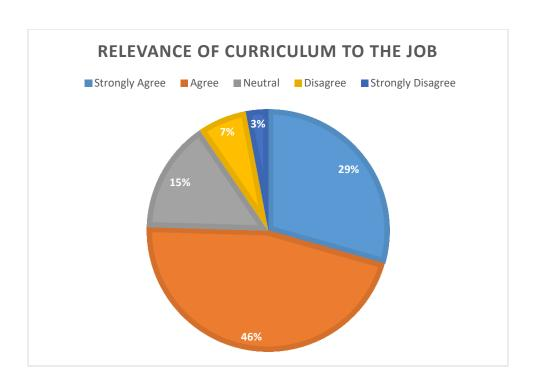




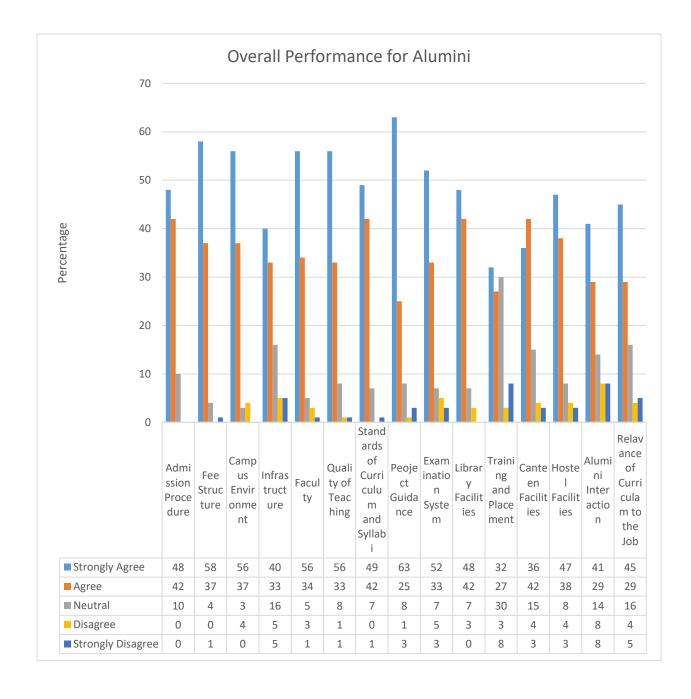


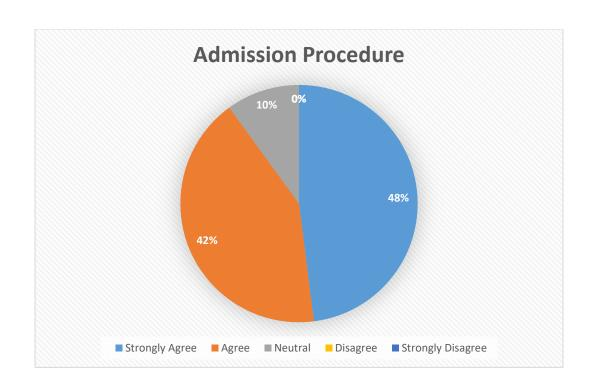


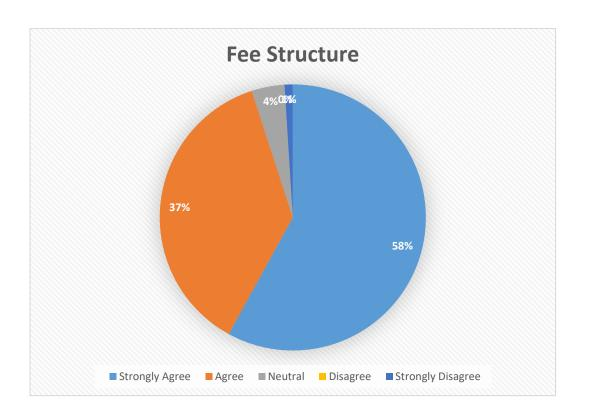


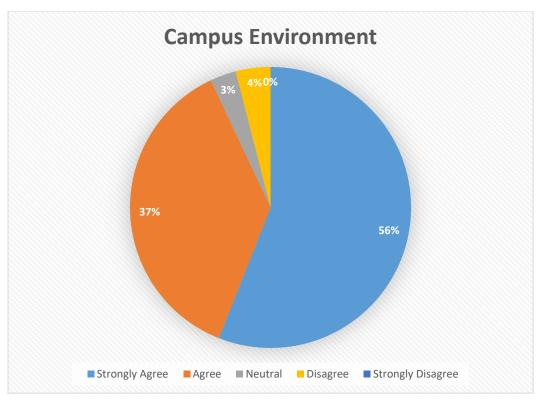


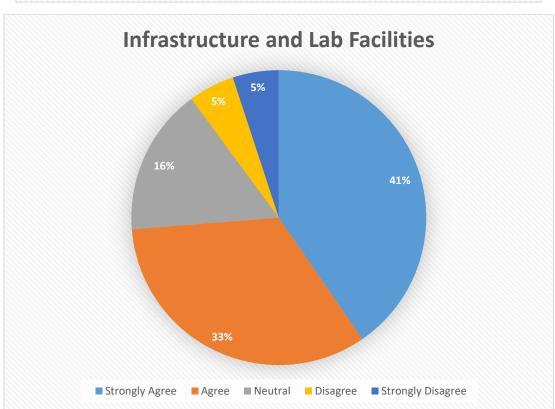
### 1.4.1 Alumni Feedback form - Biochemistry Year wise (2019-2020)

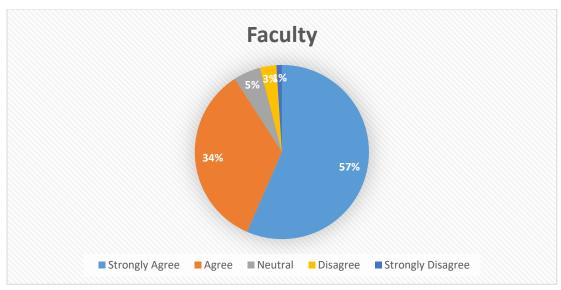


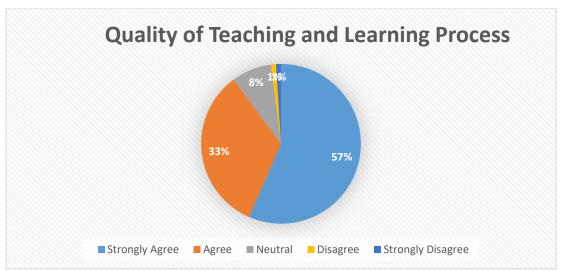


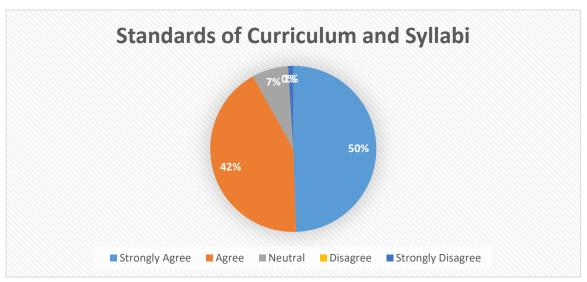


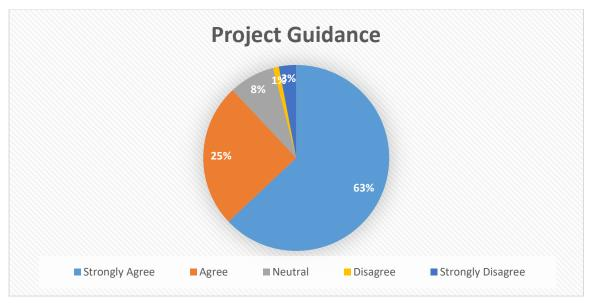





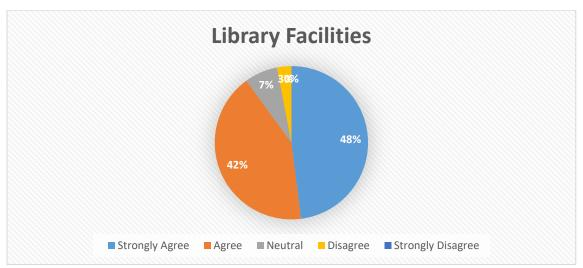




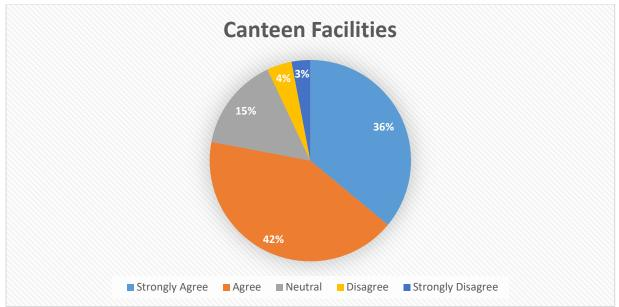




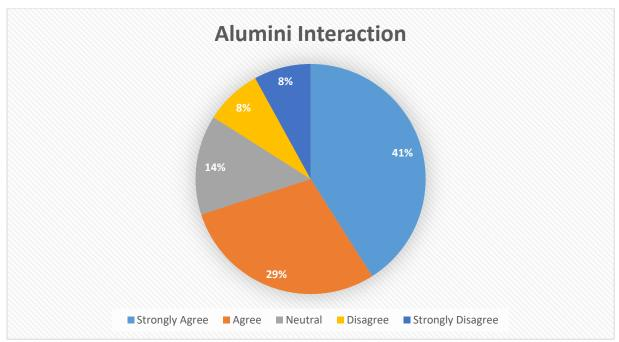


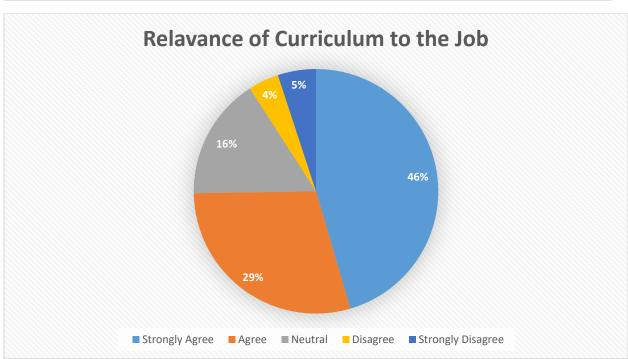




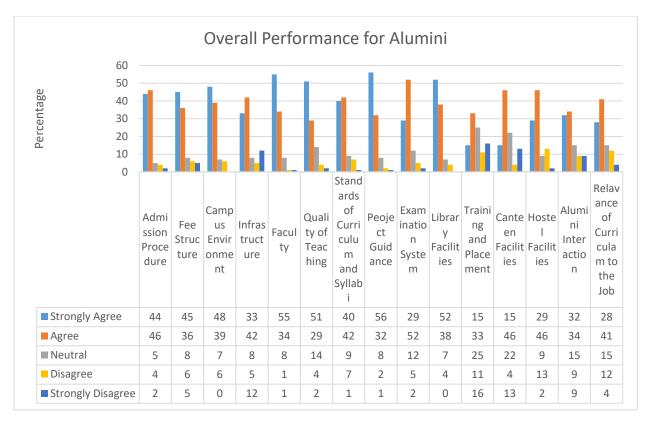


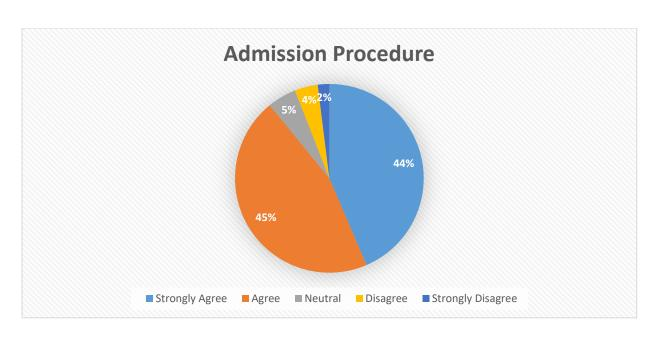


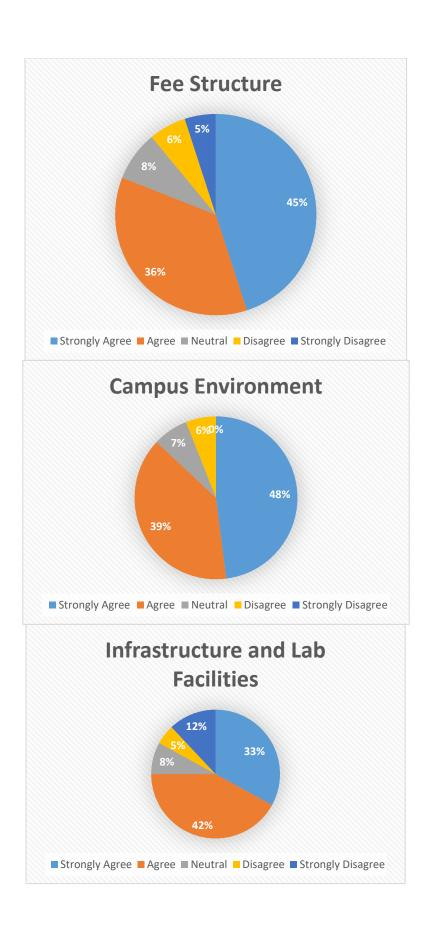


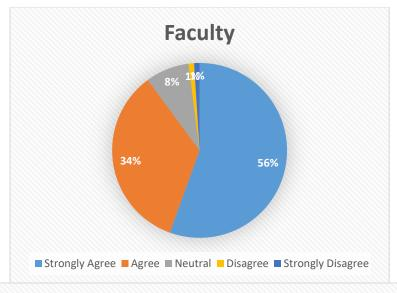


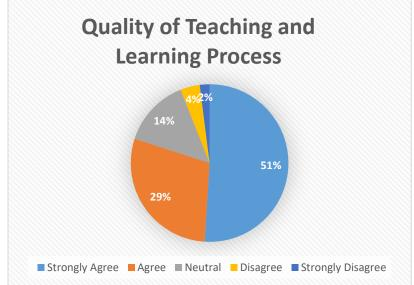
# 1.4.1 Alumni Feedback form – Biotechnology Year wise (2019-2020)

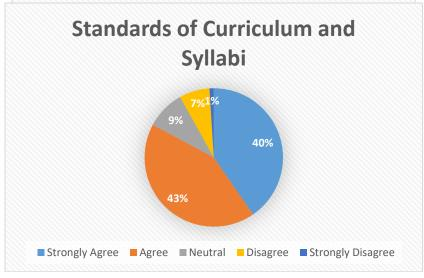


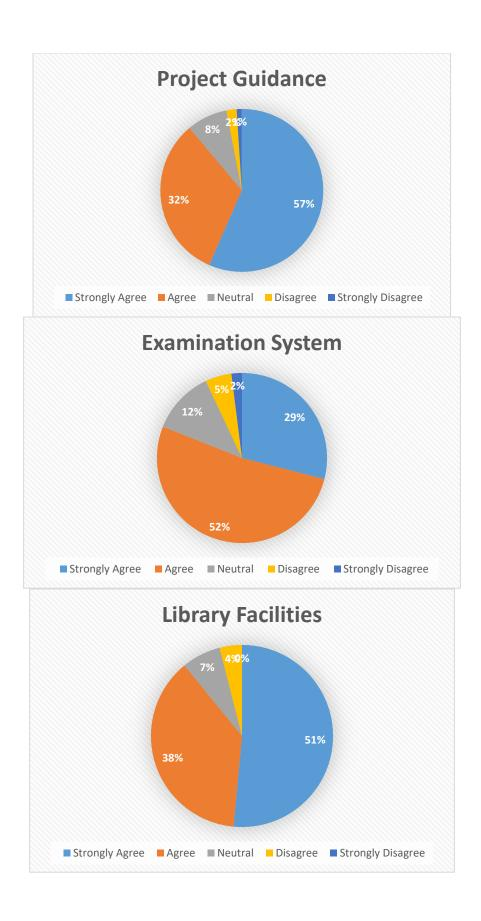


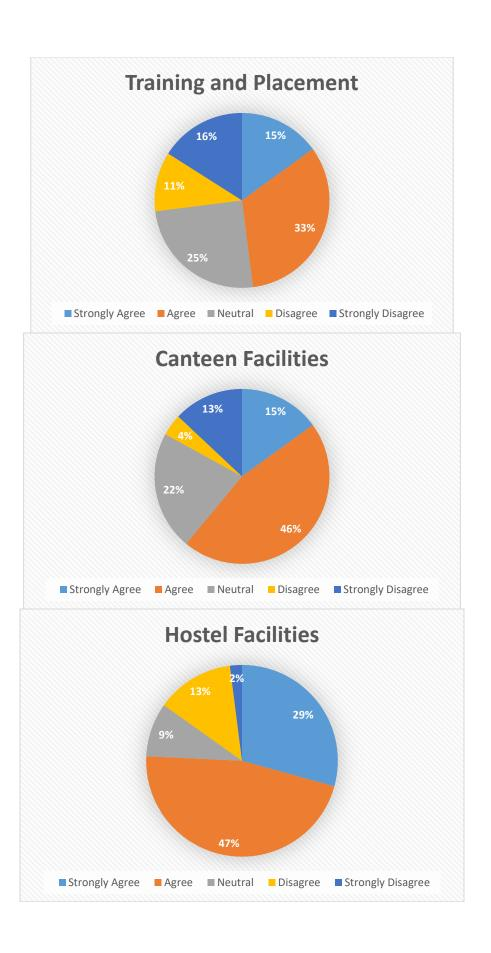


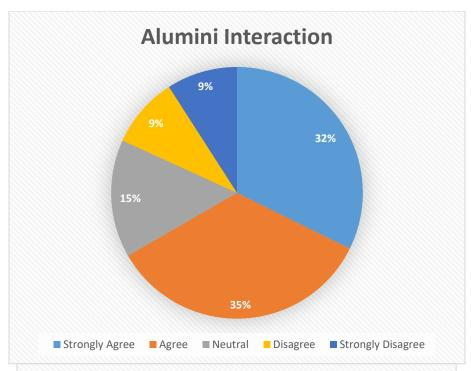


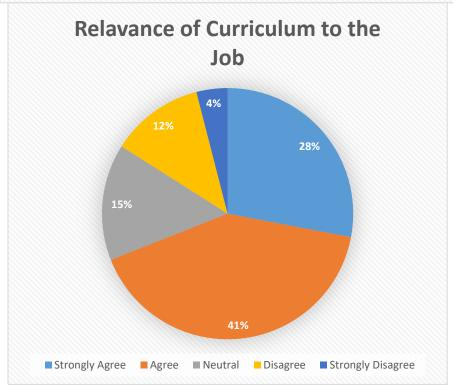




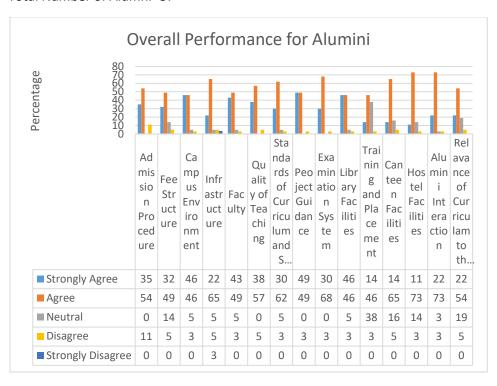


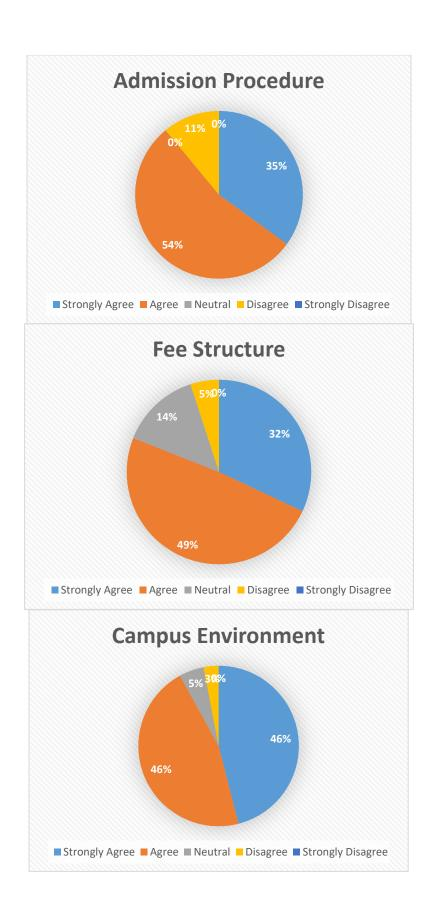


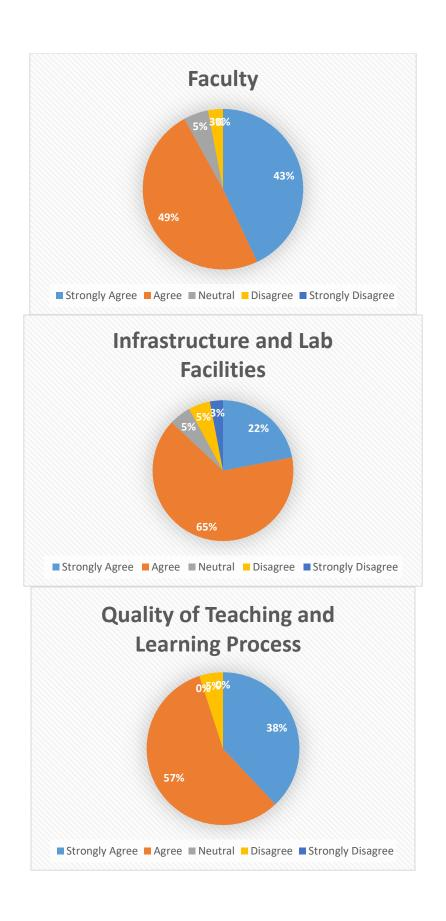


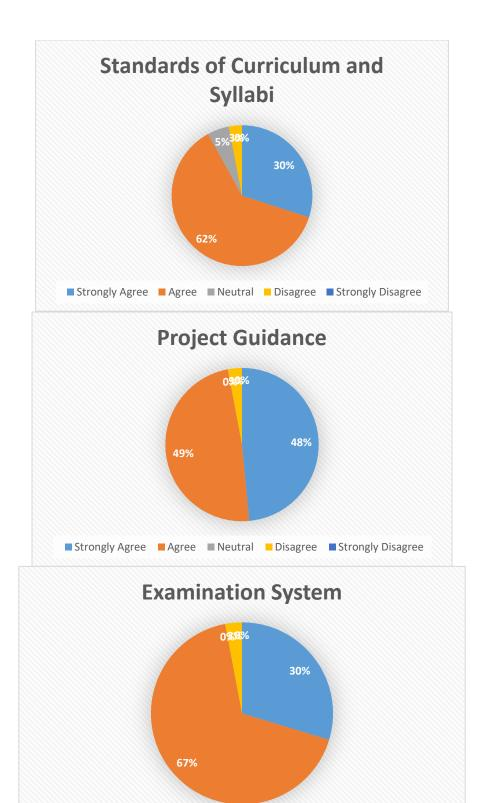


# 1.4.1 Alumni Feedback form – Botany Year wise (2019-2020)

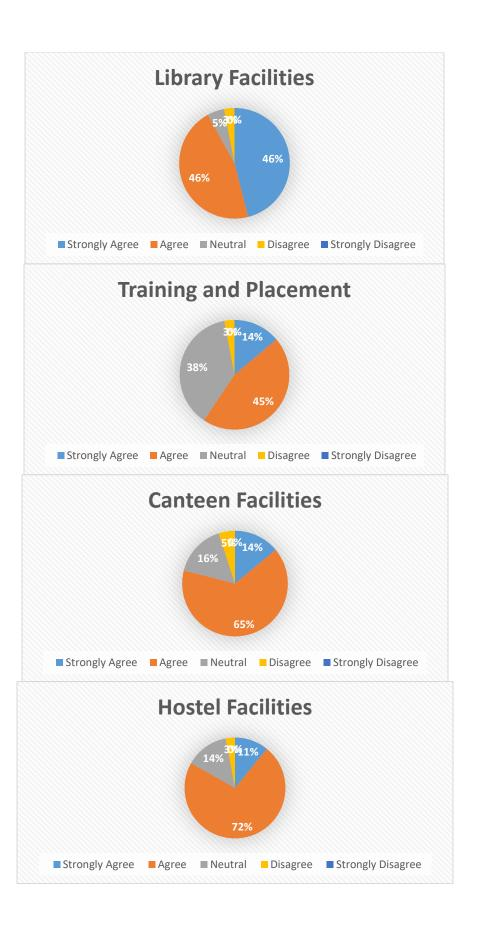


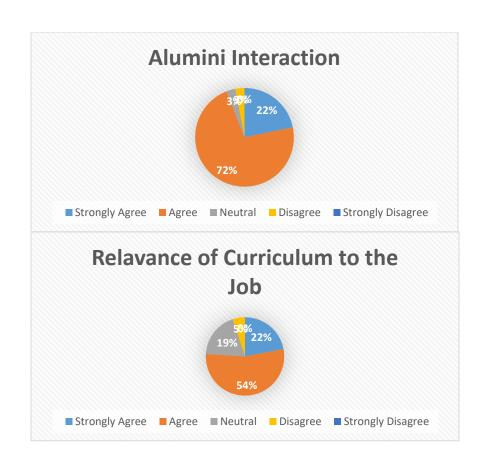




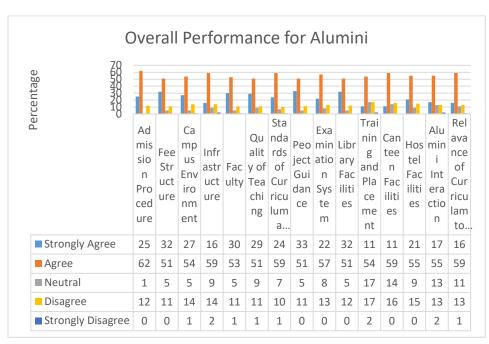


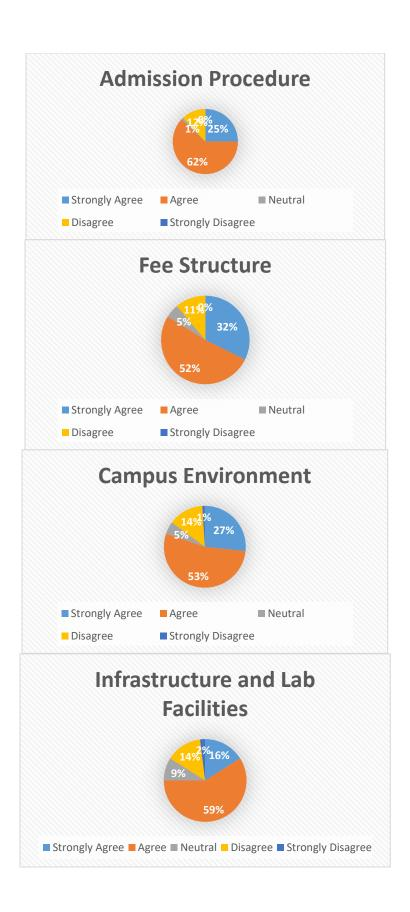
■ Strongly Agree ■ Agree ■ Neutral ■ Disagree ■ Strongly Disagree



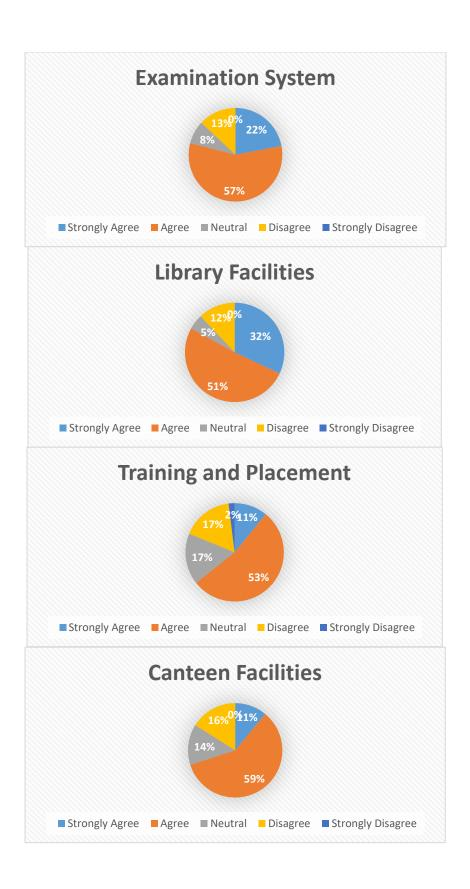


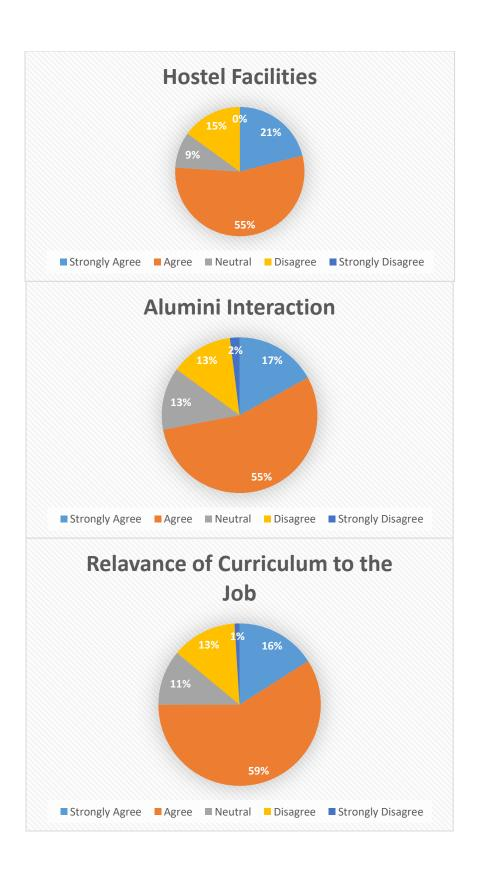
### 1.4.1 Alumni Feedback form - Chemistry Year wise (2019-2020)



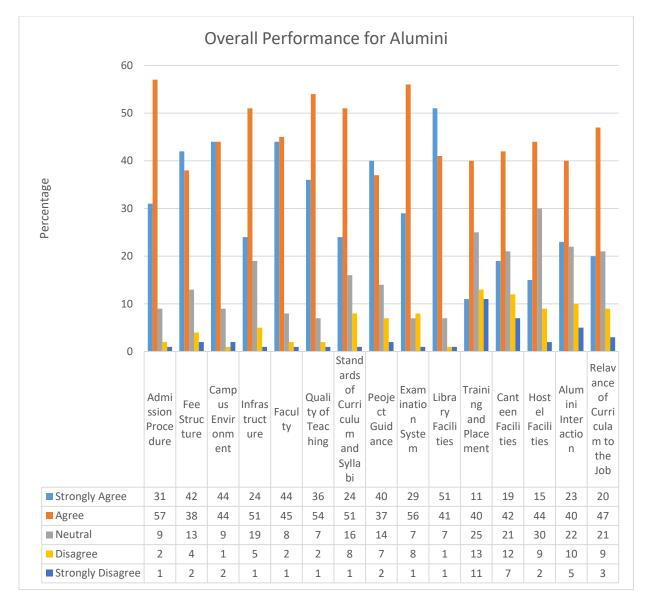


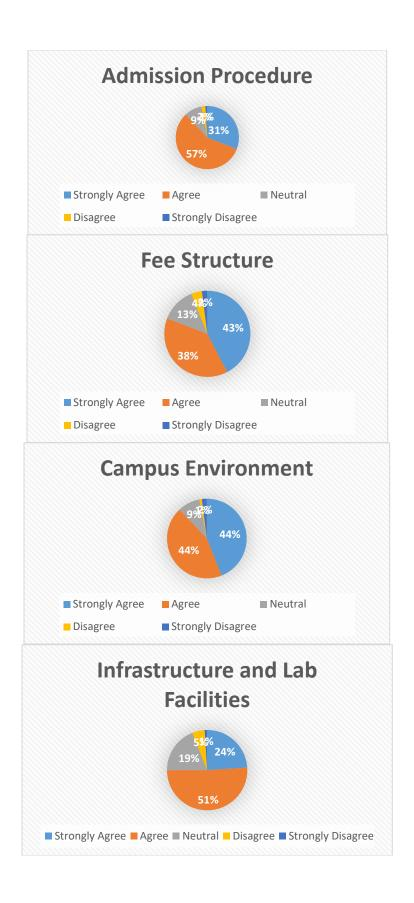


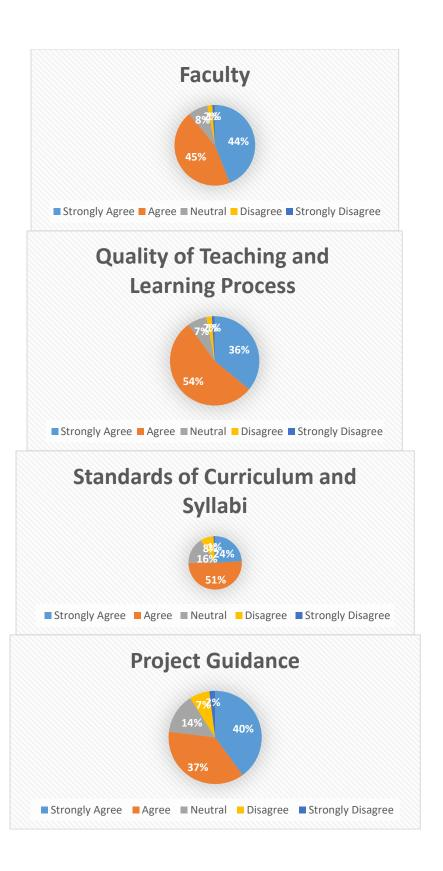




# 1.4.1 Alumni Feedback form - Commerce Year wise (2019-2020)

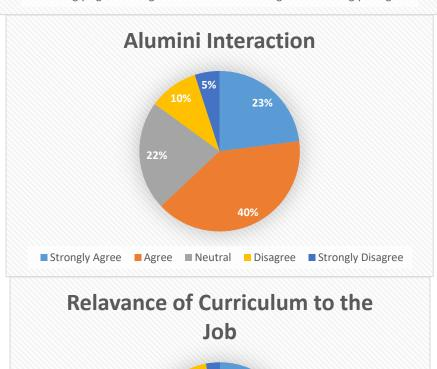


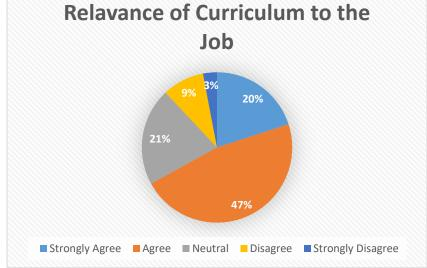




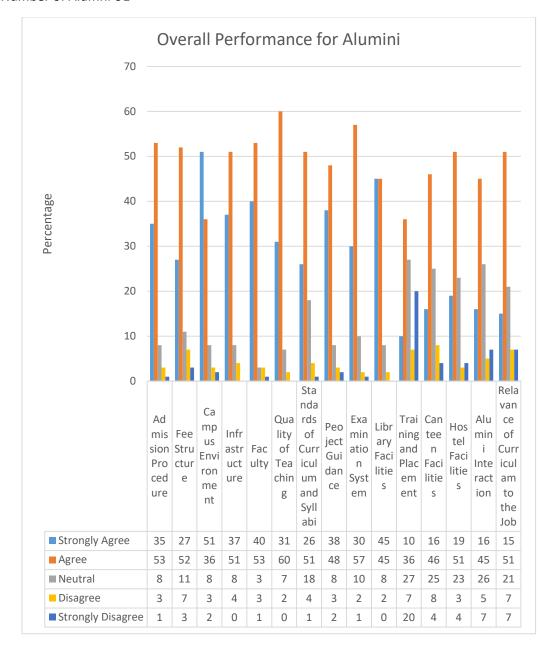


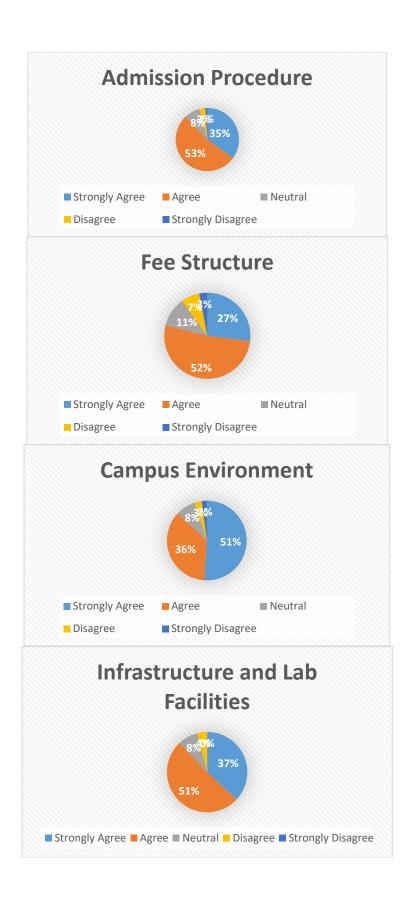




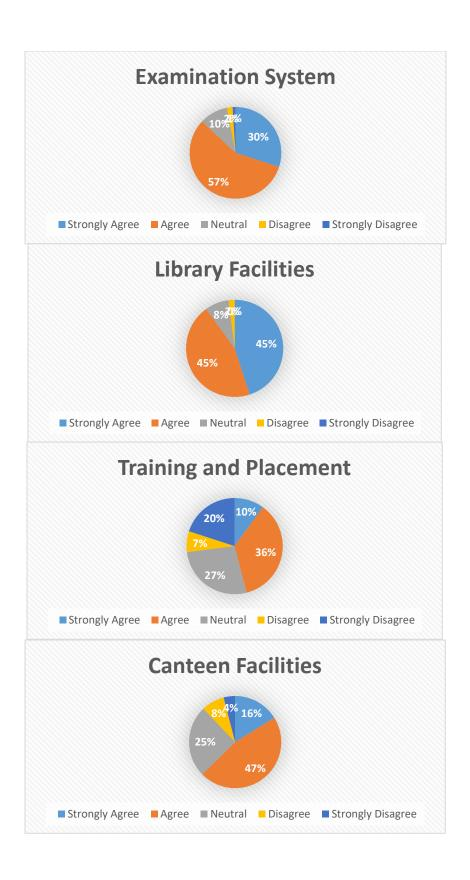


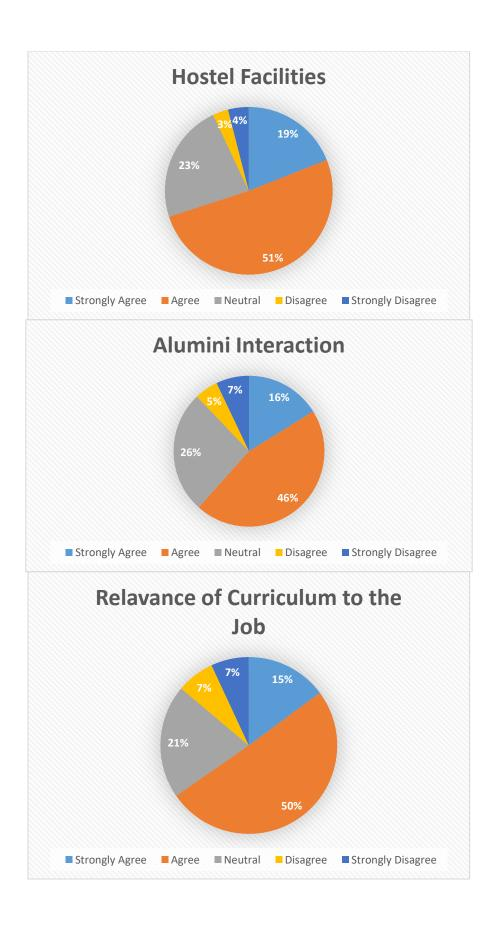
### 1.4.1 Alumni Feedback form- Computer Science Year wise (2019-2020)



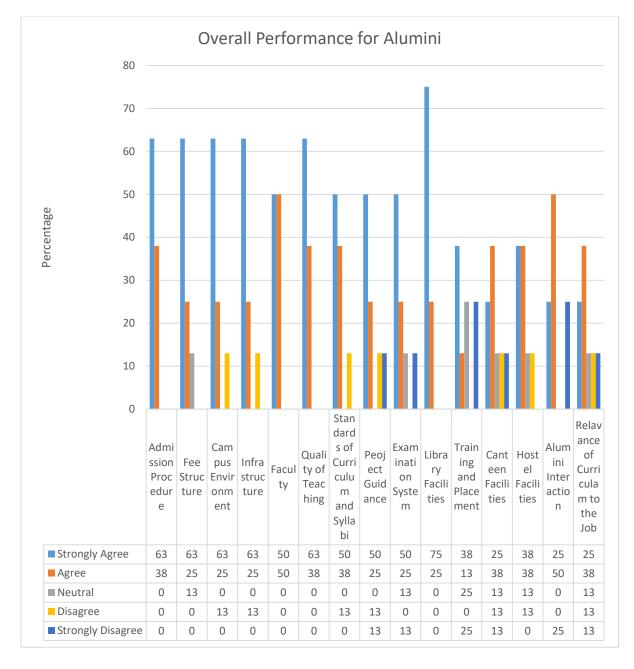


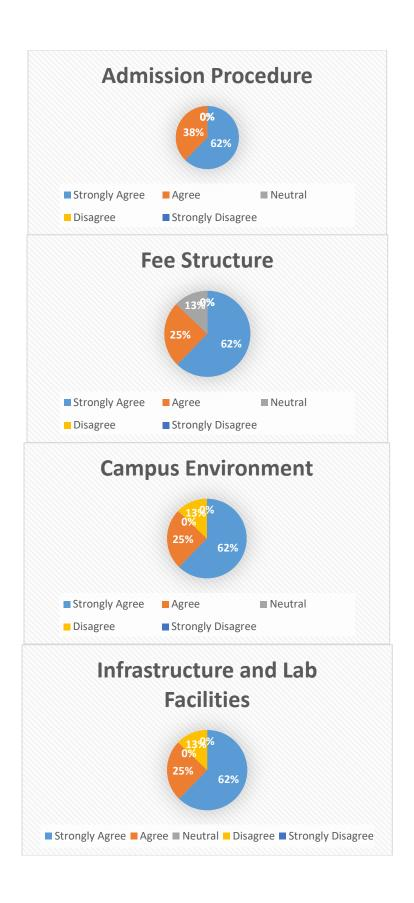


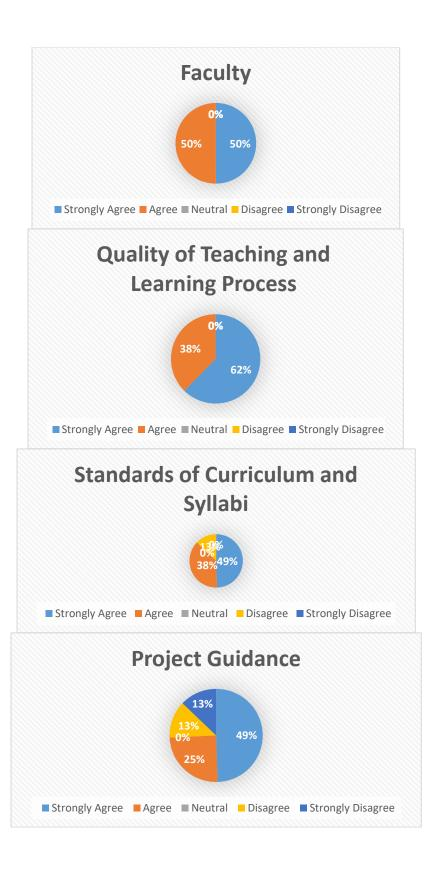


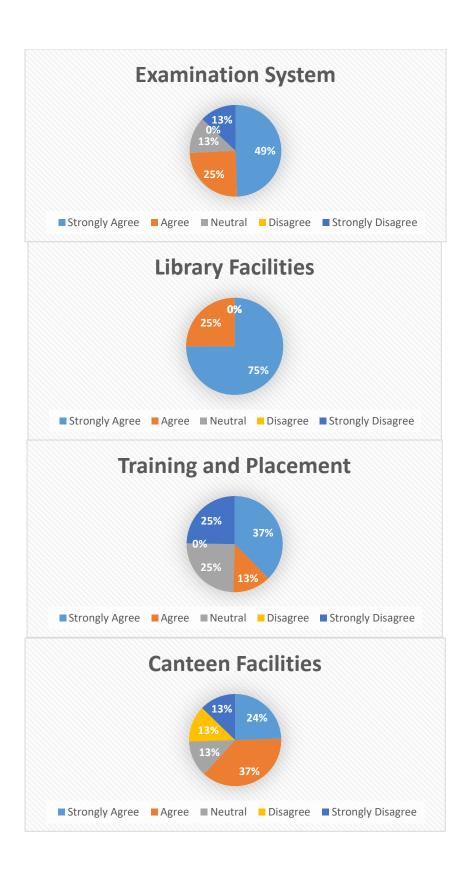


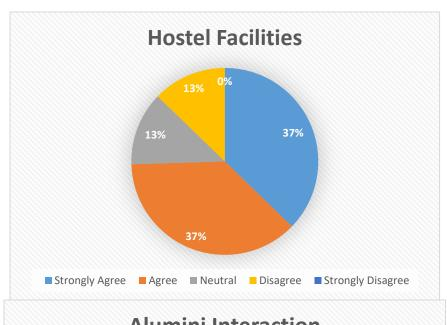
### 1.4.1 Alumni Feedback form - Economics Year wise (2019-2020)

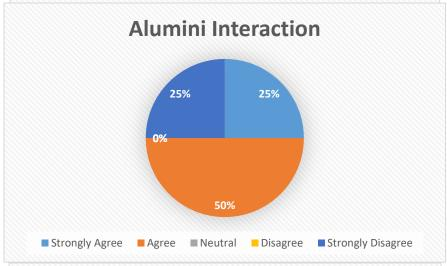


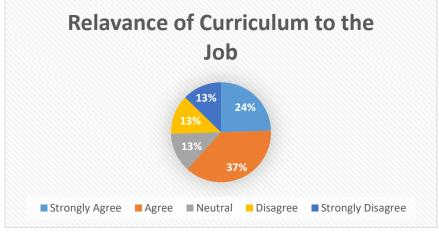




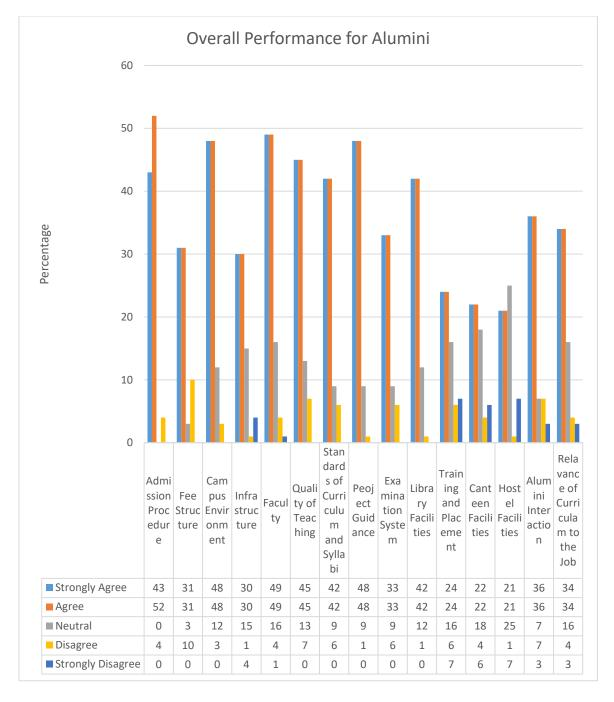


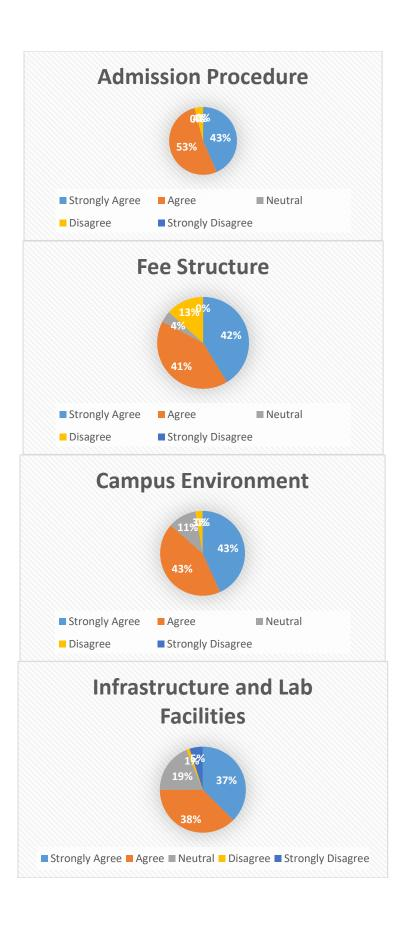




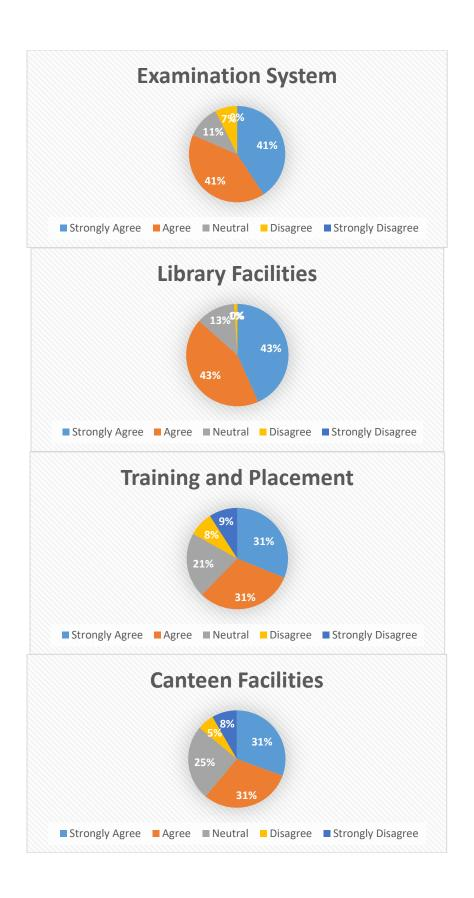


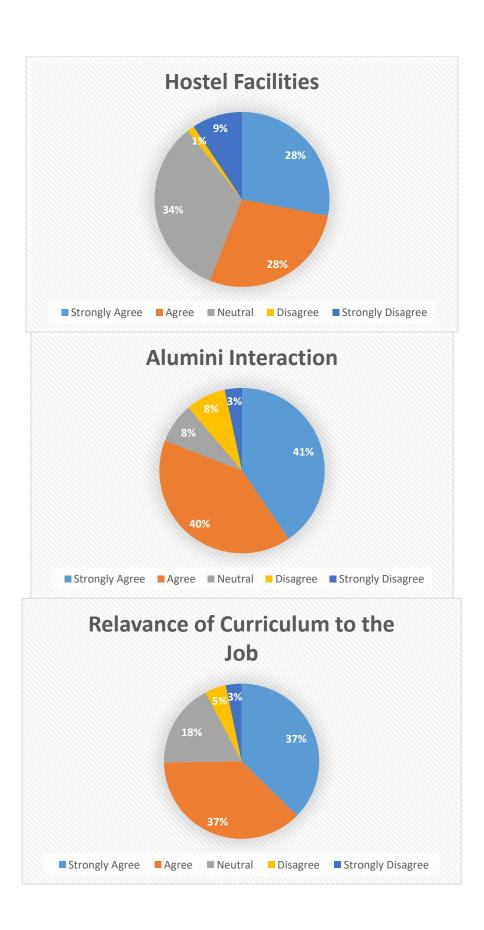
### 1.4.1 Alumni Feedback form - Education Year wise (2019-2020)



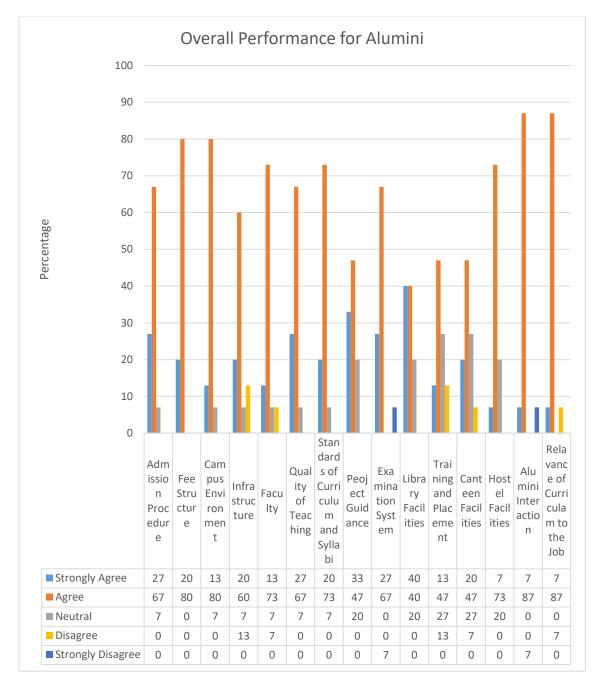


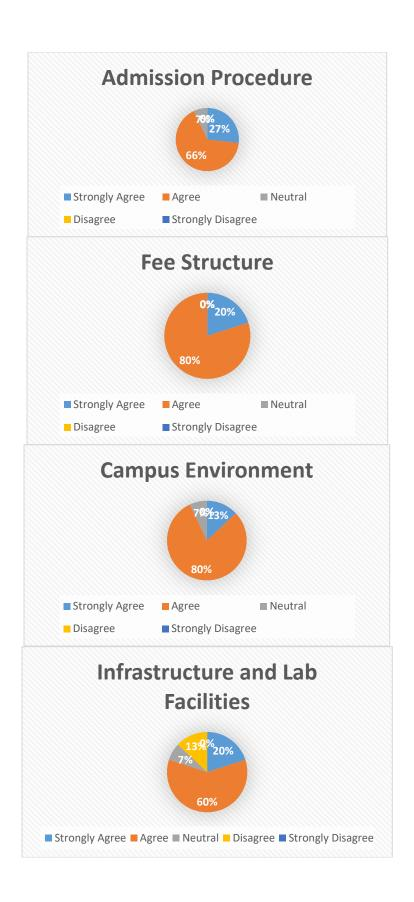


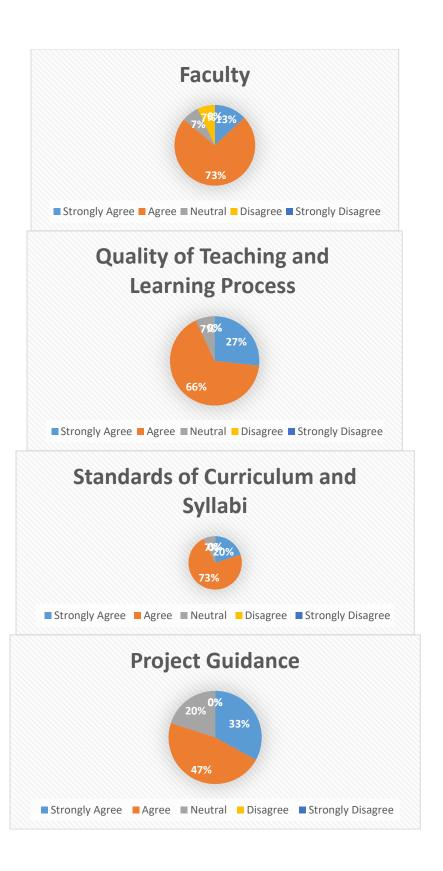




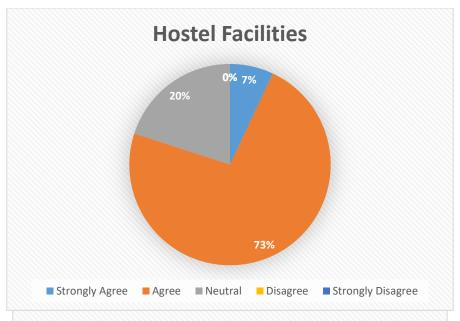
## 1.4.1 Alumni Feedback form- Energy Studies Year wise (2019-2020)

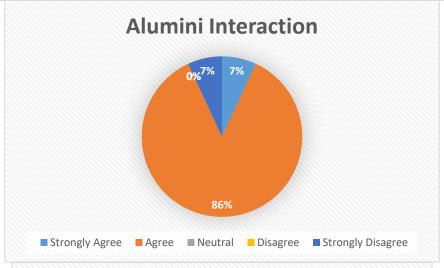


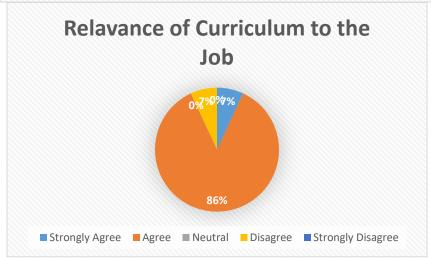




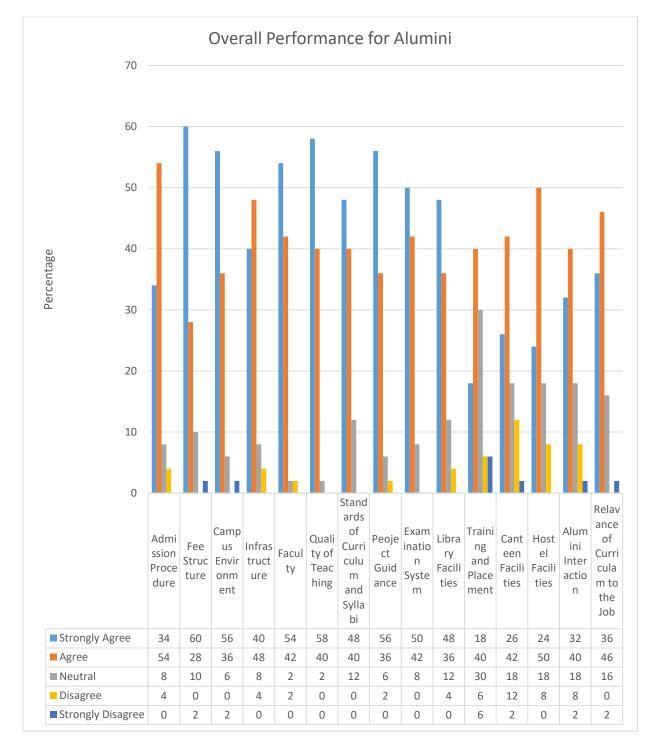


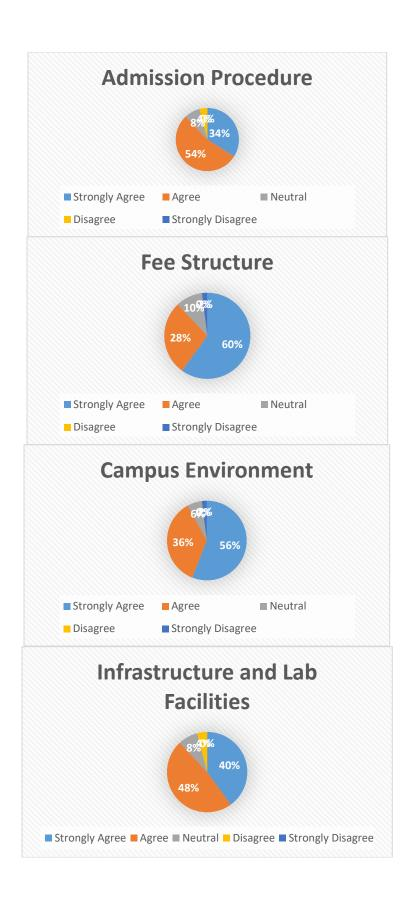


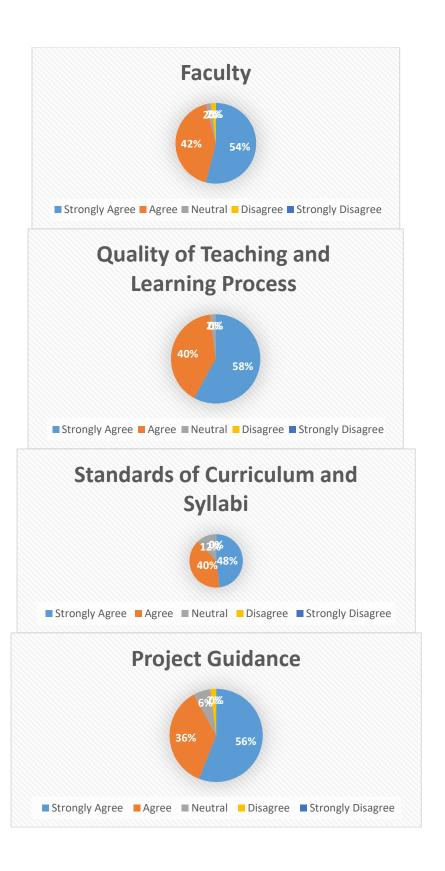


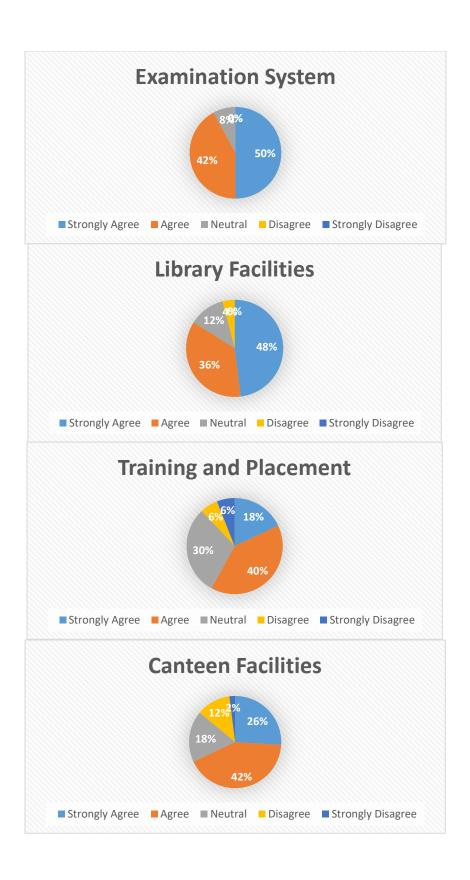


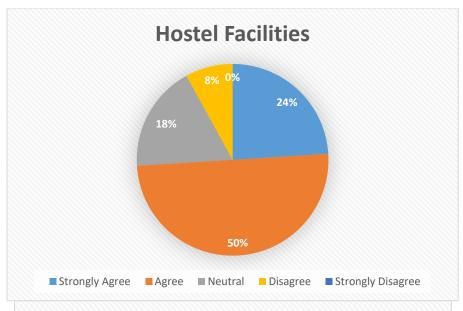
### 1.4.1 Alumni Feedback form - English Year wise (2019-2020)

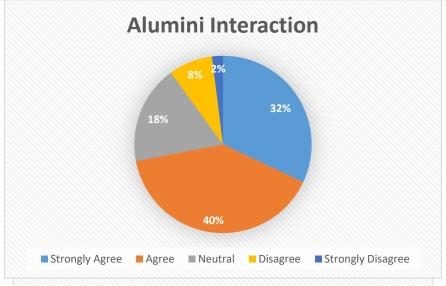


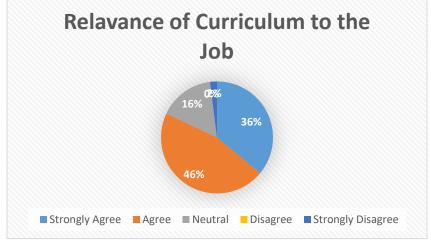




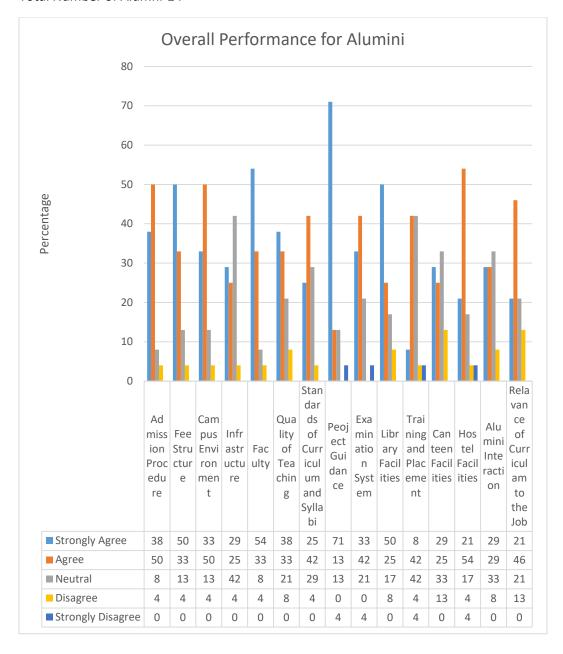


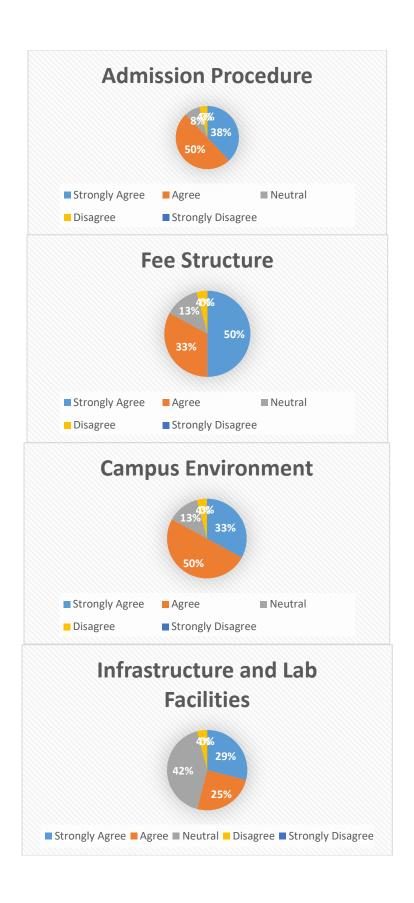


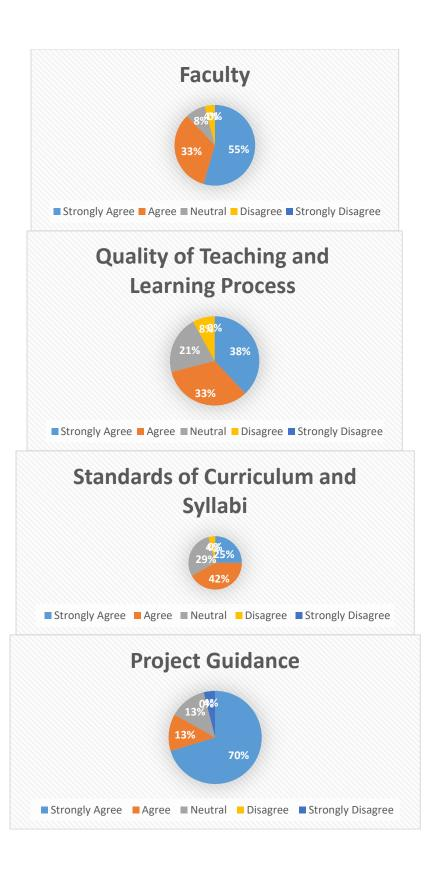


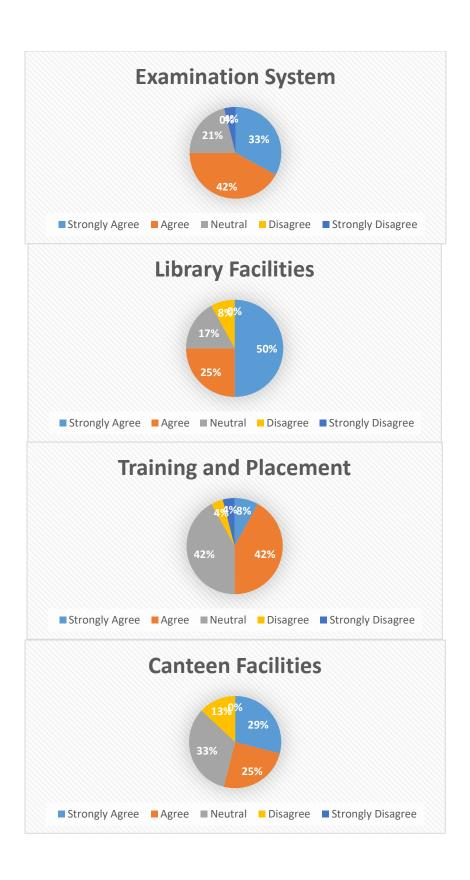


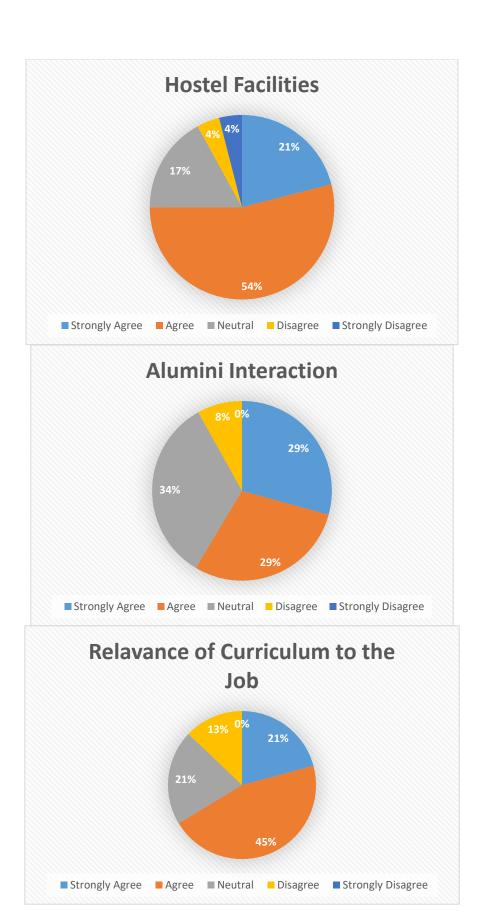
### 1.4.1 Alumni Feedback form - EVS Year wise (2019-2020)



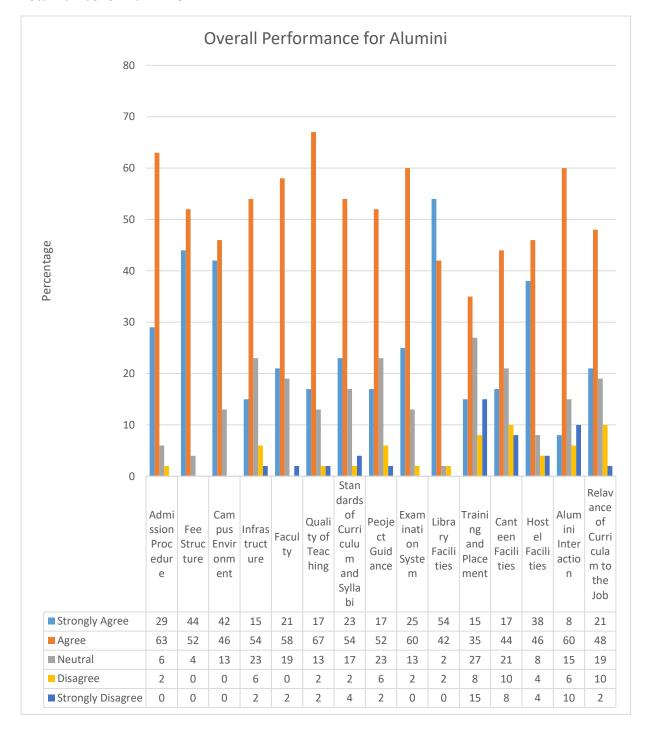


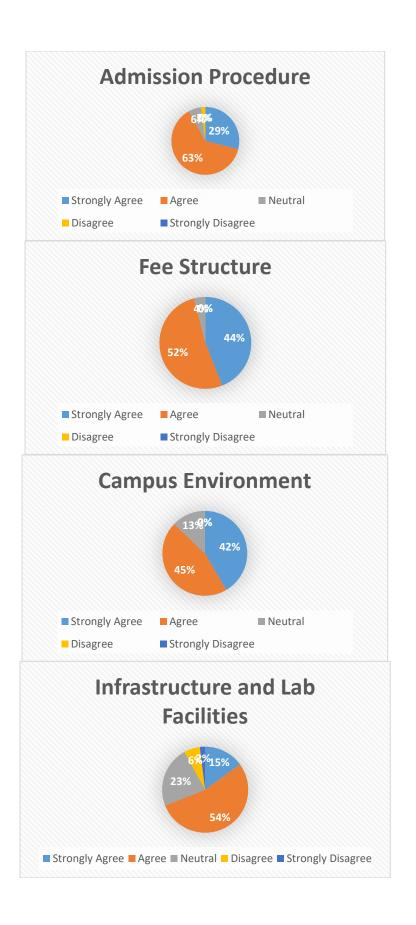




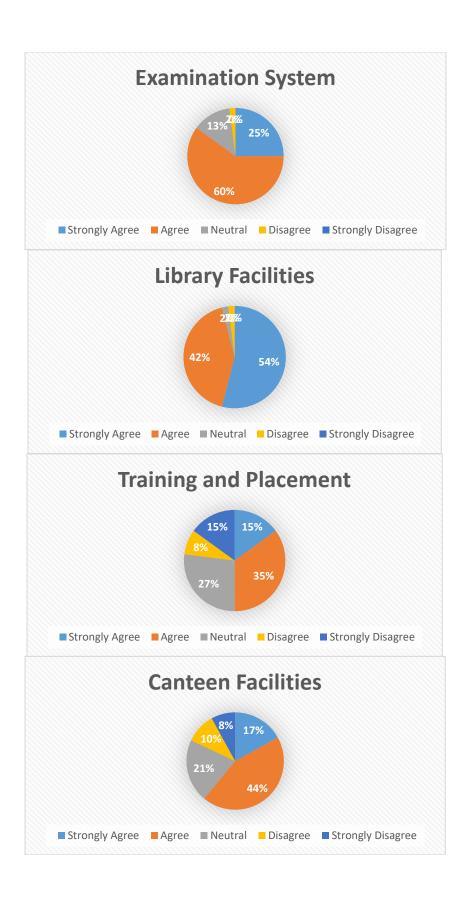


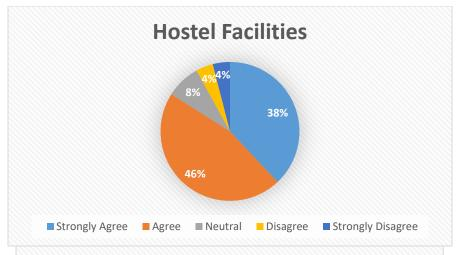
## 1.4.1 Alumni Feedback form - Food Science Year wise (2019-2020)

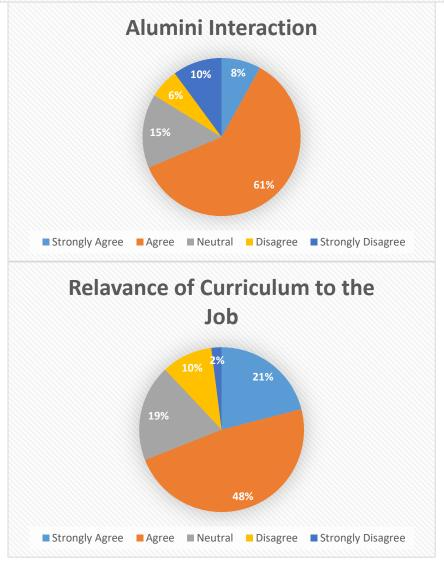




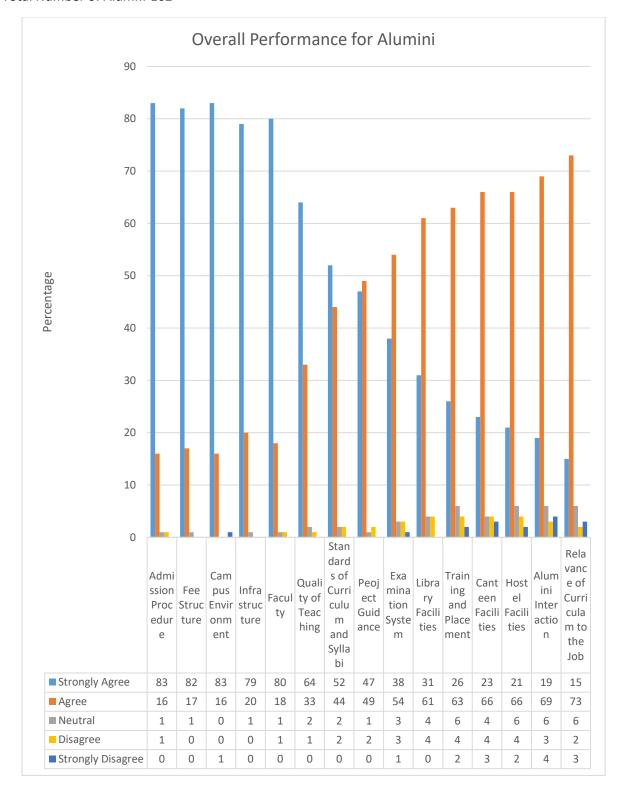


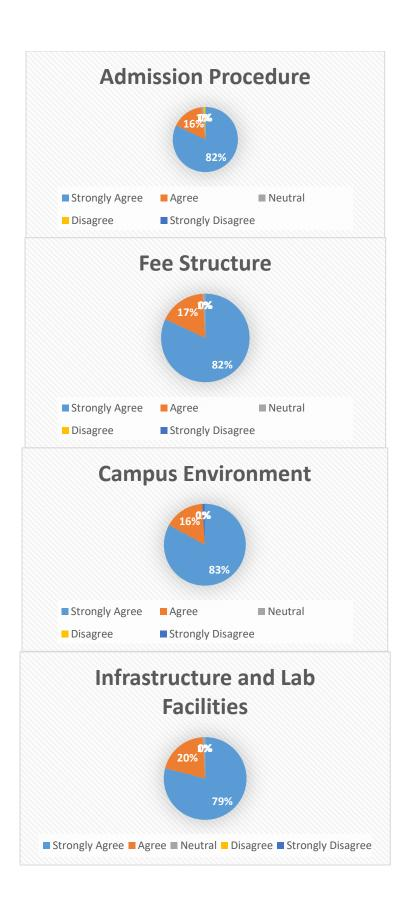






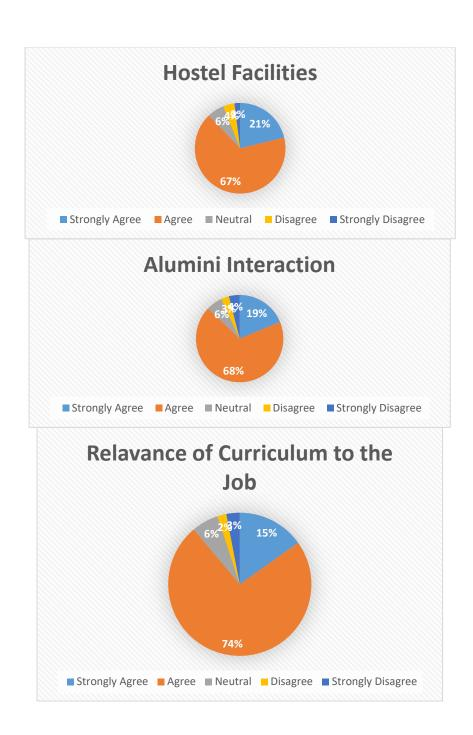
### 1.4.1 Alumni Feedback form - Geology Year wise (2019-2020)



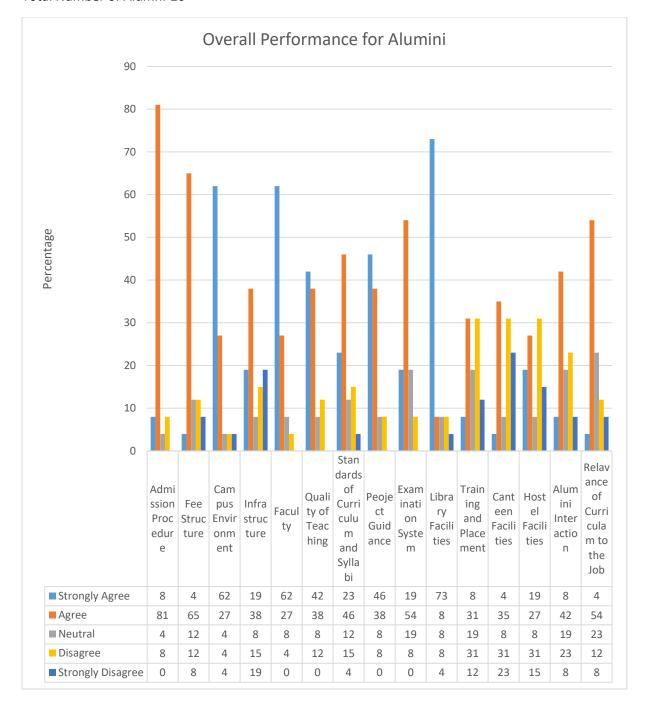


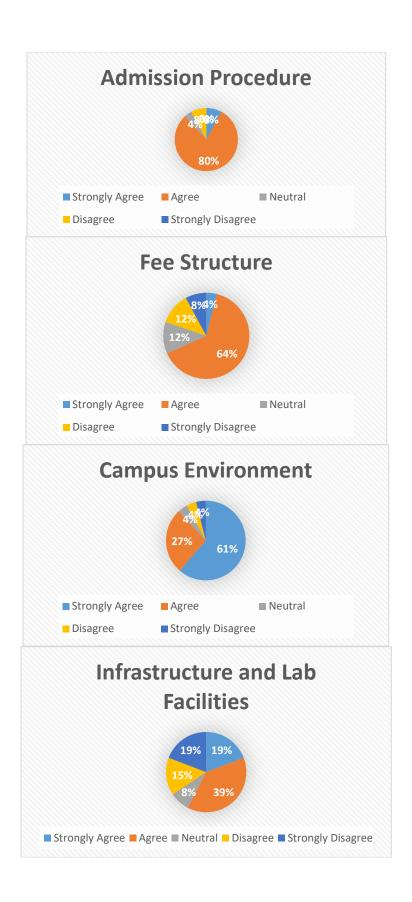


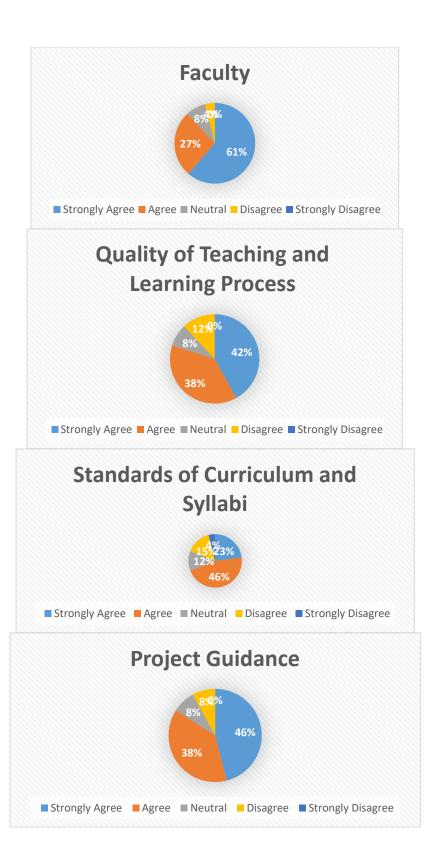




### 1.4.1 Alumni Feedback form – History year wise (2019-2020)

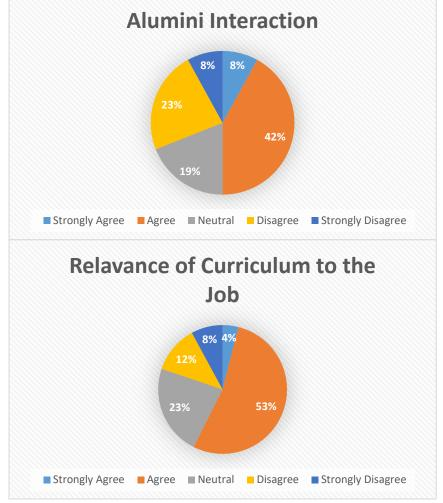




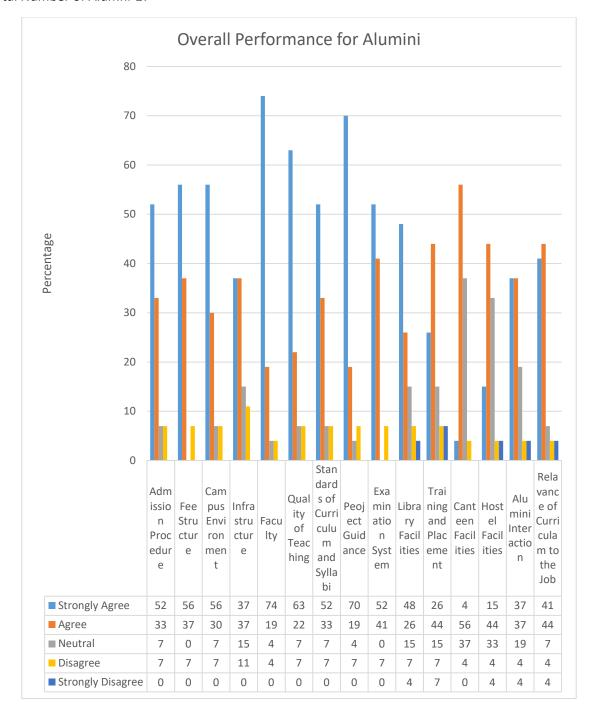


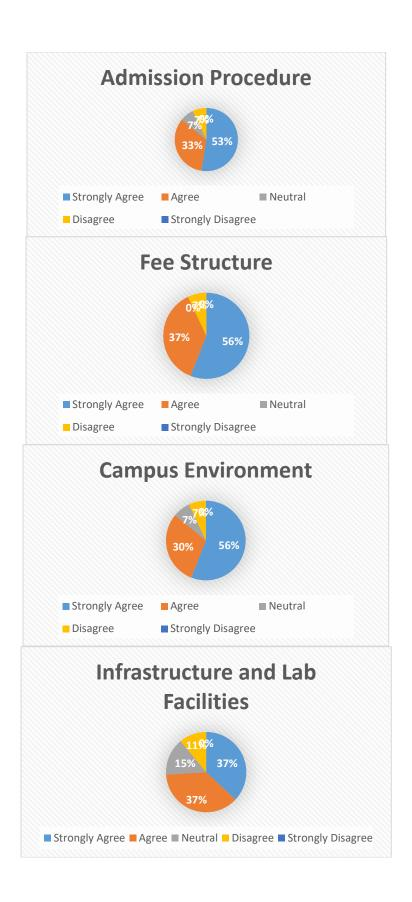


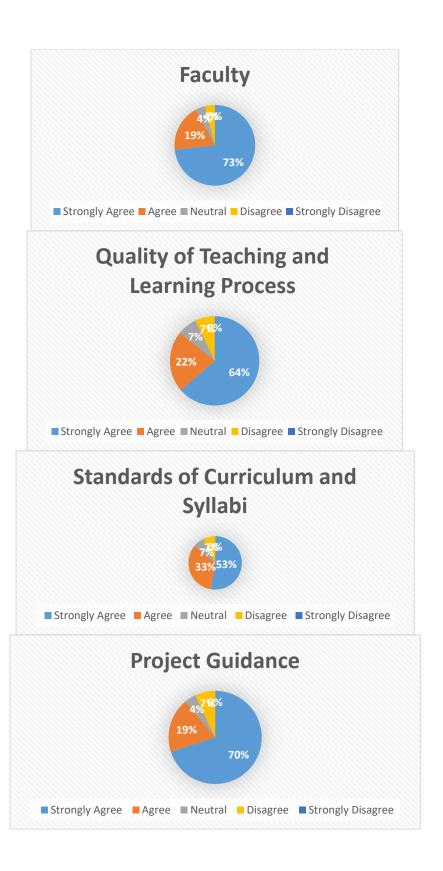




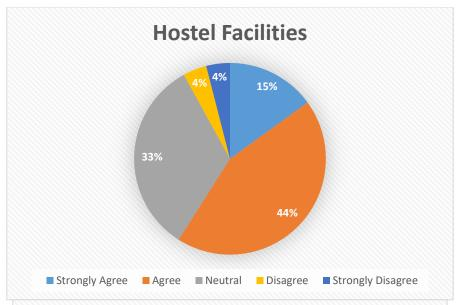
### 1.4.1 Alumni Feedback form - JMC Year wise (2019-2020)

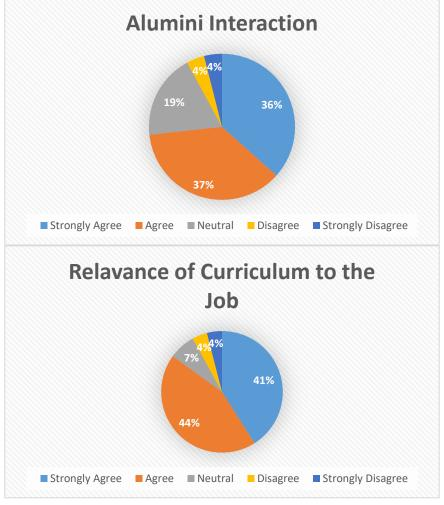




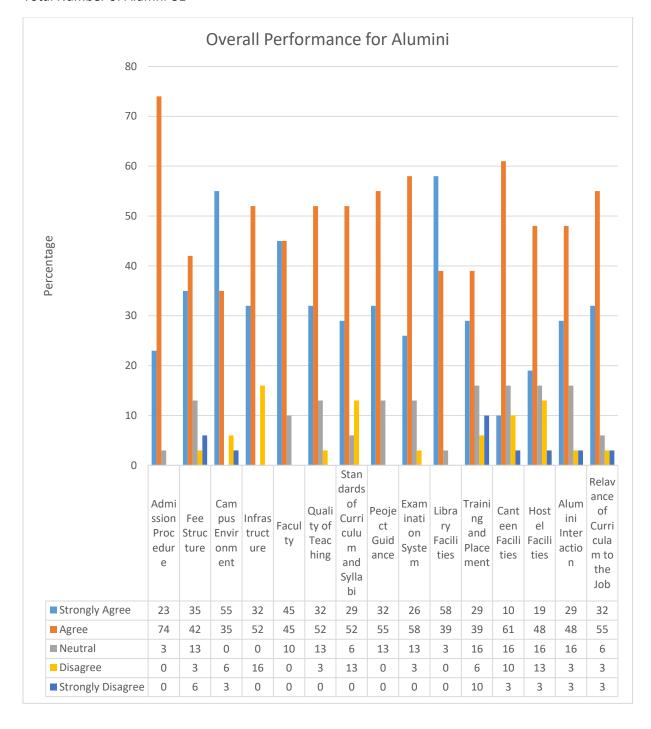


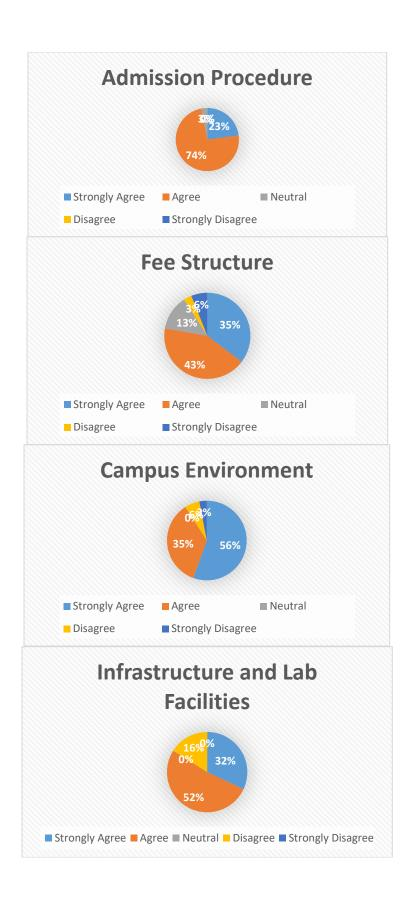






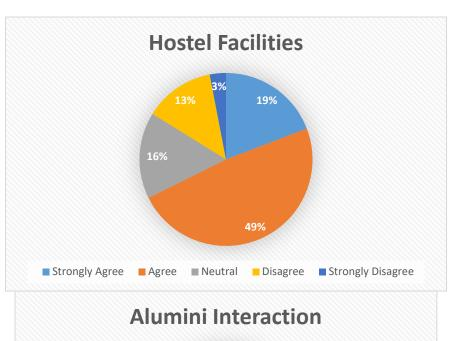
### 1.4.1 Alumni Feedback form – Library Information Science - Year wise (2019-2020)

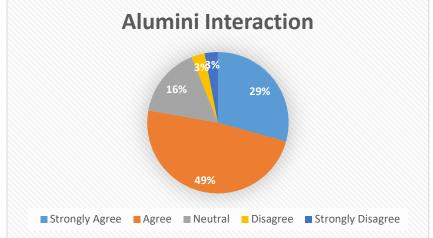


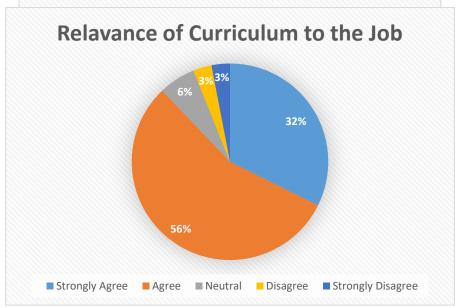




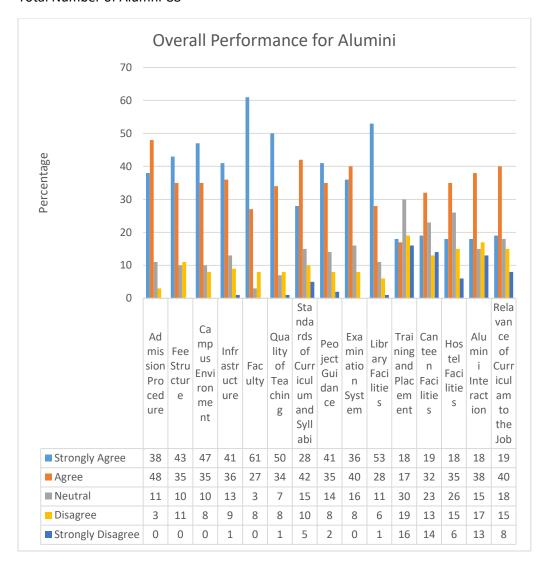


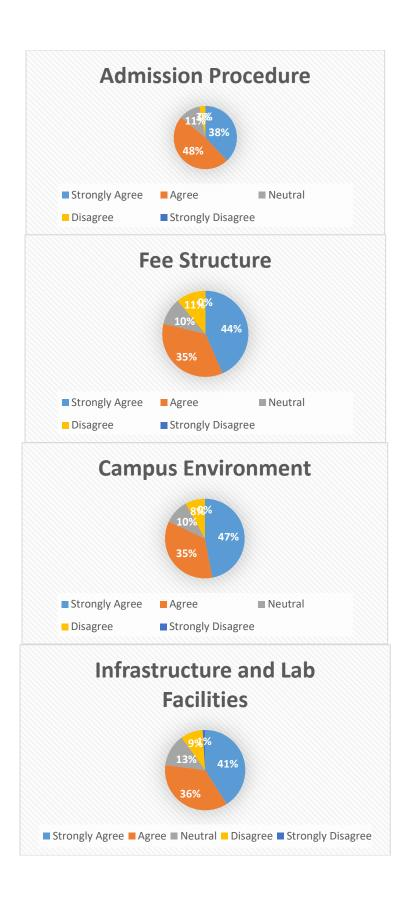


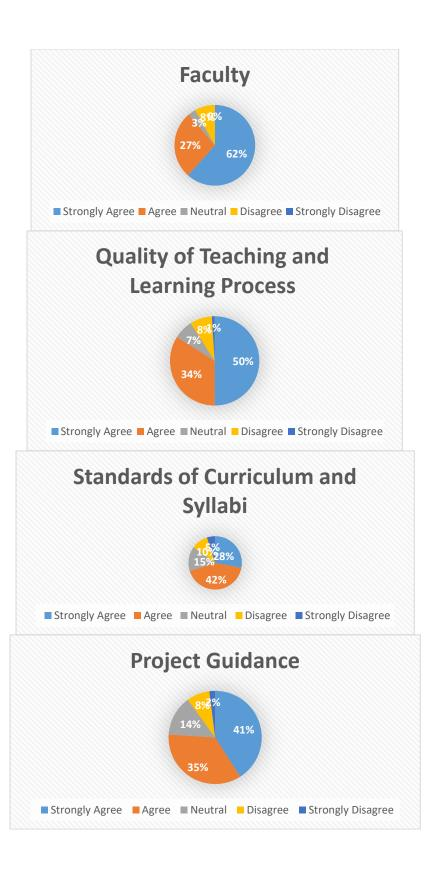




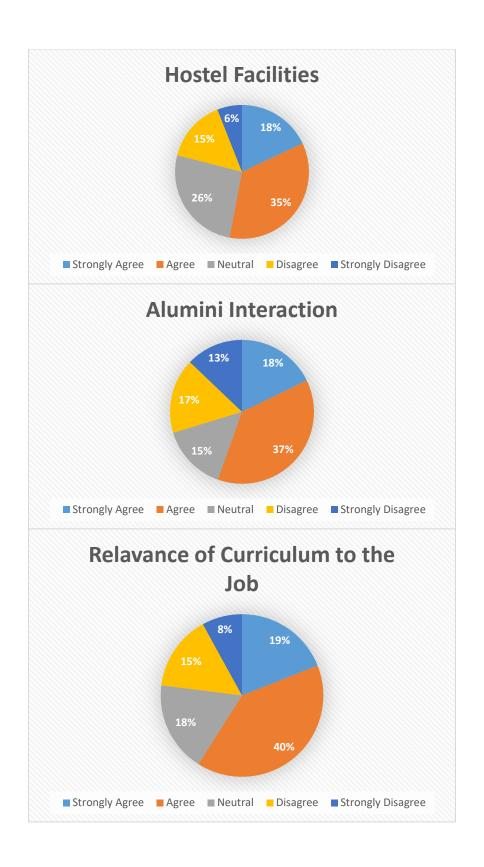
# 1.4.1 Alumni Feedback form- Management Year wise (2019-2020)



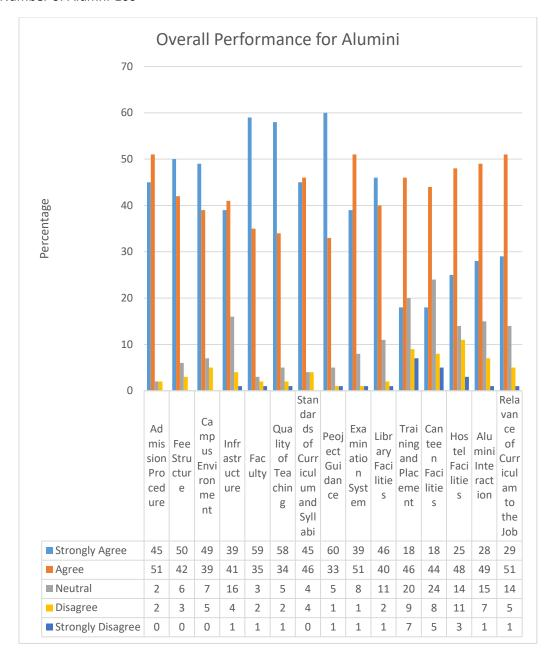


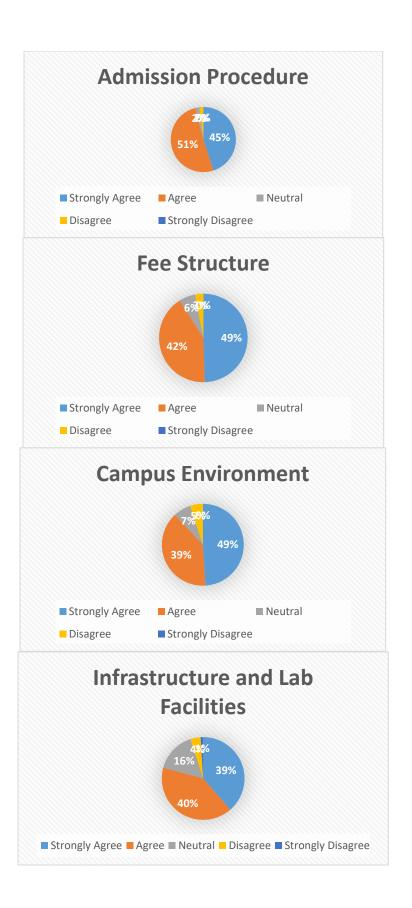




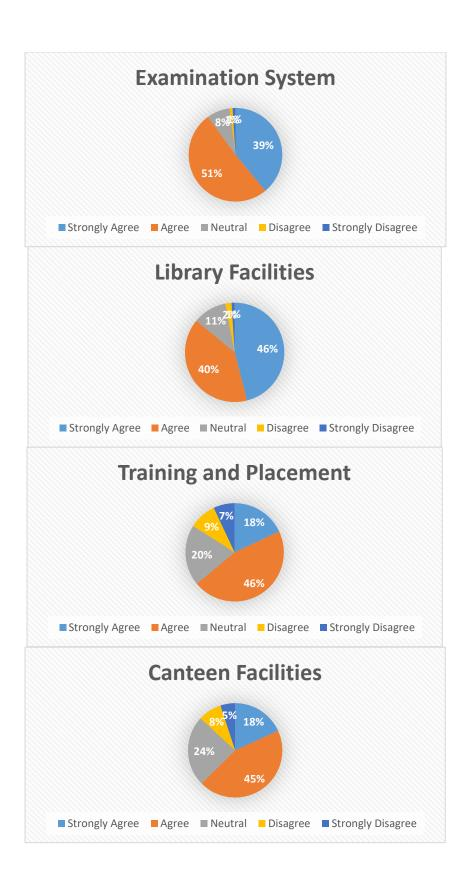


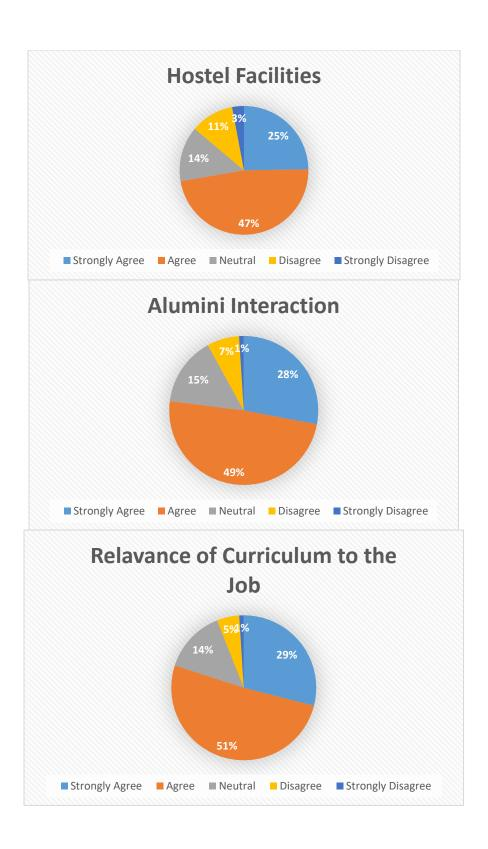
### 1.4.1 Alumni Feedback form - Maths Year wise (2019-2020)



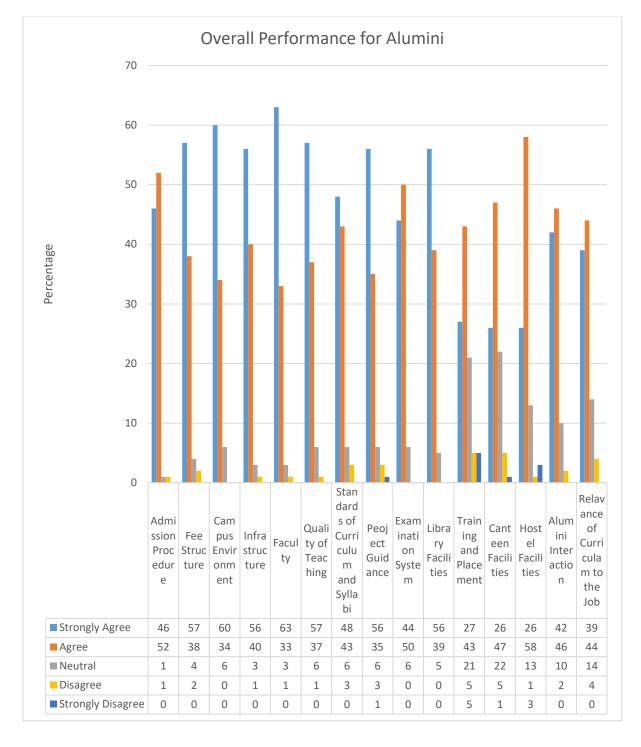


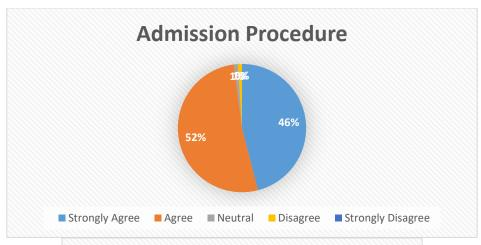


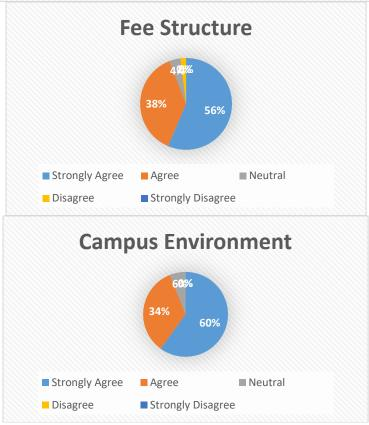


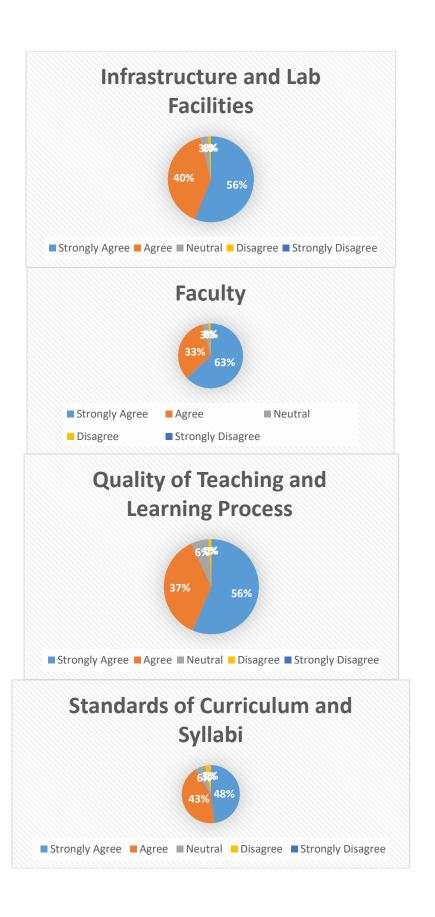


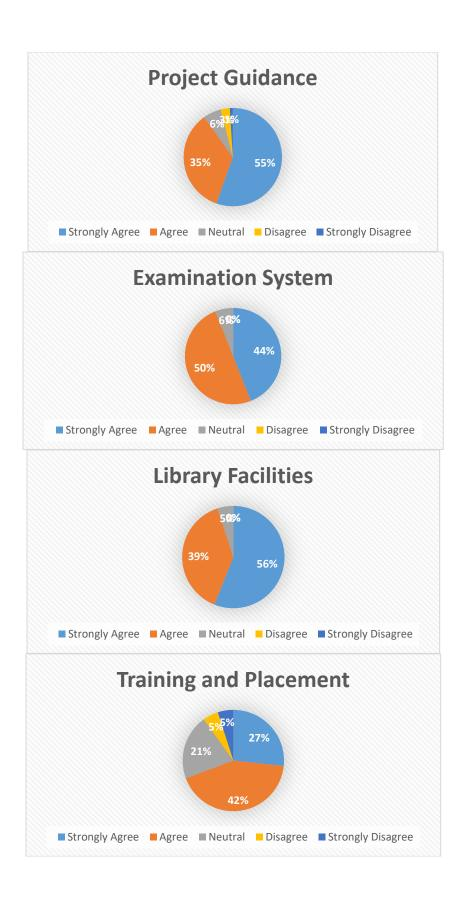
# 1.4.1 Alumni Feedback form - Microbiology Year wise (2019-2020)

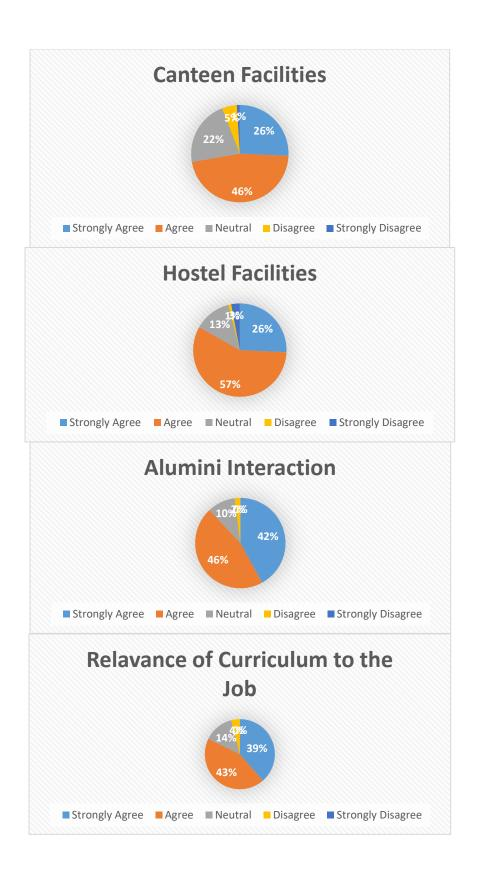




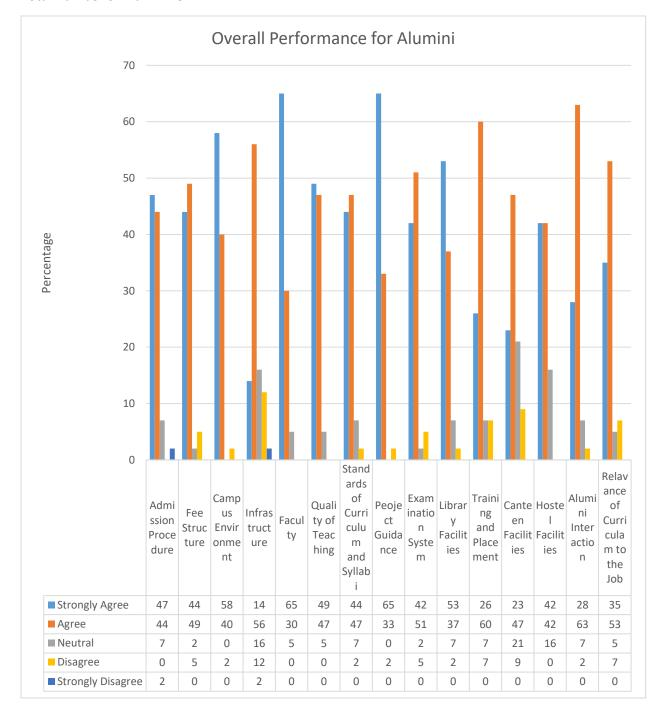


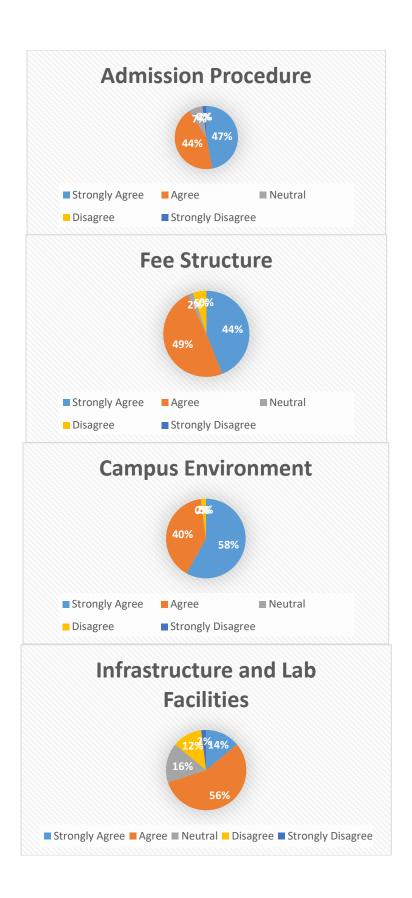


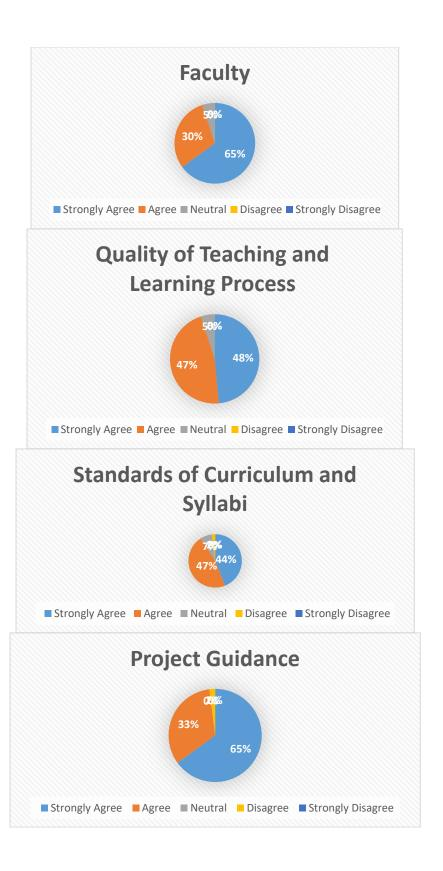


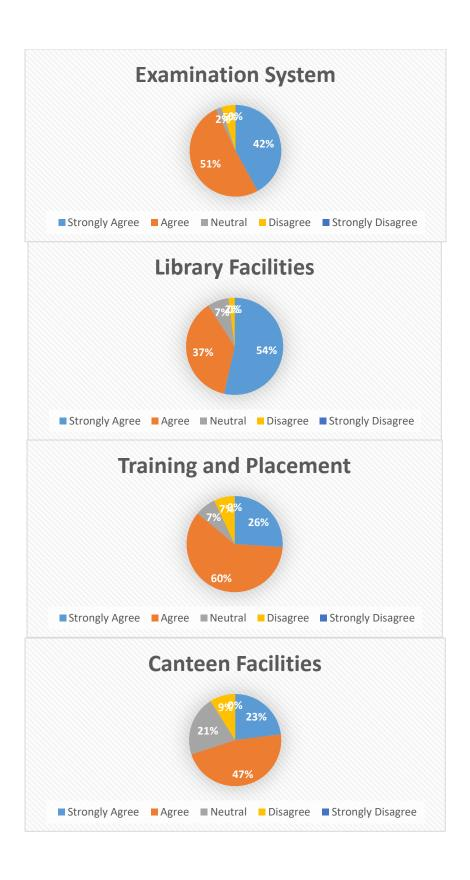


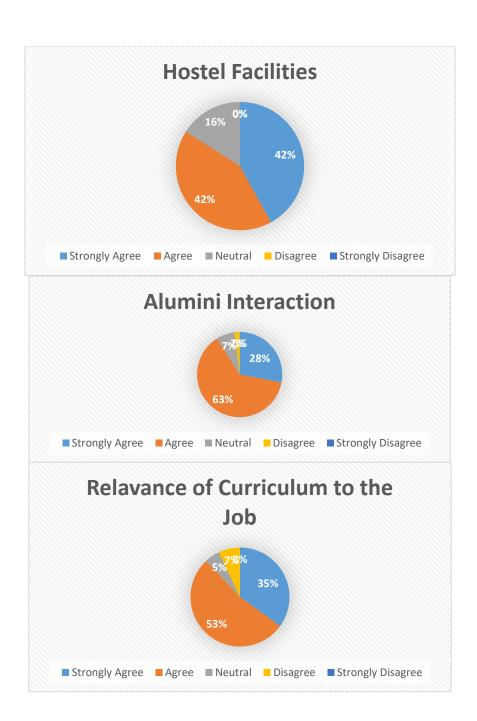
# 1.4.1 Alumni Feedback form – Nutrition and Dietetics - Year wise (2019-2020)



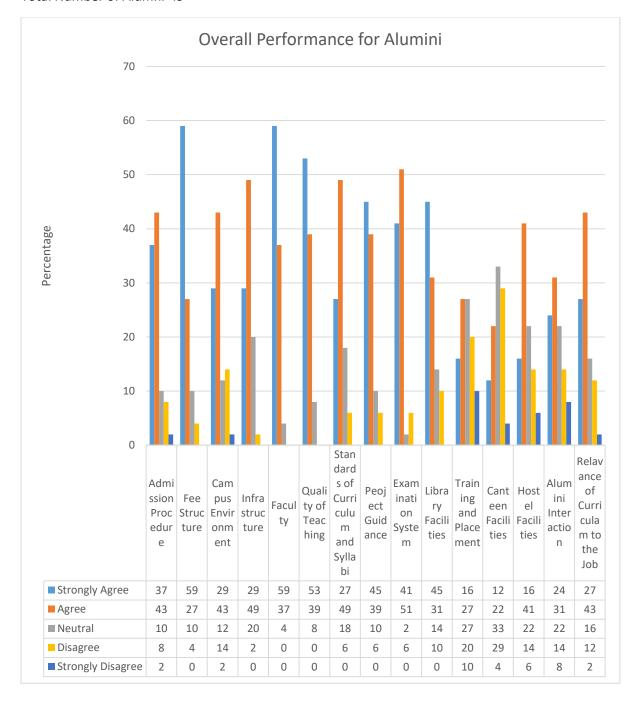


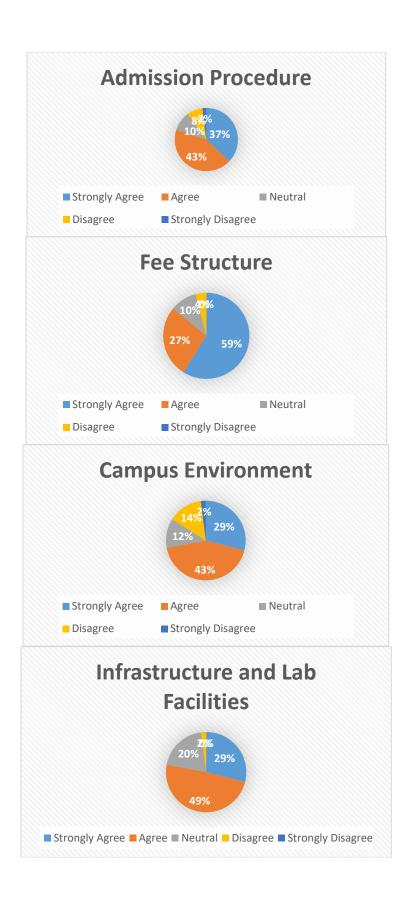


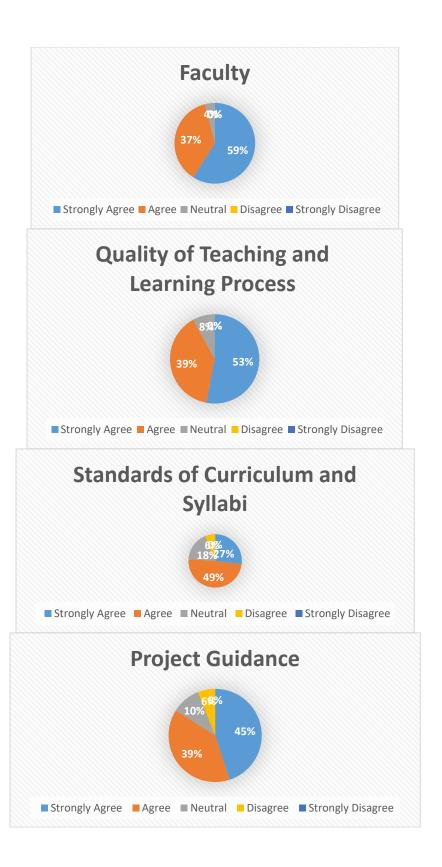


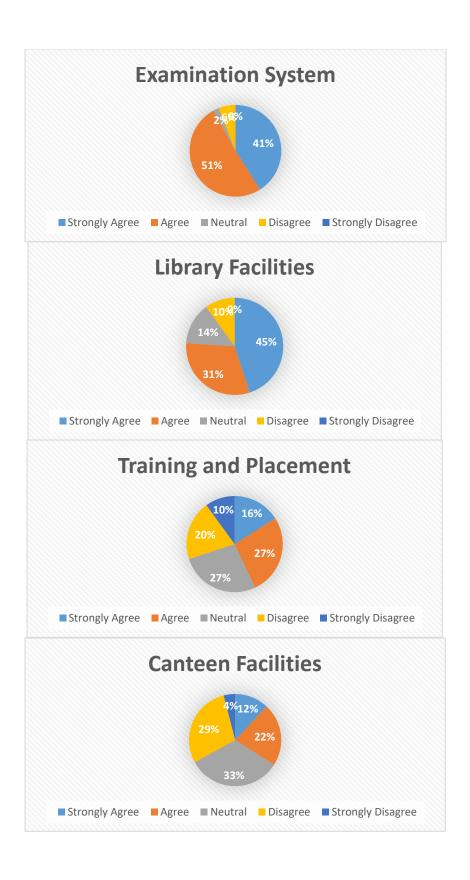


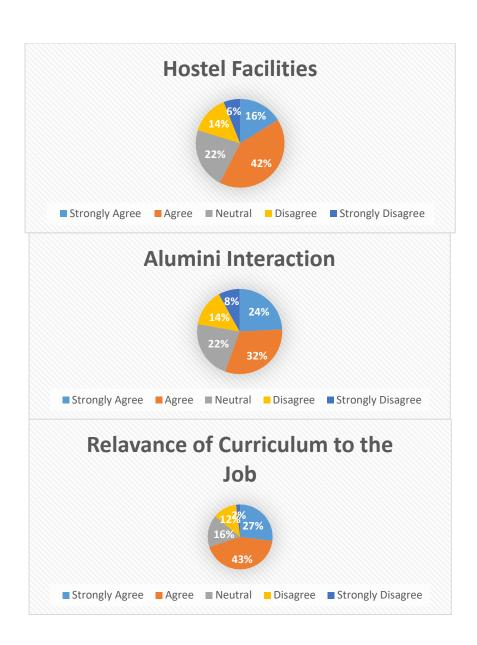
## 1.4.1 Alumni Feedback form - Psychology Year wise (2019-2020)



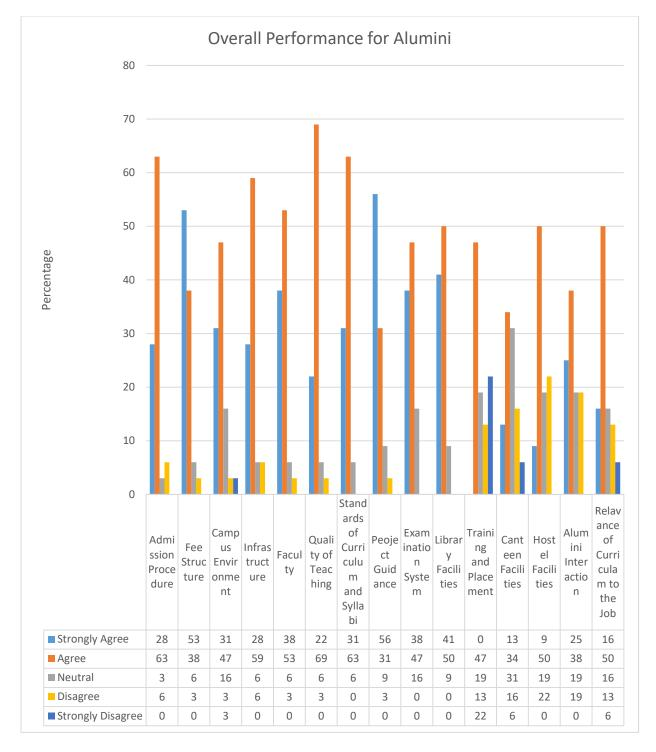


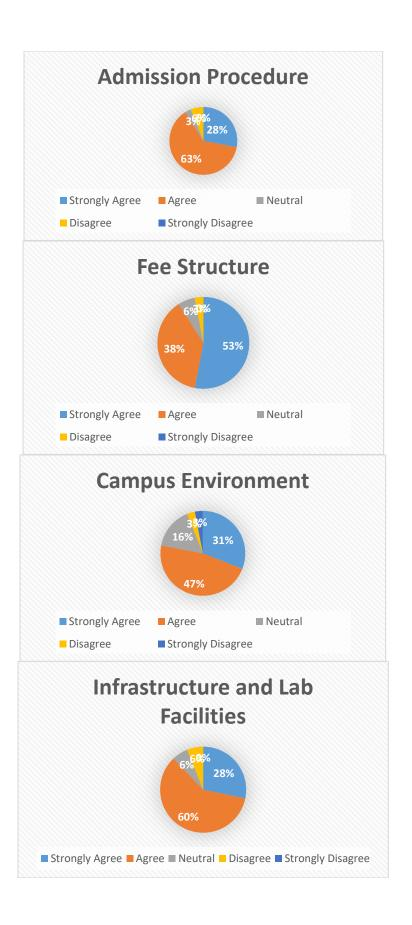






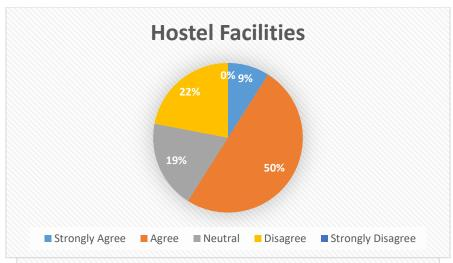
## 1.4.1 Alumni Feedback form - Physics Year wise (2019-2020)

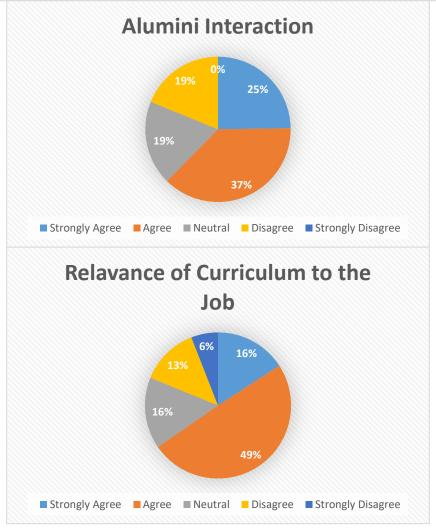




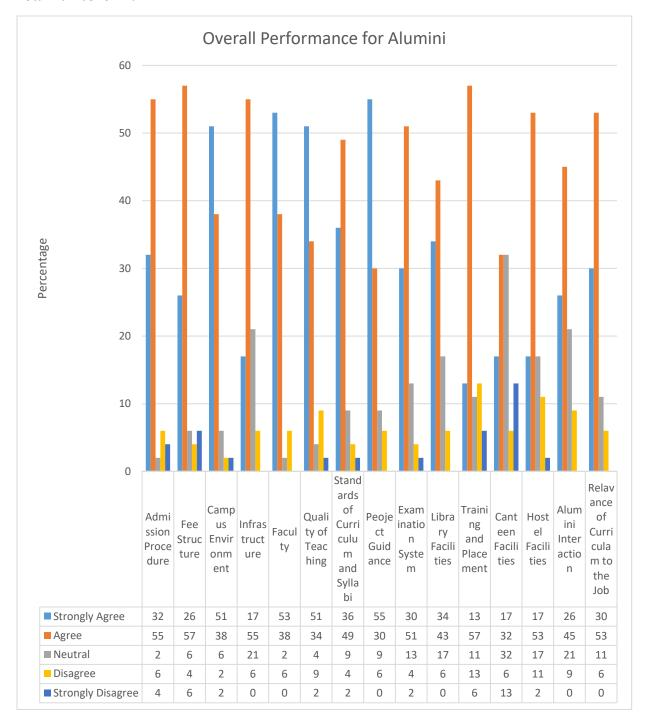


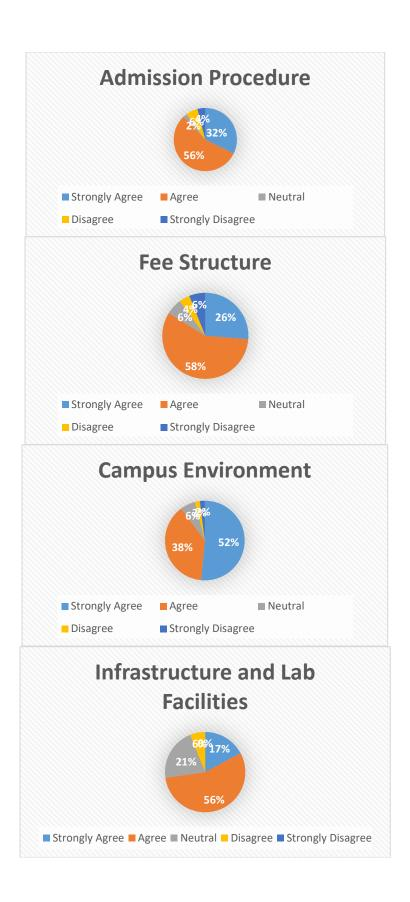


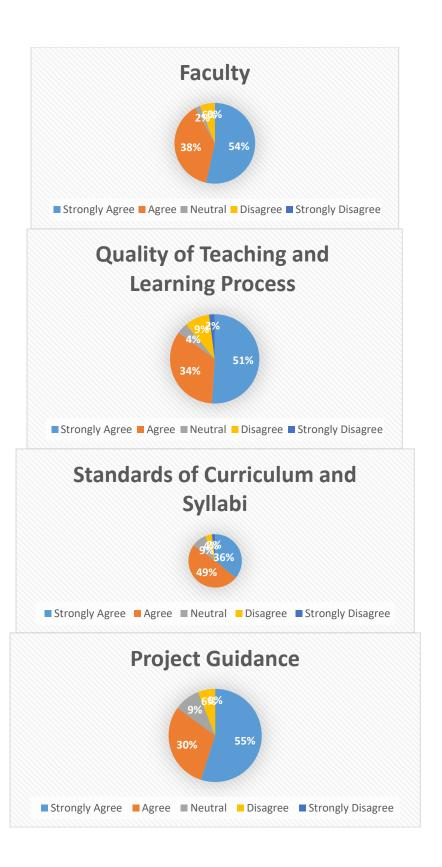




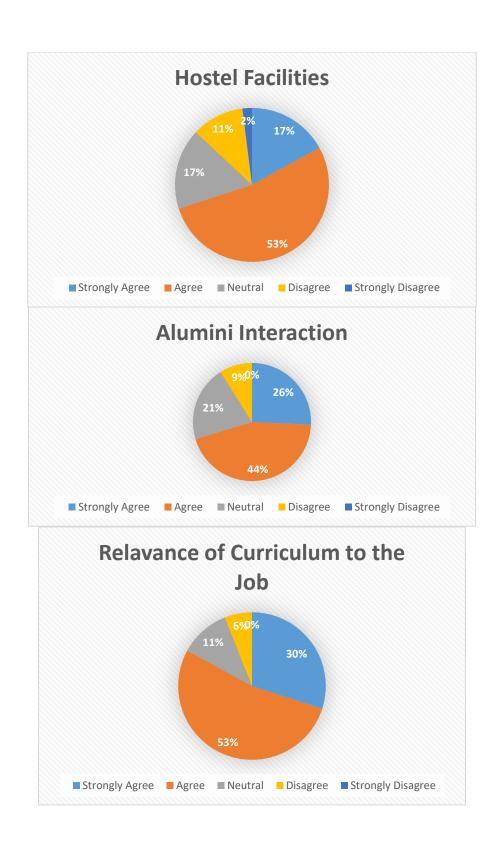
## 1.4.1 Alumni Feedback form – Sociology Year wise (2019-2020)



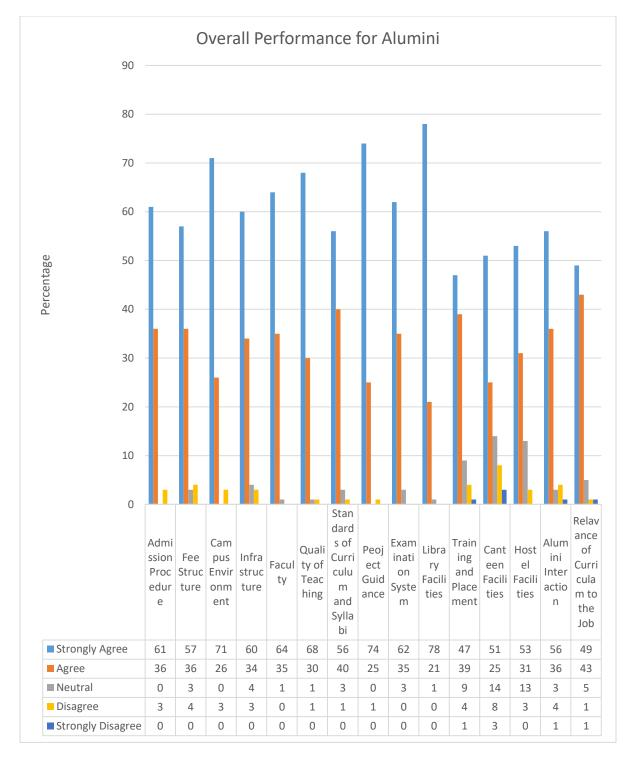


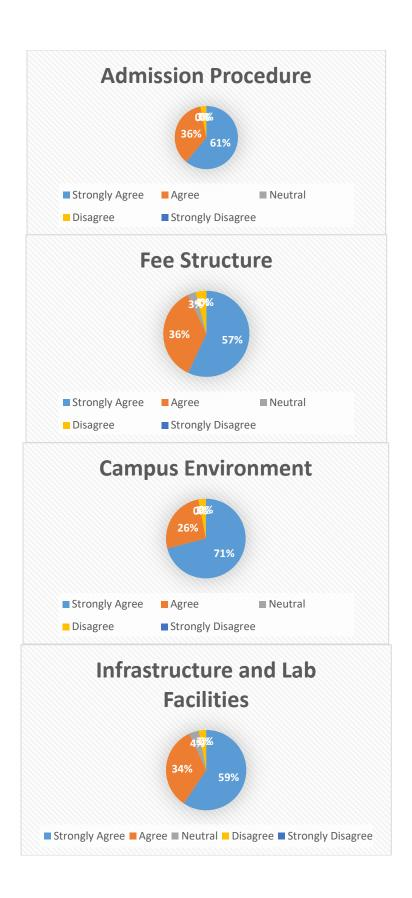






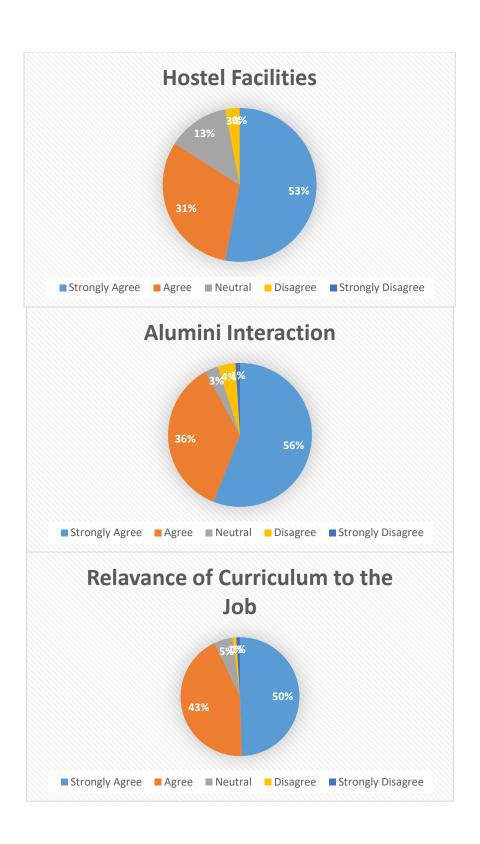
## 1.4.1 Alumni Feedback form - Tamil Year wise (2019-2020)



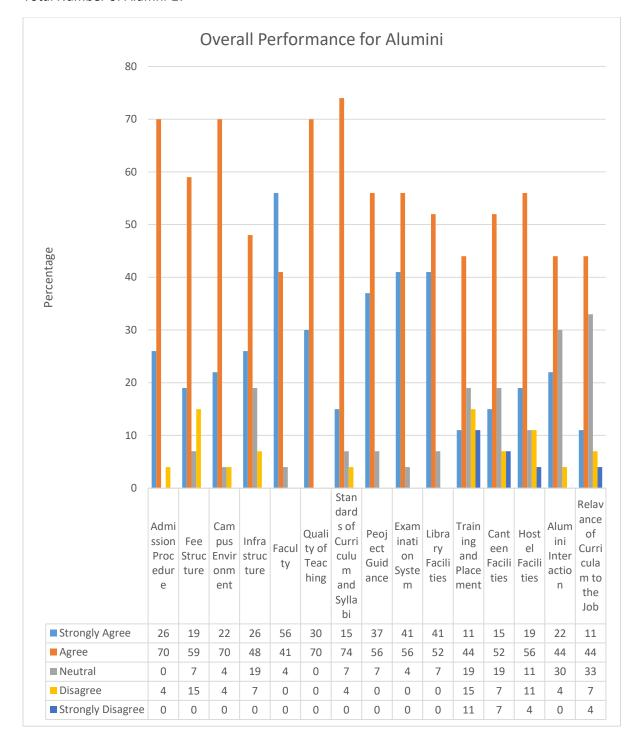


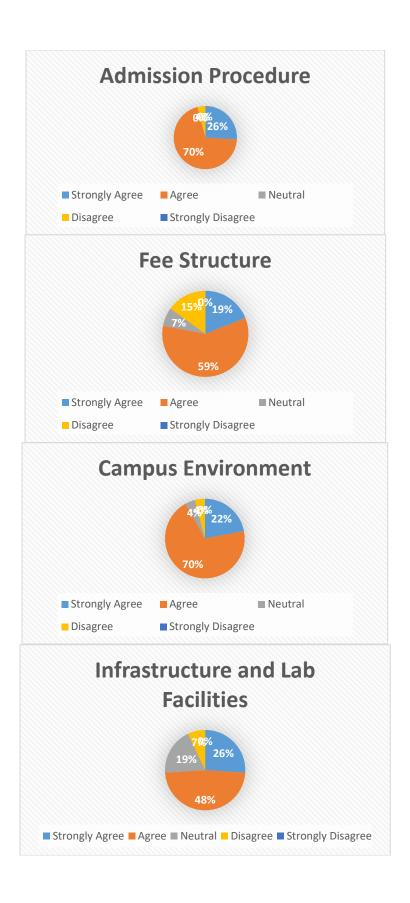


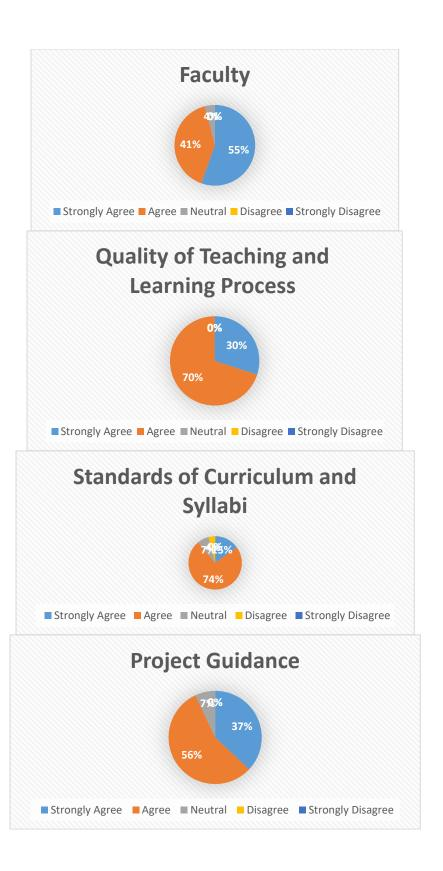




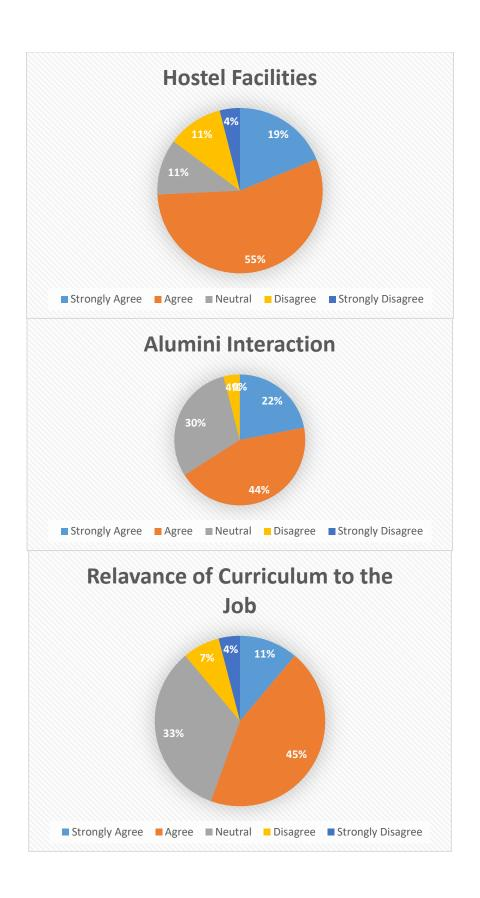
## 1.4.1 Alumni Feedback form – stat Year wise (2019-2020)



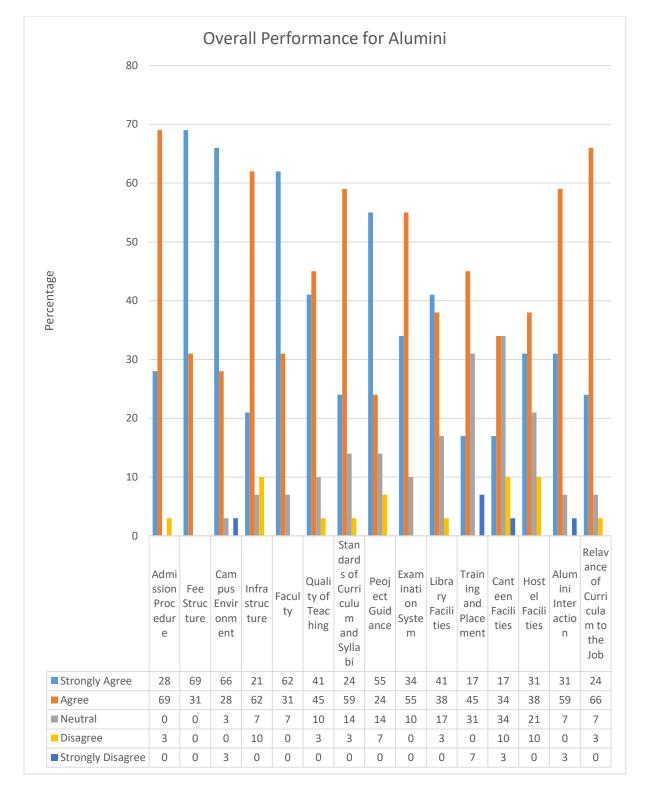


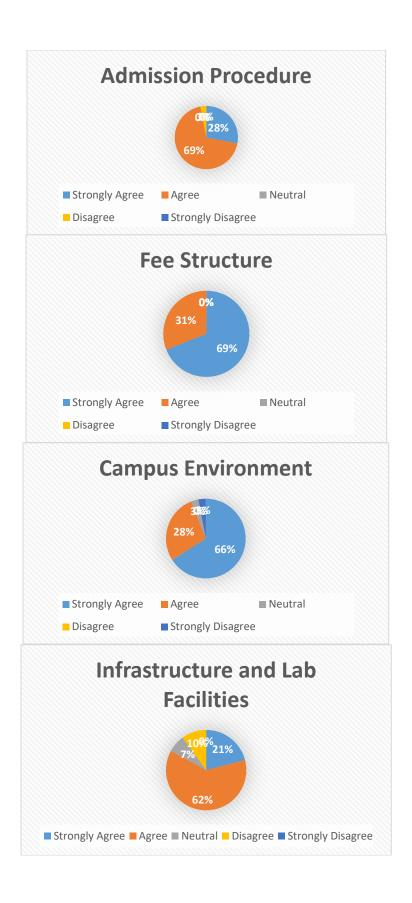






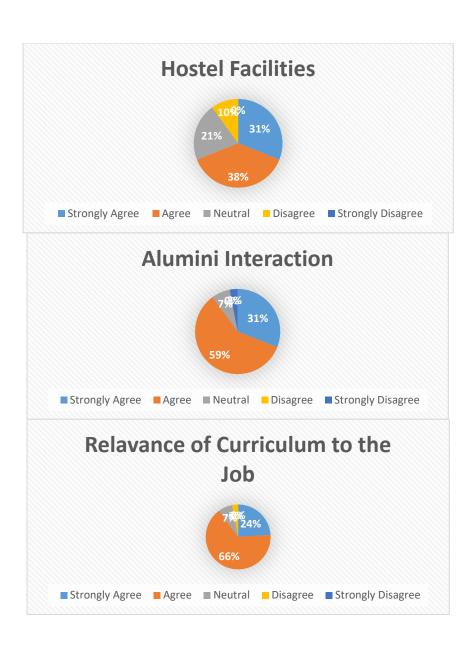
## 1.4.1 Alumni Feedback form - Textile Year wise (2019-2020)



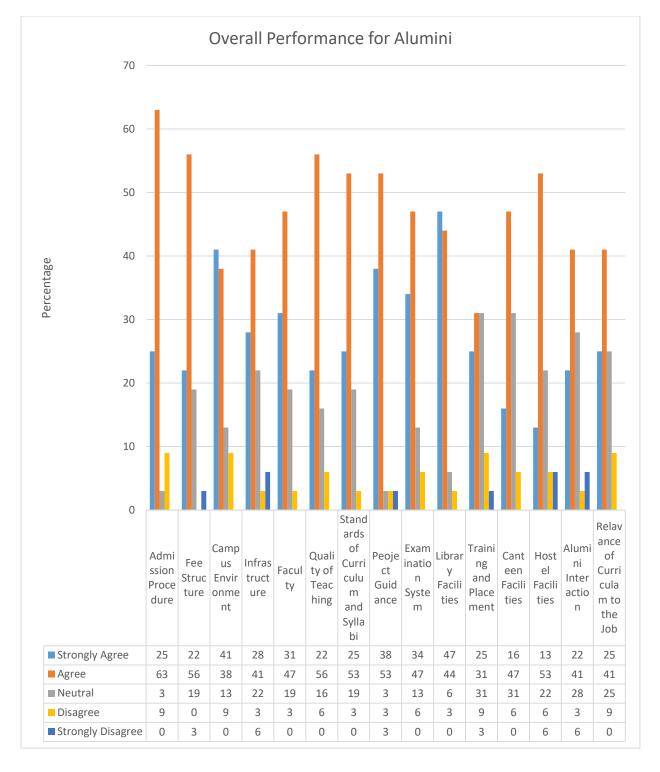


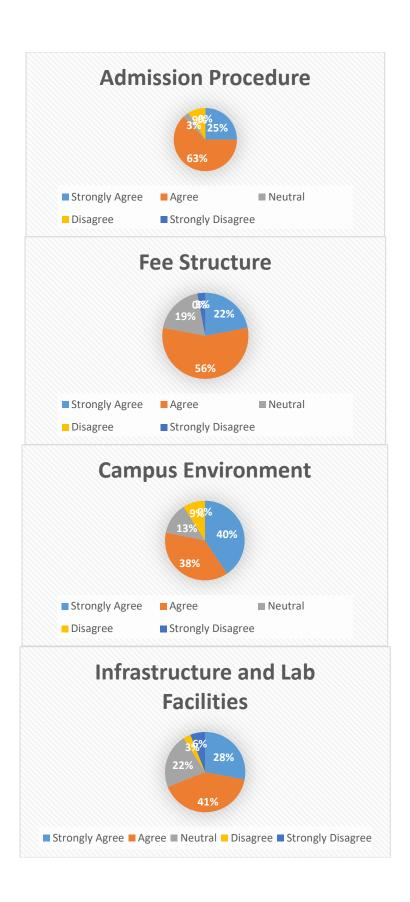




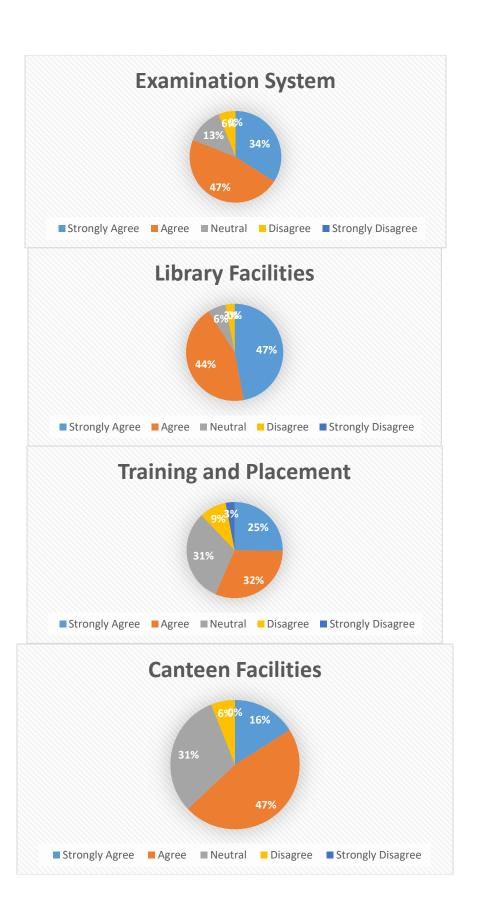


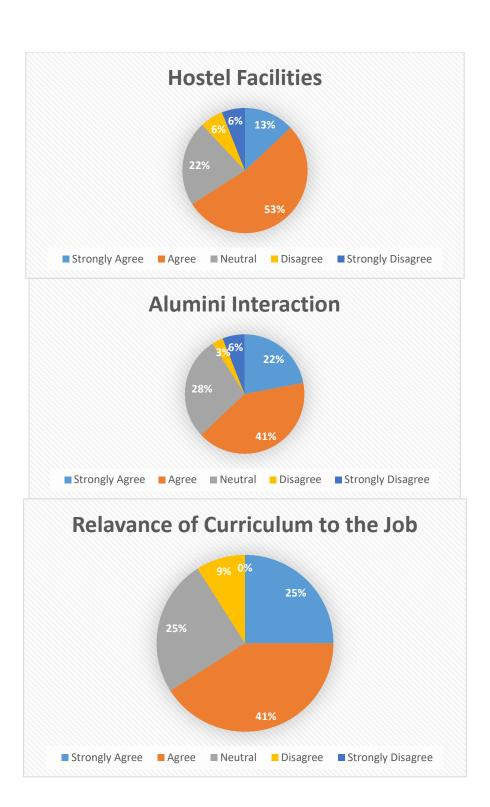
## 1.4.1 Alumni Feedback form – Zoology Year wise (2019-2020)











# 5. Stakeholders' Feedback Analysis Report 2019-2020

## Students' Feedback Analysis Report

- The maximum numbers of students are expecting Hostel facilities
- Some Department students are expecting to improve laboratory facilities
- Students suggested to improve Health care facilities
- Students are expecting Extracurricular Activities provided by both Campus Facilities and Extension Activities
- Some Department students are expecting to improve Department Library facilities

## **Teachers' Feedback Analysis Report**

- More Autonomy is required for the members of faculty in the Departments.
- The University shall provide basics Infrastructure facility to commence research for the newly joined members of faculty in their chosen field of study or expertise
- Advertisement for admissions should be released on all India basis to attract meritorious students from other states across the country
- Need more ICT enabled classrooms and seminar halls
- A Flyover bridge is necessary in front of the University to safely cross the highway and to avoid accidents
- Need more refereed Journals in the Education Department

## **Employers' Feedback Analysis Report**

- Improve Laboratory facilities
- Need to provide Campus Placement
- Curriculum and syllabi need to updated continually as per the needs of the industry.
   Specialized Skills training and industrial exposure are required for all the final year students as part of Training and Placement
- Need for a Centralized Instrumentation facility in the University campus and to implement Post-Doctoral Research Positions as being practiced at Bharathiar and Alagappa Universities
- Need alumni Association activities in our university per every year
- Need special coaching for NET/SET examination

## Alumni' Feedback Analysis Report

- Curriculum is required to be updated often to capture the needs of the society and Industry
- Curriculum and syllabi need to be updated continually as per the needs of the industry. Specialized skills training and industrial exposure are required for all the final year students as part of training and placement
- Need for a centralized instrumentation facility in the university campus and to implement Post-Doctoral research positions as being practiced at Bharathiar and Alagappa Universities
- Need special coaching for NET/SET examination

CBCS COORDINATOR

Dr. C. CHANDRASEKAR, M.CA.Ph.D.
CBCS Coordinator
Professor / Computer Science
Periyar University
Salem - 636 011. TN.

Periyar University,
Salem - 636 011, Tamit Nadu

470

REGISTRAR
REGISTRAR
PERIYAR UNIVERSITY
SALEM-636 011.

# 6. ACTION TAKEN REPORT ONFEEDBACK (2019-20)

## **STUDENTS**

OBSERVATIONS	ACTION TAKEN
The maximum number of students are expecting Hostel facilities	Hostel wardens were instructed to look into the matter and ensure that the Hostel facilities will be improved by December 2020. A new hostel was constructed to provide hostel facilities to all the students.
Some Department students are expecting to improve laboratory facilities.	Concerned head of the departments are instructed to improve the laboratory facilities with approval of university authorities by December 2020. We have centralized High Performance Computing (HPC) Fujitsu RX 2540 M4 Master Node 1 and Compute Node 8 for the usage of students & Scholar
Students suggested to improve Health care facilities.	Physicians and nurses are already appointed for Health care center in the campus. Additional facilities will be included for the benefit of students.
Students are expecting Extracurricular Activities provided by both Campus Facilities and Extension Activities.	All the head of the departments were instructed to conduct minimum of two extension activities per year for the benefit of students.
Some Department students are expecting to improve Department Library facilities.	Every year separate budget is allotted for purchasing the textbooks and reference books.

## **TEACHERS**

OBSERVATIONS	ACTION TAKEN
More Autonomy is required for the members of faculty in the Departments.	Adequate decentralization of power has been provided as part of academic freedom to all the members of faculty. In addition to that there is a faculty grievance cell which is functioning in the University to address this issue, if any.
The University shall provide basics Infrastructure facility to commence research for the newly joined members of faculty in their chosen field of study or expertise	The basic infrastructure such as computers, necessary research equipment and Internet connectivity are provided for even for the newly joined members of faculty. The University receives grant-in- aid and funds from various funding agencies such as UGC SAP, DST FIST, etc., for the purchase of equipment and the same are distributed to the members of faculty to establish their specialized research laboratory in their

CBCS COORDINATOR

Dr. C. CHANDRASEKAR, M.C.A.,Ph.D.
CBCS Coordinator
Professor / Computer Science
Periyar University
Salem - 636 011. TN.

Prof. Po R. Shirth AGHAL APATHY
Director
Interna, Quality Assurance Cell (IQAC),
Periyar University,
Salem - 636 011, Tamil Nadu

REGISTRAR 1 2020
REGISTRAR
PERIYAR UNIVERSITY
SALEM-636 011.

Advertisement for admissions should be released on all India basis to attract meritorious students from other states across the country.	Advertisement for admissions and admission brochures are published through the university website every year and the students from all over India can apply through online for any programme.
Need more ICT enabled classrooms and seminar halls.	ICT facilities are made available in most of the classrooms in the Departments. A Separate seminar hall is exclusively earmarked in all the blocks.
A Flyover bridge is necessary in front of the University to safely cross the highway and to avoid accidents.	This point has been well taken by the University authorities and necessary steps are being taken with the State Government Officials to provide a permanent solution.
Need more refereed Journals in the Education Department.	Every year a separate head is included in the budget for purchase of books and journals for all the Departments. The Head of the Department may utilize this fund accordingly.

# **EMPLOYERS**

OBSERVATIONS	ACTION TAKEN
Improve Laboratory facilities.	The university allots sufficient funds to the departments through yearly allocation of budget to improve the Laboratory infrastructure every academic year.
Need to provide Campus Placement.	A separate placement cell has been functioning in the campus to arrange placement for students in University Departments and affiliated colleges though on-campus and off-campus modes.
Curriculum and syllabi need to be updated continually as per the needs of the industry. Specialized Skills training and industrial exposure are required for all the final year students as part of Training and Placement.	Subject experts from industry and alumni are included as external members in the Boards of Studies to update the syllabi according to the industrial needs.
Need for a Centralized Instrumentation facility in the University campus and to implement Post-Doctoral ResearchPositions as being practiced at Bharathiar and Alagappa Universities.	Centralized Instrumentation Maintenance Facility (CIMF) is already available in the campus and is being enhanced to make the facility available to all the interested students. Post-doctoral Research Positions are already available and the University provides Rs. 15,000/-as fellowship for the students as per the norms.
Need alumni Association activities in our university per every year	Alumni association meeting is conducted by several Departments every year.

C. Che 1/09/2020 CBCS COORDINATOR

Dr. C. CHANDRASEKAR, M.C.A.Ph.D. CBCS Coordinator Professor / Computer Science Periyar University Salem - 636 011. TN. Prof. Po AC, Third AGHAL APATHY
Director
Interna, Quality Assurance Cell (IQAC),
Periyar University,
Salem - 636 011, Tamil Nadu

REGISTRAR 1 1 2020
REGISTRAR
PERIYAR UNIVERSITY
SALEM-636 011.

Need special coaching for NET/SET examination.

Special Coaching NET/SET is provided by respective departments every year.

## ALUMNI

OBSERVATION	ACTION TAKEN
Curriculum is required to be updated often to capture the needs of the society and Industry.	All the head of the departments were instructed to update their curriculum based on the need of the society and Industry and to introduce supportive course, value – added and add-on courses to suit their needs.
Curriculum and syllabi need to be updated continually as per the needs of the industry. Specialized skills training and industrial exposure are required for all the final year students as part of training and placement.	Subject experts from Industry and Alumni are included as external Members in the board of studies toupdate the syllabiac cording to the industrial needs.
Need for a centralized instrumentation facility in the university campus and to implement Post-Doctoral research positions as being practiced at Bharathiar and Alagappa Universities.	Centralized Instrumentation Maintenance Facility (CIMF) is already available in the campus and is being enhanced to make the facility available to all the interested students. Post-doctoral Research Positions are already available and the university provides Rs.15,000/-as fellowship for the students as per the norms.
Need special coaching for NET/SET examination.	Special coaching NET/SET is provided by respective departments every year.

CBCS COORDINATOR

Dr. C. CHANDRASEKAR, M.C.A.,Ph.D. CBCS Coordinator Professor / Computer Science Periyar University Salem - 636 011. TN. Prof. PORC PHALAPATHY

interna: Quality Assurance Cell (IQAC), Periyar University, Salem - 636 011, Tamil Nadu REGISTRAR
PERIYAR UNIVERSITY
SALEM-636 011.